

Unconfirmed copy of Minutes from Special

Council Meeting held on
24 September 2024 subject
to confirmation at the Ordinary Council

Meeting to be held
22 October 2024

# **MINUTES**

# **Special Council Meeting**

Held in Council Chambers Corner King & Barrack Street's, Merredin Tuesday, 24 September 2024 Commencing 5:15pm



	Common Acronyms Used in this Document
СВР	Corporate Business Plan
CEACA	Central East Accommodation & Care Alliance Inc
CEO	Chief Executive Officer
CSP	Community Strategic Plan
CWVC	Central Wheatbelt Visitors Centre
EMS&C	Executive Manager Strategy & Community
EMCS	Executive Manager Corporate Services
EMDS	Executive Manager Development Services
EMES	Executive Manager Engineering Services
EO	Executive Officer
GECZ	Great Eastern Country Zone
GO	Governance Officer
LGIS	Local Government Insurance Services
LPS	Local Planning Scheme
МСО	Media and Communications Officer
MoU	Memorandum of Understanding
MP	Manager of Projects
MRCLC	Merredin Regional Community and Leisure Centre
SRP	Strategic Resource Plan



# Shire of Merredin Special Council Meeting

1.	Official Opening	4
2.	Record of Attendance / Apologies and Leave of Absence	
3.	Public Question Time	
4.	Disclosure of Interest	
5.	Applications of Leave of Absence	4
6.	Petitions and Presentations	4
7.	Announcements by the Person Presiding without Discussion	5
8.	Matters for Which the Meeting may be Closed to the Public	5
9.	Urgent Business Approved by the Person Presiding or by Decision	6
9.1	Application for extension of time to submit Annual Financial Report	6
10.	Officers' Report – Corporate Services	7
10.	1 Statement of Financial Activity – July 2024	7
11.	Motions of which Previous Notice has been given	12
12.	Questions by Members of which Due Notice has been given	12
13.	Matters Behind Closed Doors	12
14.	Closure	12

# Shire of Merredin Special Council Meeting 5:15pm Tuesday, 24 September 2024



# 1. Official Opening

The President acknowledged the Traditional Owners of the land on which we meet today, and paid her respects to Elders past, present and emerging. The President then welcomed those in attendance and declared the meeting open at 5:16pm.

# 2. Record of Attendance / Apologies and Leave of Absence

#### **Councillors:**

Cr D Crook President

Cr B Anderson Cr H Billing

Cr M McKenzie Cr M Simmonds

Staff:

C Watts
CEO
L Boehme
EMCS
A Tawfik
C Brindley-Mullen
P Zenni
M Wyatt
EO

Members of the Public:
Nil

Apologies: Cr L O'Neill, Cr R Manning – Deputy

President, Cr P Van Der Merwe

Approved Leave of Absence: Nil

## 3. Public Question Time

Nil

## 4. Disclosure of Interest

Nil

# 5. Applications of Leave of Absence

Nil

## 6. Petitions and Presentations

Nil

7. Announcements by the Person Presiding without Discussion

Nil

8. Matters for Which the Meeting may be Closed to the Public

Nil

## 9. Urgent Business Approved by the Person Presiding or by Decision

## 9.1 Application for Extension of Time to Submit Annual Financial Report

All local governments are required to prepare their financial statements in accordance with the *Local Government Act 1995*, the *Local Government (Financial Management) Regulations 1996*, Australian Accounting Standards (AASB) and the Australian Accounting Standards Board Interpretations (AASBI).

Section 6.4(3) of the *Local Government Act 1995* requires a local government to complete its Annual Financial Report and submit the report to its auditors by 30 September in each financial year, or **such extended time as the Minister allows**.

Due to a number of staff absences, including a period of Maternity Leave, it is looking unlikely that we will be able to meet the 30 September deadline. Rather than hoping for the best and potentially falling short, the Administration have decided that the best course of action is to apply for a two-week extension until Monday 14 October 2024. This will allow the team to finalise the document and present something that is of a high quality, rather than rushing a version that potentially could be assessed as not audit ready. It is still hoped that we will have the document ready for submission around the 30 September deadline.

We have approached our Audit firm who have confirmed that as long as the completed document is provided to them prior to 18 October 2024, there will be no changes to our existing timelines and there will be no finding related to the extension. Our Audit visit will go ahead as scheduled in the week commencing 7 October 2024.

The Administration is seeking acknowledgement from Council regarding the application for extension as this is a pre-requisite of the extension application.

	Voting Requireme	nts
Simpl	le Majority	Absolute Majority
	Resolution	
Moved:	Cr McKenzie	Seconded: Cr Billing
That Council SUPPORT an application being made to the two-week extension to the Annual Report submission of new deadline for the Shire of Merredin 2023/24 Annu submission of 14 October 2024.		to the Annual Report submission deadline, seeking a Shire of Merredin 2023/24 Annual Financial Report

CARRIED 5/0

For: Cr Crook, Cr Anderson, Cr Billing, Cr McKenzie, Cr Simmonds

Against: Nil

# **10.** Officers' Report – Corporate Services

# 10.1 Statement of Financial Activity – July 2024

# **Corporate Services**



Responsible Officer:	Leah Boehme, EMCS
Author:	As above
Legislation:	Local Government Act 1995 Local Government (Financial Management) Regulations 1996
File Reference:	Nil
Disclosure of Interest:	Nil
Attachments:	Attachment 10.1A – Statement of Financial Activity Attachment 10.1B – Detailed Statements Attachment 10.1C – Capital Works Progress Attachment 10.1D – Investment Report

# Purpose of Report

Executive Decision



Legislative Requirement

For Council to receive the Statements of Financial Activity and Investment Report for the month of July 2024, and be advised of associated financial matters, including consideration of proposed budget amendments.

#### **Background**

The Statement of Financial Activity, Detailed Statements, Capital Works Progress and Investment Report are attached for Council's information.

Comment

## **Statement of Financial Activity**

Regulation 34 of the *Local Government (Financial Management) Regulations 1996* requires the Shire of Merredin (the Shire) to prepare a monthly statement of financial activity for consideration by Council within 2 months after the end of the month of the report. These reports are included at Attachments 10.1A to D inclusive.

## **Budget Amendments**

The following	hudget am	endments:	are recom	mended:
THE TOHOWING	Duuget an	iciiaiiiciits (	ai C i CC0111	menaca.

GL/Job	Description	Current Budget	Variation Amount	Revised Budget	Reason
R2R140	Coronation St (R2R)	\$0	\$16,500	\$16,500	Works from the 2023/24
3120111	ROADC - Roads to Recovery Grant	\$993,000	\$16,500	\$1,009,500	not completed until July 2024

The above-mentioned amendments are recommended due to works that were expected to be completed in June 2024 being delayed due to weather. Although a purchase order was issued in the 2023/24 financial year for the works, the delay was not accounted for during the budget development process and so funds were not placed into the Coronation Street (R2R) account. Works have now been completed and the invoice received.

Advice from Roads to Recovery is that these works are still eligible for funding from the 2023/24 allocation, due to Local Governments having six months post funding end to finalise works.

Our Audit firm have confirmed that though the works can be acquitted as part of the 2023/24 Roads to Recovery audit, funds need to be allocated in the Shire's 2024/25 budget to match the expenditure that has been incurred.

#### **Annual Budget Capital Expenditure Category Amendment**

It has been noted that \$43,000 of capital expenditure was categorised incorrectly at the time of budget adoption. This has now been corrected and all future reporting will take this amendment into account.

Category	Statutory Budget	Corrected figures as per		
	Figures	monthly financials		
Payments for purchase of	\$1,714,200	\$1,671,200		
property, plant and equipment				
Payments for construction of	\$9,452,750	\$9,495,750		
infrastructure				
Total PPE and Infrastructure	\$11,166,950	\$11,166,950		

This amendment has no impact on the overall budget.

Nil

# Statutory Implications

As outlined in the *Local Government Act 1995* and the *Local Government (Financial Management) Regulations 1996*.

# **Strategic Implications**

## Ø Strategic Community Plan

Theme: 4. Communication and Leadership

Service Area 4.2.2 The Shire is progressive while exercising responsible Objective: stewardship of its built, natural and financial resources

Priorities and

Strategies for Change: Nil

## Ø Corporate Business Plan

Theme: 4. Communication and Leadership

Priorities: Nil

Objectives: 4.2 Decision Making

# **Sustainability Implications**

## Ø Strategic Resource Plan

Compliance with the *Local Government (Administration) Regulations 1996* and to also give Council some direction regarding its management of finance over an extended period of time.

#### **Risk Implications**

The Statement of Financial Activity is presented monthly and provides a retrospective picture of the activities at the Shire. Contained within the report is information pertaining to the financial cost and delivery of strategic initiatives and key projects.

To mitigate the risk of budget over-runs or non-delivery of projects, the Chief Executive Officer (CEO) has implemented internal control measures such as regular Council and management reporting and a quarterly process to monitor financial performance against budget estimates.

Materiality reporting thresholds have been established at 10% or \$10,000 whichever is greater, for operating and capital, to alert management prior to there being irreversible impacts.

It should also be noted that there is an inherent level of risk of misrepresentation of the financials through either human error or potential fraud.

The establishment of control measures through a series of efficient systems, policies and procedures, which fall under the responsibility of the CEO as laid out in the *Local Government (Financial Management Regulations)* 1996 regulation 5, seek to mitigate the possibility of this occurring.

These controls are set in place to provide daily, weekly, and monthly checks to ensure that the integrity of the data provided is reasonably assured.

There is a compliance risk associated with this item as the Shire would be contravening the Local Government Act 1995 and Local Government (Financial Management) Regulations 1996 if this Item was not presented to Council. The risk rating is considered to be low (4), which is

determined by a likelihood of unlikely (2) and a consequence of minor (2). This risk will be eliminated by the adoption of the Officer's Recommendation.

# **Financial Implications**

The adoption on the Statements of Financial Activity is retrospective. Accordingly, the financial implications associated with adopting this are nil.

In regard to the proposed budget amendments, the addition of expenditure to the operational account has been offset with an increase to the expected Roads to Recovery income and therefore does not have any overall impact on the budget.

	Voting Requirements		
Simple	Majority	Abso	lute Majority
	Resolution		
Moved:	Cr McKenzie	Seconded:	Cr Anderson

#### **That Council:**

- 1. RECEIVE the Draft Statements of Financial Activity and Investment Report for the period ending 31 July 2024 in accordance with Regulation 34 of the Local Government (Financial Management) Regulations 1996; and
- 2. APPROVES amendments to the Shire of Merredin 2024/25 Annual Budget as per the following table, pursuant to section 6.8(1(b)) of the Local Government Act 1995:

83465

GL/Job	Description	Current Budget	Variation Amount		
R2R140	Coronation St (R2R)	\$0	\$16,500	\$16,500	Works from the 2023/24
3120111	ROADC - Roads to Recovery Grant	\$993,000	\$16,500	\$1,009,500	program were not completed until July 2024

CARRIED 5/0

For: Cr Crook, Cr Anderson, Cr Billing, Cr McKenzie, Cr Simmonds

Against: Nil

# **SHIRE OF MERREDIN**

# **MONTHLY FINANCIAL REPORT**

(Containing the required statement of financial activity and statement of financial position)

For the period ended 31 July 2024

# LOCAL GOVERNMENT ACT 1995 LOCAL GOVERNMENT (FINANCIAL MANAGEMENT) REGULATIONS 1996

# **TABLE OF CONTENTS**

Statement	of Financial Activity	2
Statement of	of Financial Position	3
Note 1	Basis of Preparation	4
Note 2	Net Current Assets Information	5
Note 3	Explanation of Material Variances	6

#### SHIRE OF MERREDIN STATEMENT OF FINANCIAL ACTIVITY FOR THE PERIOD ENDED 31 JULY 2024

PREATING ACTIVITIES		Note	Budget Estimates (a)	Budget Estimates (b)	YTD Actual (c)	Variance* \$ (c) - (b)	Variance* % Variance* ((c) - (b))/(b)
Revenue from operatings activities   1.00	OPERATING ACTIVITIES		\$	\$	\$	\$	%
Second rates							
Process of contributions			5.561.753	0	(4)	(4)	0.00%
Fees and charges   1,0,0,0							
Profess revenue   1988,000   26,54   35,76   33,26   30,000   20	Fees and charges						
Profit on asset disponais   165,000   13,750   10,000	Interest revenue		336,000	26,584	35,916		
Reporting cots	Other revenue		269,600	22,470	65,343	42,873	190.80%
Employee costs	Profit on asset disposals				0	(13,750)	(100.00%)
Employee coals			8,006,853	209,034	207,018	(2,016)	(0.96%)
Materials and contracts							
Mills charges   (494,527) (41,205) (41,205) (42,87) (40,87)	· ·						
Depreciation							
Finance coats							
Common   C			,	,	-		
Common					(35,442)		
Loss on asset disposals   (8,700)   0   0   0   0   0   0   0   0   0					(17 529)		
Non cash amounts excluded from operating activities   2 (c) 5,122,550   249,067   0 (429,087)   (100,00%)   (100					(17,323)		
Non cash amounts excluded from operating activities   2(c) 5.122.550 429.067   0 (429.067) (100.00%) (2,305.980) (664.196) (439,691) 224,505 33.80%	Excellent disposals			-	(646.709)	Ū	
NNESTRIO ACTIVITIES   1870			( -,,,	( ) , - ,	(,,	,	
Inflows from investing activities   Inflows from investing activ	Non cash amounts excluded from operating activities	2(c)	5,122,550	429,067	0	(429,067)	(100.00%)
Inflows from investing activities   Rod4,700   A47,509   398,528   A48,981   10,95%   Proceeds from capital grants, subsidies and contributions   Rod4,700   A47,509   398,528   A48,981   0,00%   Rod6,838   R	Amount attributable to operating activities		(2,305,980)	(664,196)	(439,691)	224,505	33.80%
Inflows from investing activities   Rod4,700   A47,509   398,528   A48,981   10,95%   Proceeds from capital grants, subsidies and contributions   Rod4,700   A47,509   398,528   A48,981   0,00%   Rod6,838   R							
Proceeds from capital grants, subsidies and contributions   R,044,700   447,509   398,528   (48,981)   (10,95%)   Proceeds from disposal of assets   R,046,700   R,000   R,0							
Proceeds from disposal of assets proceeds from disposal of assets at amortised cost - self supporting loans			0.044.700	447.500	200 500	(40.004)	(40.050()
Proceeds from financial assets at amortised cost - self supporting loans   38,700   0   0   0   0   0   0   0   0   0							
Outflows from investing activities         8,568,350         447,509         398,528         (48,981)         (10,95%)           Payments for property, plant and equipment         (1,671,200)         (139,266)         0         139,266         100,00%           Payments for construction of infrastructure         (9,495,750)         (915,131)         (3,624)         911,507         99,60%           Amount attributable to investing activities         (2,598,600)         (606,888)         394,904         1,001,792         165,07%           FINANCING ACTIVITIES         Inflows from financing activities         550,950         0         0         0         0.00%           Transfer from reserves         550,950         0         0         0         0.00%           Outflows from financing activities         (225,000)         (91,872)         (91,872)         0         0.00%           Transfer to reserves         (280,020)         0         (21,817)         (23,75%)         0         0         0         0.00%           Amount attributable to financing activities         45,930         (91,872)         (113,689)         (21,817)         (23,75%)         0         0         0         0         0.00%         0         0         0.00%         0         0         0 <td></td> <td></td> <td></td> <td></td> <td></td> <td>-</td> <td></td>						-	
Outflows from investing activities           Payments for property, plant and equipment         (1,671,200)         (139,266)         0         139,266         100,00%           Payments for construction of infrastructure         (9,495,750)         (915,131)         (3,624)         911,507         99,66%           Amount attributable to investing activities         (2,598,600)         (606,888)         394,904         1,001,792         165.07%           FINANCING ACTIVITIES Inflows from financing activities         550,950         0         0         0         0.00%           Cutflows from financing activities         550,950         0         0         0         0.00%           Cutflows from financing activities         (225,000)         (91,872)         (91,872)         0         0.00%           Transfer from reserves         (225,000)         (91,872)         (91,872)         0         0.00%           Transfer to reserves         (280,020)         0         (21,817)         0.00%         0 <td< td=""><td>Floceeds from financial assets at amortised cost - sen supporting foams</td><td></td><td></td><td>-</td><td></td><td></td><td></td></td<>	Floceeds from financial assets at amortised cost - sen supporting foams			-			
Payments for property, plant and equipment   (1,671,200   (139,266)   0   139,266   100,00%   (9,495,750   (915,131   (3,624   911,507   99,60%   (11,166,950   (1,054,397   (3,624   911,507   99,60%   (11,166,950   (1,054,397   (3,624   911,507   99,66%   (11,166,950   (1,054,397   (3,624   911,507   99,66%   (11,166,950   (1,054,397   (3,624   911,507   99,66%   (11,166,950   (1,054,397   (3,624   911,507   99,66%   (11,166,950   (1,054,397   (3,624   91,001,792   165,07%   (1,001,792   165,07%	Outflows from investing activities		0,000,000	447,000	000,020	(40,001)	(10.5070)
Payments for construction of infrastructure			(1.671.200)	(139,266)	0	139,266	100.00%
Amount attributable to investing activities  (2,598,600) (606,888) 394,904 1,050,773 99.66%  (2,598,600) (606,888) 394,904 1,001,792 165.07%  FINANCING ACTIVITIES  Inflows from financing activities  Transfer from reserves  550,950 0 0 0 0 0.00%  Outflows from financing activities  Repayment of borrowings Transfer to reserves  (225,000) (91,872) (91,872) 0.00%  Transfer to reserves  (225,000) (91,872) (113,689) (21,817) (23,75%)  Amount attributable to financing activities  MOVEMENT IN SURPLUS OR DEFICIT  Surplus or deficit at the start of the financial year  Amount attributable to operating activities  (230,5980) (604,196) (439,691) 224,505 33,80%  Amount attributable to investing activities  (2305,980) (606,888) 394,904 1,001,792 165.07%  Amount attributable to investing activities  (2,598,600) (606,888) 394,904 1,001,792 165.07%  Amount attributable to financing activities  (2,598,600) (606,888) 394,904 1,001,792 165.07%  Amount attributable to financing activities							
FINANCING ACTIVITIES   Inflows from financing activities	•					1,050,773	99.66%
FINANCING ACTIVITIES   Inflows from financing activities							
Inflows from financing activities   550,950   0   0   0   0   0.00%	Amount attributable to investing activities		(2,598,600)	(606,888)	394,904	1,001,792	165.07%
Inflows from financing activities   550,950   0   0   0   0   0.00%	FINANCING ACTIVITIES						
Transfer from reserves   550,950   0   0   0   0   0   0   0   0   0							
Outflows from financing activities         550,950         0         0         0.00%           Repayment of borrowings         (225,000)         (91,872)         (91,872)         0         0.00%           Transfer to reserves         (280,020)         0         (21,817)         (23.75%)           Amount attributable to financing activities         45,930         (91,872)         (113,689)         (21,817)         (23.75%)           MOVEMENT IN SURPLUS OR DEFICIT Surplus or deficit at the start of the financial year Amount attributable to operating activities         2(a)         4,870,115         4,870,115         3,994,761         (875,354)         (17.97%)         (2,305,980)         (664,196)         (439,691)         224,505         33.80%         1         (2,305,980)         (664,196)         (439,691)         224,505         33.80%         1         (0,007,792         165.07%         4         45,930         (91,872)         (113,689)         (21,817)         (23.75%)         (23.75%)         (23.05,980)         (664,196)         (439,691)         224,505         33.80%         1         (23.05,980)         (664,196)         (439,691)         224,505         33.80%         1         (23.05,980)         (664,196)         (439,691)         224,505         33.80%         1         (23.05,980)         (664,196			550,950	0	0	0	0.00%
Outflows from financing activities           Repayment of borrowings         (225,000) (91,872) (91,872) 0 0.00%           Transfer to reserves         (280,020) 0 (21,817) (21,817) 0.00%           (505,020) (91,872) (113,689) (21,817) (23.75%)           Amount attributable to financing activities         45,930 (91,872) (113,689) (21,817) (23.75%)           MOVEMENT IN SURPLUS OR DEFICIT         Surplus or deficit at the start of the financial year         2(a) 4,870,115 (4,870							
Transfer to reserves         (280,020)         0         (21,817)         (21,817)         0.00%           Amount attributable to financing activities         45,930         (91,872)         (113,689)         (21,817)         (23.75%)           MOVEMENT IN SURPLUS OR DEFICIT         Surplus or deficit at the start of the financial year         2(a)         4,870,115         4,870,115         3,994,761         (875,354)         (17.97%)         Amount attributable to operating activities         (2,305,980)         (664,196)         (439,691)         224,505         33.80%         Amount attributable to investing activities         (2,598,600)         (606,888)         394,904         1,001,792         165.07%         Amount attributable to financing activities         45,930         (91,872)         (113,689)         (21,817)         (23.75%)	Outflows from financing activities						
Amount attributable to financing activities  45,930 (91,872) (113,689) (21,817) (23.75%)  MOVEMENT IN SURPLUS OR DEFICIT Surplus or deficit at the start of the financial year Amount attributable to operating activities  2(a) 4,870,115 4,870,115 3,994,761 (875,354) (17.97%) Amount attributable to investing activities (2,305,980) (664,196) (439,691) 224,505 33.80% Amount attributable to financing activities (2,598,600) (606,888) 394,904 1,001,792 165,07% Amount attributable to financing activities (2,598,600) (91,872) (113,689) (21,817) (23.75%)			(225,000)	(91,872)	(91,872)	0	0.00%
Amount attributable to financing activities  ### Amount attributable to financing activities  ### Amount attributable to financing activities  ### Amount attributable to operating activities  ### Amount attributable to investing activities  ### Amount attributable to financing acti	Transfer to reserves			Ū			
MOVEMENT IN SURPLUS OR DEFICIT         2(a)         4,870,115         4,870,115         3,994,761         (875,354)         (17.97%)           Surplus or deficit at the start of the financial year         2(a)         4,870,115         4,870,115         3,994,761         (875,354)         (17.97%)         33.80%           Amount attributable to operating activities         (2,598,600)         (606,888)         394,904         1,001,792         165.07%           Amount attributable to financing activities         45,930         (91,872)         (113,689)         (21,817)         (23.75%)			(505,020)	(91,872)	(113,689)	(21,817)	(23.75%)
MOVEMENT IN SURPLUS OR DEFICIT         2(a)         4,870,115         4,870,115         3,994,761         (875,354)         (17.97%)           Surplus or deficit at the start of the financial year         2(a)         4,870,115         4,870,115         3,994,761         (875,354)         (17.97%)         33.80%           Amount attributable to operating activities         (2,598,600)         (606,888)         394,904         1,001,792         165.07%           Amount attributable to financing activities         45,930         (91,872)         (113,689)         (21,817)         (23.75%)				(2.1.25		(2.1.2	(00 ==0()
Surplus or deficit at the start of the financial year     2(a)     4,870,115     4,870,115     3,994,761     (875,354)     (17.97%)       Amount attributable to operating activities     (2,305,980)     (664,196)     (439,691)     224,505     33,80%       Amount attributable to investing activities     (2,598,600)     (606,888)     394,904     1,001,792     165,07%       Amount attributable to financing activities     45,930     (91,872)     (113,689)     (21,817)     (23.75%)	Amount attributable to financing activities		45,930	(91,872)	(113,689)	(21,817)	(23.75%)
Surplus or deficit at the start of the financial year     2(a)     4,870,115     4,870,115     3,994,761     (875,354)     (17.97%)       Amount attributable to operating activities     (2,305,980)     (664,196)     (439,691)     224,505     33,80%       Amount attributable to investing activities     (2,598,600)     (606,888)     394,904     1,001,792     165,07%       Amount attributable to financing activities     45,930     (91,872)     (113,689)     (21,817)     (23.75%)	MOVEMENT IN STIPPLITS OF DEFICIT						
Amount attributable to operating activities       (2,305,980)       (664,196)       (439,691)       224,505       33.80%         Amount attributable to investing activities       (2,598,600)       (606,888)       394,904       1,001,792       165.07%         Amount attributable to financing activities       45,930       (91,872)       (113,689)       (21,817)       (23.75%)		2(a)	4 870 115	4 870 115	3 994 761	(875 354)	(17 97%)
Amount attributable to investing activities       (2,598,600)       (606,888)       394,904       1,001,792       165.07%       Amount attributable to financing activities       45,930       (91,872)       (113,689)       (21,817)       (23.75%)       1		2(4)					
Amount attributable to financing activities 45,930 (91,872) (113,689) (21,817) (23.75%)							

YTD

Adopted

#### KEY INFORMATION

- RET INFURMATION

  Indicates a variance between Year to Date (YTD) Budget and YTD Actual data outside the adopted materiality threshold.

  Indicates a variance with a positive impact on the financial position.

  Indicates a variance with a negative impact on the financial position.

  Refer to Note 3 for an explanation of the reasons for the variance.

This statement is to be read in conjunction with the accompanying notes.

# SHIRE OF MERREDIN STATEMENT OF FINANCIAL POSITION FOR THE PERIOD ENDED 31 JULY 2024

	Actual 30 June 2024	Actual as at 31 July 2024
	\$	\$
CURRENT ASSETS		
Cash and cash equivalents	14,087,178	10,977,078
Trade and other receivables	1,148,753	1,384,683
Other financial assets	38,676	38,676
Inventories	19,816	27,212
Other assets	40,831	5,625
TOTAL CURRENT ASSETS	15,335,254	12,433,274
NON-CURRENT ASSETS		
Trade and other receivables	121,222	121,222
Other financial assets	296,735	296,735
Inventories	184,000	184,000
Property, plant and equipment	29,983,286	29,983,286
Infrastructure	212,521,895	212,525,520
TOTAL NON-CURRENT ASSETS	243,107,138	243,110,763
TOTAL ASSETS	258,442,392	255,544,037
CURRENT LIABILITIES		707 440
Trade and other payables	3,552,768	787,448
Other liabilities	484,796	484,796
Borrowings	224,230	132,358
Employee related provisions  TOTAL CURRENT LIABILITIES	571,585	571,585
TOTAL CURRENT LIABILITIES	4,833,379	1,976,187
NON-CURRENT LIABILITIES		
Borrowings	1,645,758	1,645,758
Employee related provisions	52,979	52,979
TOTAL NON-CURRENT LIABILITIES	1,698,737	1,698,737
TOTAL LIABILITIES	6,532,116	3,674,924
NET ASSETS	251,910,276	251,869,113
EQUITY		
Retained surplus	59,776,399	59,713,418
Reserve accounts	7,078,559	7,100,377
Revaluation surplus	185,055,318	185,055,318
TOTAL EQUITY	251,910,276	251,869,113

This statement is to be read in conjunction with the accompanying notes.

# SHIRE OF MERREDIN NOTES TO THE STATEMENT OF FINANCIAL ACTIVITY FOR THE PERIOD ENDED 31 JULY 2024

#### 1 BASIS OF PREPARATION AND MATERIAL ACCOUNTING POLICIES

#### **BASIS OF PREPARATION**

This prescribed financial report has been prepared in accordance with the *Local Government Act 1995* and accompanying regulations.

#### Local Government Act 1995 requirements

Section 6.4(2) of the Local Government Act 1995 read with the Local Government (Financial Management) Regulations 1996, prescribe that the financial report be prepared in accordance with the Local Government Act 1995 and, to the extent that they are not inconsistent with the Act, the Australian Accounting Standards. The Australian Accounting Standards (as they apply to local governments and not-for-profit entities) and Interpretations of the Australian Accounting Standards Board were applied where no inconsistencies exist.

The Local Government (Financial Management) Regulations 1996 specify that vested land is a right-of-use asset to be measured at cost, and is considered a zero cost concessionary lease. All right-of-use assets under zero cost concessionary leases are measured at zero cost rather than at fair value, except for vested improvements on concessionary land leases such as roads, buildings or other infrastructure which continue to be reported at fair value, as opposed to the vested land which is measured at zero cost. The measurement of vested improvements at fair value is a departure from AASB 16 which would have required the Shire to measure any vested improvements at zero cost.

Local Government (Financial Management) Regulations 1996, regulation 34 prescribes contents of the financial report. Supplementary information does not form part of the financial report.

Accounting policies which have been adopted in the preparation of this financial report have been consistently applied unless stated otherwise. Except for cash flow and rate setting information, the financial report has been prepared on the accrual basis and is based on historical costs, modified, where applicable, by the measurement at fair value of selected non-current assets, financial assets and liabilities.

#### PREPARATION TIMING AND REVIEW

Date prepared: All known transactions up to 00 January 1900

#### THE LOCAL GOVERNMENT REPORTING ENTITY

All funds through which the Shire controls resources to carry on its functions have been included in the financial statements forming part of this financial report.

All monies held in the Trust Fund are excluded from the financial statements.

#### **MATERIAL ACCOUNTING POLICES**

Material accounting policies utilised in the preparation of these statements are as described within the 2024-25 Annual Budget. Please refer to the adopted budget document for details of these policies.

#### Critical accounting estimates and judgements

The preparation of a financial report in conformity with Australian Accounting Standards requires management to make judgements, estimates and assumptions that effect the application of policies and reported amounts of assets and liabilities, income and expenses.

The estimates and associated assumptions are based on historical experience and various other factors believed to be reasonable under the circumstances; the results of which form the basis of making the judgements about carrying values of assets and liabilities that are not readily apparent from other sources. Actual results may differ from these estimates.

As with all estimates, the use of different assumptions could lead to material changes in the amounts reported in the financial report.

The following are estimates and assumptions that have a significant risk of causing a material adjustment to the carrying amounts of assets and liabilities within the next financial year and further information on their nature and impact can be found in the relevant note:

- Fair value measurement of assets carried at reportable value including:
- Property, plant and equipment
- Infrastructure
- Impairment losses of non-financial assets
- Expected credit losses on financial assets
- Measurement of employee benefits

## SHIRE OF MERREDIN NOTES TO THE STATEMENT OF FINANCIAL ACTIVITY FOR THE PERIOD ENDED 31 JULY 2024

#### **2 NET CURRENT ASSETS INFORMATION**

		Budget	Actual	Actual
(a) Net current assets used in the Statement of Financial Activity		Opening	as at	as at
	Note	1 July 2024	30 June 2024	31 July 2024
Current assets	_	\$	\$	\$
Cash and cash equivalents		14,087,175	14,087,178	10,977,078
Trade and other receivables		1,142,769	1,148,753	1,384,683
Other financial assets			38,676	38,676
Inventories		(12,591)	19,816	27,212
Other assets	_	328,085	40,831	5,625
		15,545,438	15,335,254	12,433,274
Less: current liabilities				
Trade and other payables		(2,522,248)	(3,552,768)	(787,448)
Other liabilities		(484,439)	(484,796)	(484,796)
Lease liabilities - Contract Liabilities		(18,492)	0	0
Borrowings	_	(225,000)	(224,230)	(132,358)
	_	(3,821,764)	(4,833,379)	(1,976,187)
Net current assets		11,723,674	10,501,875	10,457,087
Less: Total adjustments to net current assets	2(b)	(6,853,559)	(6,507,114)	(6,620,802)
Closing funding surplus / (deficit)		4,870,115	3,994,761	3,836,285
(b) Current assets and liabilities excluded from budgeted deficiency				
Adjustments to net current assets				
Less: Reserve accounts		(7,078,559)	(7,078,559)	(7,100,376)
Less: Financial assets at amortised cost - self supporting loans  Add: Current liabilities not expected to be cleared at the end of the year			(38,676)	(38,676)
- Current portion of borrowings		225,000	224,230	132,358
- Current portion of employee benefit provisions held in reserve		-,	385,891	385,892
Total adjustments to net current assets	2(a)	(6,853,559)	(6,507,114)	(6,620,802)
		Adopted	YTD	
		Budget	Budget	YTD
		Estimates	Estimates	Actual
		30 June 2025	31 July 2024	31 July 2024
	_	\$	\$	\$
(c) Non-cash amounts excluded from operating activities				
Adjustments to operating activities				
Less: Profit on asset disposals		(165,000)	(13,750)	0
Add: Loss on asset disposals		8,700	0	0
Add: Depreciation	_	5,278,850	442,817	0
Total non-cash amounts excluded from operating activities		5,122,550	429,067	0

Adopted

## **CURRENT AND NON-CURRENT CLASSIFICATION**

In the determination of whether an asset or liability is current or non-current, consideration is given to the time when each asset or liability is expected to be settled. Unless otherwise stated assets or liabilities are classified as current if expected to be settled within the next 12 months, being the local governments' operational cycle.

# **3 EXPLANATION OF MATERIAL VARIANCES**

The material variance thresholds are adopted annually by Council as an indicator of whether the actual expenditure or revenue varies from the year to date actual materially.

The material variance adopted by Council for the 2024-25 year is \$10,000 and 10.00% whichever is the greater.

Description	Var. \$	Var. %	
	\$	%	
Revenue from operating activities			
Grants, subsidies and contributions	(23,524)	(41.95%)	•
Budget grants not received/recognised in July. Grants recognised in July were less due to timing in receipt of grants.		Timing	
Fees and charges	(16,943)	(18.79%)	•
Fees are under budget due to budget adoption not occuring until August 2024		Timing	
Other revenue	42,873	190.80%	<b>A</b>
Unbudgeted sale of scrap metal from Refuse Site resulted in a favourable variance	e.	Timing	
Profit on asset disposals	(13,750)	(100.00%)	•
Still awaiting sale of plant items.		Timing	
Expenditure from operating activities			
Employee costs	147,292	33.94%	<b>A</b>
Organisational vacancies have contributed to a reduction in employee costs.		Timing	
Utility charges	43,198	104.84%	
Utility costs can vary per billing cycle due to usage.		Timing	
Depreciation	442,817	100.00%	
July depreciation still to be processed.		Timing	
Finance costs	(22,361)	(170.94%)	•
Interest on CBD loan was paid in July		Timing	
Insurance	24,712	100.00%	
First payment of insurance was paid in June 2024. Yet to be recognised in July 20	024.	Timing	
Non cash amounts excluded from operating activities	(429,067)	(100.00%)	•
No asset disposal undertaken yet.		Timing	
Inflows from investing activities			
Proceeds from capital grants, subsidies and contributions	(48,981)	(10.95%)	•
Grants not yet received or receipted.		Timing	
Outflows from investing activities			
Payments for property, plant and equipment	139,266	100.00%	<b>A</b>
Still to make payment for plant.		Timing	
Payments for construction of infrastructure	911,507	99.60%	<b>A</b>
Awaiting contractor invoices to make payment.		Timing	
Surplus or deficit at the start of the financial year	(875,354)	(17.97%)	•

# SHIRE OF MERREDIN

# **SUPPLEMENTARY INFORMATION**

# **TABLE OF CONTENTS**

1	Key Information	2
2	Key Information - Graphical	3
3	Cash and Financial Assets	4
4	Reserve Accounts	5
5	Capital Acquisitions	6
6	Disposal Of Assets	8
7	Receivables	9
8	Other Current Assets	10
9	Payables	11
10	Borrowings	12
11	Other Current Liabilities	13
12	Grants, Subsidies and Contributions	14
13	Capital Grants, Subsidies and Contributions	15
14	Budget Amendments	16

#### BASIS OF PREPARATION - SUPPLEMENTARY INFORMATION

Supplementary information is presented for information purposes. The information does not comply with the disclosure requirements of the Australian Accounting Standards.

#### 1 KEY INFORMATION

## **Funding Surplus or Deficit Components**

#### Funding surplus / (deficit) YTD Budget YTD Adopted Budget Var. \$ Actual (b)-(a) \$4.87 M Opening \$4.87 M \$3.99 M (\$0.88 M) \$0.33 M Closing \$0.01 M \$3.51 M \$3.84 M Refer to Statement of Financial Activity

						l		
Cash and ca	ash equiv	alents		Payables		Receivables		es
	\$10.98 M	% of total		\$0.79 M	% Outstanding		\$0.80 M	% Collected
<b>Unrestricted Cash</b>	\$3.88 M	35.3%	Trade Payables	(\$0.01 M)		Rates Receivable	\$0.59 M	2.2%
Restricted Cash	\$7.10 M	64.7%	0 to 30 Days		0.0%	Trade Receivable	\$0.80 M	% Outstanding
			Over 30 Days		0.0%	Over 30 Days		13.9%
			Over 90 Days		0.0%	Over 90 Days		11.8%
Refer to 3 - Cash and Fina	ancial Assets		Refer to 9 - Payables			Refer to 7 - Receivables		

#### **Key Operating Activities**

Amount attri	butable to	o operating	activities				
Adopted Budget	YTD Budget (a)	YTD Actual (b)	Var. \$ (b)-(a)				
(\$2.31 M)	(\$0.66 M)	(\$0.44 M)	\$0.22 M				
Refer to Statement of Financial Activity							

Rates Revenue		Grants and Contributions			Fees and Charges			
YTD Actual YTD Budget	(\$0.00 M) \$0.00 M	% Variance 0.0%	YTD Actual YTD Budget	<b>40.00</b> III		YTD Actual YTD Budget	% Variance (18.8%)	
			Refer to 12 - Grants and Contributions			Refer to Statement of Fin	ancial Activity	

# **Key Investing Activities**

Amount attri	butable to	investing	gactivities					
Adopted Budget	YTD Budget (a)	YTD Actual (b)	Var. \$ (b)-(a)					
(\$2.60 M)	(\$0.61 M)	\$0.39 M	\$1.00 M					
Refer to Statement of Financial Activity								

Proceeds on sale			Asset Acquisition			Capital Grants			
YTD Actual	\$0.00 M	%	YTD Actual	\$0.00 M	% Spent	YTD Actual	\$0.40 M	% Received	
Adopted Budget	\$0.48 M	(100.0%)	Adopted Budget	\$9.50 M	(100.0%)	Adopted Budget	\$8.04 M	(95.0%)	
Refer to 6 - Disposal of Assets			Refer to 5 - Capital Acquisitions			Refer to 5 - Capital Acquisitions			

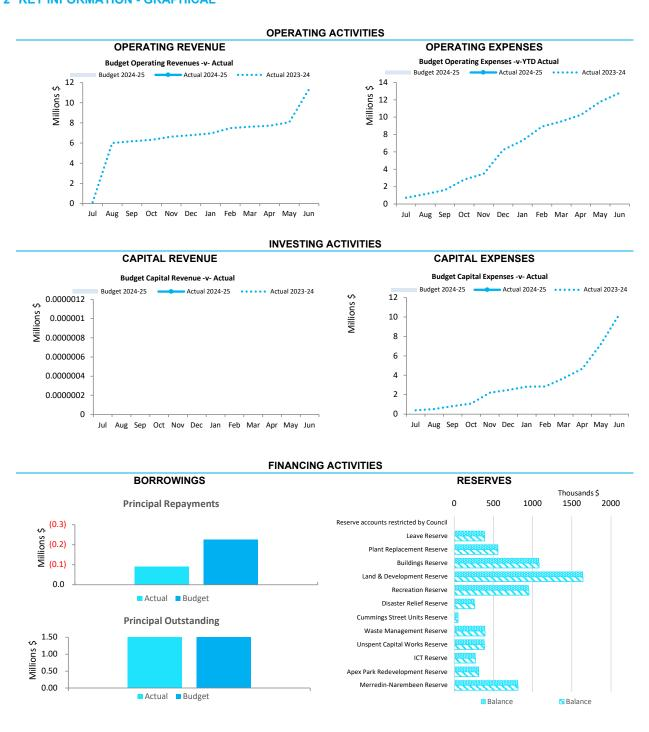
#### **Key Financing Activities**

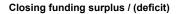
Amount attri	butable to	o financing	gactivities				
Adopted Budget	YTD Budget (a)	YTD Actual (b)	Var. \$ (b)-(a)				
\$0.05 M	(\$0.09 M)	(\$0.11 M)	(\$0.02 M)				
Refer to Statement of Financial Activity							

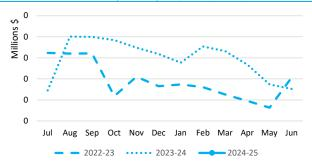
E	Borrowings	Reserves
Principal repayments	(\$0.09 M)	Reserves balance \$7.10 M
Interest expense	(\$0.04 M)	Net Movement \$0.02 M
Principal due	\$1.78 M	
Refer to 10 - Borrowings		Refer to 4 - Cash Reserves

This information is to be read in conjunction with the accompanying Financial Statements and notes.

#### **2 KEY INFORMATION - GRAPHICAL**







This information is to be read in conjunction with the accompanying Financial Statements and Notes.

#### **3 CASH AND FINANCIAL ASSETS AT AMORTISED COST**

			Reserve				Interest	Maturity
Description	Classification	Unrestricted	Accounts	Total	Trust	Institution	Rate	Date
		\$	\$	\$	\$			
Municipal Bank Account		2,406,634		2,406,634				
Petty Cash - Admin		950		950				
Float - MRCLC		3,100		3,100				
Municipal Investment Account		1,466,017		1,466,017				
Reserve Bank Account		0	7,100,377	7,100,377				
Total		3,876,701	7,100,377	10,977,078	0			
Comprising								
Cash and cash equivalents		3,876,701	7,100,377	10,977,078	0			
·		3,876,701	7,100,377	10,977,078	0			

#### KEY INFORMATION

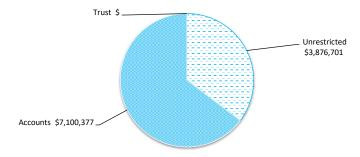
Cash and cash equivalents include cash on hand, cash at bank, deposits available on demand with banks and other short term highly liquid investments with original maturities of three months or less that are readily convertible to known amounts of cash and which are subject to an insignificant risk of changes in value.

Bank overdrafts are reported as short term borrowings in current liabilities in the statement of net current assets.

The local government classifies financial assets at amortised cost if both of the following criteria are met:

- the asset is held within a business model whose objective is to collect the contractual cashflows, and
- the contractual terms give rise to cash flows that are solely payments of principal and interest.

Financial assets at amortised cost held with registered financial institutions are listed in this note other financial assets at amortised cost are provided in Note 8 - Other assets.



# SHIRE OF MERREDIN SUPPLEMENTARY INFORMATION FOR THE PERIOD ENDED 31 JULY 2024

# 4 RESERVE ACCOUNTS

		Bud	dget			А	ctual	
	Opening	Transfers	Transfers	Closing	Opening	Transfers	Transfers	Closing
Reserve account name	Balance	In (+)	Out (-)	Balance	Balance	In (+)	Out (-)	Balance
	\$	\$	\$	\$	\$	\$	\$	\$
Reserve accounts restricted by Council								
Leave Reserve	385,891	10,900		396,791	385,891	1,189	0	387,080
Plant Replacement Reserve	556,813	15,740		572,553	556,813	1,716	0	558,529
Buildings Reserve	1,078,682	30,480	(107,800)	1,001,362	1,078,682	3,325	0	1,082,007
Land & Development Reserve	1,638,173	46,280		1,684,453	1,638,173	5,049	0	1,643,222
Recreation Reserve	948,352	26,800	(250,000)	725,152	948,352	2,923	0	951,275
Disaster Relief Reserve	257,405	7,280		264,685	257,405	793	0	258,198
Cummings Street Units Reserve	48,036	1,360		49,396	48,036	148	0	48,184
Waste Management Reserve	389,985	11,020		401,005	389,985	1,202	0	391,187
Unspent Capital Works Reserve	383,660	10,840		394,500	383,660	1,183	0	384,843
ICT Reserve	268,810	7,600		276,410	268,810	829	0	269,639
Apex Park Redevelopment Reserve	311,600	8,800	(78,700)	241,700	311,600	960	0	312,560
Merredin-Narembeen Reserve	811,152	102,920	(114,450)	799,622	811,152	2,500	0	813,652
	7,078,559	280,020	(550,950)	6,807,629	7,078,559	21,817	0	7,100,376

# SHIRE OF MERREDIN SUPPLEMENTARY INFORMATION FOR THE PERIOD ENDED 31 JULY 2024

#### **5 CAPITAL ACQUISITIONS**

		Adop	oted		
Capital acquisitions		Budget	YTD Budget	YTD Actual	YTD Variance
		\$	\$	\$	\$
					,
Buildings - non-specialised	514	25,000	2,083	0	(2,083)
Buildings - specialised	512	870,200	72,517	0	(72,517)
Furniture and equipment	520	25,000	2,083	0	(2,083)
Plant and equipment	530	751,000	62,583	0	(62,583)
Acquisition of property, plant and equipment		1,671,200	139,266	0	(139,266)
Infrastructure - Roads	540	6,474,800	539,568	(3,779)	(543,347)
Infrastructure - Footpaths	560	116,000	9,667	0	(9,667)
Infrastructure - Drainage	550	_	0	(4,044)	(4,044)
Infrastructure - Parks & Gardens	570	2,673,300	346,592	4,811	(341,781)
Infrastructure - Other	590	231,650	19,304	6,635	(12,669)
Acquisition of infrastructure		9,495,750	915,131	3,624	(911,507)
Total of PPE and Infrastructure.	_	11,166,950	1,054,397	3,624	(1,050,773)
Total capital acquisitions	_	11,166,950	1,054,397	3,624	(1,050,773)
Capital Acquisitions Funded By:					
Capital grants and contributions		8,044,700	447,509	398,528	(48,981)
Other (disposals & C/Fwd)		484,950	0	0	0
Reserve accounts					
Buildings Reserve		(107,800)		0	0
Recreation Reserve		(250,000)		0	0
Apex Park Redevelopment Reserve Merredin-Narembeen Reserve		(78,700)		0	0
Contribution - operations		(114,450) 3,188,250	606,888	0	(606,888)
Capital funding total	_	11,166,950	1,054,397	398,528	(655,869)
		, ,	.,		(555,550)

#### **KEY INFORMATION**

#### Initial recognition

An item of property, plant and equipment or infrastructure that qualifies for recognition as an asset is measured at its cost.

Upon initial recognition, cost is determined as the amount paid (or other consideration given) to acquire the assets, plus costs incidental to the acquisition. The cost of non-current assets constructed by the Shire includes the cost of all materials used in construction, direct labour on the project and an appropriate proportion of variable and fixed overheads. For assets acquired at zero cost or otherwise significantly less than fair value, cost is determined as fair value at the date of acquisition.

Assets for which the fair value as at the date of acquisition is under \$5,000 are not recognised as an asset in accordance with Local Government (Financial Management) Regulation 17A(5). These assets are expensed immediately.

Where multiple individual low value assets are purchased together as part of a larger asset or collectively forming a larger asset exceeding the threshold, the individual assets are recognised as one asset and capitalised.

Individual assets that are land, buildings and infrastructure acquired between scheduled revaluation dates of the asset class in accordance with the Shire's revaluation policy, are recognised at cost and disclosed as being at reportable value.

#### Measurement after recognition

Plant and equipment including furniture and equipment and right-of-use assets (other than vested improvements) are measured using the cost model as required under *Local Government (Financial Management) Regulation 17A(2)*. Assets held under the cost model are carried at cost less accumulated depreciation and any impairment losses being their reportable value.

#### Reportable Value

In accordance with Local Government (Financial Management) Regulation 17A(2), the carrying amount of non-financial assets that are land and buildings classified as property, plant and equipment, investment properties, infrastructure or vested improvements that the local government controls.

Reportable value is for the purpose of *Local Government (Financial Management) Regulation 17A(4)* is the fair value of the asset at its last valuation date minus (to the extent applicable) the accumulated depreciation and any accumulated impairment losses in respect of the non-financial asset subsequent to its last valuation date.

# 5 CAPITAL ACQUISITIONS (CONTINUED) - DETAILED

#### Capital expenditure total Level of completion indicators

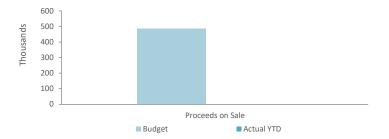


Percentage Year to Date Actual to Annual Budget expenditure where the expenditure over budget highlighted in red.

			Add	opted		
						Variance
		Account Description	Budget	YTD Budget	YTD Actual	(Under)/Over
4090210	BC042	OTH HOUSE - Building (Capital)	25,000	2,083	-	(2,083.00)
4100110	LC041	Merredin Landfill - Tip Shop	9,200	767	-	(767.00)
4100130	LC022	SAN - Plant & Equipment (Capital)	40,000	3,333	-	(3,333.00)
4090210	BC006	Women's Rest Centre Building - Building (Capital)	7,000	583	-	(583.00)
4090210	BC020	Swimming Pool (Capital)	45,000	3,750	-	(3,750.00)
4100310	BC085	REC - Other Rec Facilities Building (Capital)	556,000	46,333	-	(46,333.00)
4110320		REC - Other Rec Facilities Plant & Equipment (Capital)	15,000	1,250	-	(1,250.00)
4110370	PC001	REC - Infrastructure Parks & Gardens (Capital)	0	0	113.04	113.04
4110370	PC001A	REC - Infrastructure Parks & Gardens (Capital)	369,100	61,517	138.18	(61,378.82)
4110370	PC001C	REC - Infrastructure Parks & Gardens (Capital)	201,700	33,617	-	(33,617.00)
4110370	PC001D	REC - Infrastructure Parks & Gardens (Capital)	86,600	14,433	-	(14,433.00)
4110370	PC036	REC - Infrastructure Parks & Gardens (Capital)	10,000	833	1,200.00	367.00
4110370	PC007A	REC - Infrastructure Parks & Gardens (Capital)	248,100	41,350	-	(41,350.00)
4110370	PC007B	REC - Infrastructure Parks & Gardens (Capital)	580,300	96,717	-	(96,717.00)
4110370	PC007C	REC - Infrastructure Parks & Gardens (Capital)	611,000	50,917	3,360.00	(47,557.00)
4110370	PC041	REC - Infrastructure Parks & Gardens (Capital)	566,500	47,208	-	(47,208.00)
4110510	BC004	LIBRARY - Library Building (Capital)	41,000	3,417	-	(3,417.00)
4110610	HC041	HERITAGE - Building (Capital)	22,500	1,875	-	(1,875.00)
4110710	BC002	OTH CUL - Building (Capital)	78,500	6,542	-	(6,542.00)
4120110		ROADC - Building (Capital)	7,000	583	-	(583.00)
4120141	RC239A	Merredin-Narembeen Road (Capital)	223,200	18,600	650.00	(17,950.00)
4120141	RC239C	Merredin-Narembeen Road (Capital)	12,600	1,051	-	(1,051.00)
4120141	RC239D	Merredin-Narembeen Road (Capital) 11.90 - 15.35	335,500	27,957	-	(27,957.00)
4120141	RC239F	Merredin-Narembeen Road (Capital) 16.81 - 18.41	63,500	5,292	-	(5,292.00)
4120141	RC239I	Merredin-Narembeen Road (Capital) 19.54 - 19.80	22,200	1,850	-	(1,850.00)
4120145		ROADC - Roads Outside BUA - Sealed - Roads to Recovery	570,000	47,500	-	(47,500.00)

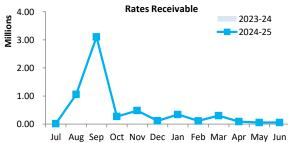
## **6 DISPOSAL OF ASSETS**

ISF 03	TAL OF ASSETS			D l 4			,	(TD 4 - 4 1	
				Budget			1	TD Actual	
Asset		Net Book				<b>Net Book</b>			
Ref.	Asset description	Value	Proceeds	Profit	(Loss)	Value	Proceeds	Profit	(Loss)
		\$	\$	\$	\$	\$	\$	\$	\$
	Buildings								
	Sale of Lot 502 Gabo	235,000	325,000	90,000	0			0	0
	Plant and equipment								
493	2018 Nissan Navara D23 King Cab 4x2								
	(Ranger)	0	14,950	14,950	0			0	C
343	Roller - 2011 BOMAG BW25RH ROAD								
	ROLLER Disposal (OVER DUE)	0	40,000	40,000	0			0	C
150	Tandem Axle Fuel Trailer - 1TQZ598	0	4,000	4,000	0			0	C
44	2022 Toyota Prado - OMD	43,190	58,000	14,810	0			0	0
174	2022 Toyota Hilux SR-5 4x4 Dual Cab (MP)								
		40,760	42,000	1,240	0			0	0
	805 Squirrel Self Propelled Elevating								
278	Platform	9,700	1,000	0	(8,700)			0	0
		328,650	484,950	165,000	(8,700)	0	0	0	0



#### **7 RECEIVABLES**





Receivables - general	Credit	Current	30 Days	60 Days	90+ Days	Total
	\$	\$	\$	\$	\$	\$
Receivables - general	(1,890)	502,430	8,222	4,222	68,862	581,846
Percentage	(0.3%)	86.4%	1.4%	0.7%	11.8%	
Balance per trial balance						
Trade receivables						581,846
Other receivables						235,614
GST receivable						(26)
Other receivables - Provisions for D	outful Debts					(24,156)
Accrued Income						2,339
Total receivables general outstan	ding					795,617

Amounts shown above include GST (where applicable)

#### **KEY INFORMATION**

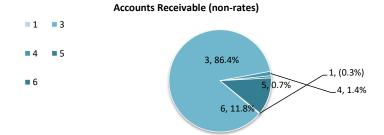
Trade and other receivables include amounts due from ratepayers for unpaid rates and service charges and other amounts due from third parties for goods sold and services performed in the ordinary course of business.

Trade receivables are recognised at original invoice amount less any allowances for uncollectable amounts (i.e. impairment). The carrying amount of net trade receivables is equivalent to fair value as it is due for settlement within 30 days.

#### Classification and subsequent measurement

Receivables which are generally due for settlement within 30 days except rates receivables which are expected to be collected within 12 months are classified as current assets. All other receivables such as, deferred pensioner rates receivable after the end of the reporting period are classified as non-current assets.

Trade and other receivables are held with the objective to collect the contractual cashflows and therefore the Shire measures them subsequently at amortised cost using the effective interest rate method.



## **8 OTHER CURRENT ASSETS**

	Opening Balance	Asset Increase	Asset Reduction	Closing Balance
Other current assets	1 July 2024			31 July 2024
	\$	\$	\$	\$
Other financial assets at amortised cost				
Financial assets at amortised cost - self supporting loans	38,676			38,676
Inventory				
Fuel	19,816	7,396		27,212
Other assets				
Other assets - Payments In Advance	40,831		(35,206)	5,625
Total other current assets	99,323	7,396	(35,206)	71,513
Amounts shown above include GST (where applicable)				

#### **KEY INFORMATION**

#### Other financial assets at amortised cost

The Shire classifies financial assets at amortised cost if both of the following criteria are met:

- the asset is held within a business model whose objective is to collect the contractual cashflows, and
- the contractual terms give rise to cash flows that are solely payments of principal and interest.

#### Inventory

Inventories are measured at the lower of cost and net realisable value.

Net realisable value is the estimated selling price in the ordinary course of business less the estimated costs of completion and the estimated costs necessary to make the sale.

#### 9 PAYABLES

Payables - general	Credit	Current	30 Days	60 Days	90+ Days	Total	
	\$	\$	\$	\$	\$	\$	
Payables - general	0	0	0	0	0	0	
Percentage	0.0%	0.0%	0.0%	0.0%	0.0%		
Balance per trial balance							
Sundry creditors						(10,097)	
ATO liabilities						91,319	
Other payables						31,457	
Accrued Expenses						28,498	
Income in Advance						203,338	
Payroll Creditors						(4,724)	
PAYG						186	
Other Expenses						447,471	
Total payables general outstanding						787,448	

Amounts shown above include GST (where applicable)

#### **KEY INFORMATION**

Trade and other payables represent liabilities for goods and services provided to the Shire prior to the end of the period that are unpaid and arise when the Shire becomes obliged to make future payments in respect of the purchase of these goods and services. The amounts are unsecured, are recognised as a current liability and are normally paid within 30 days of recognition.

The carrying amounts of trade and other payables are considered to be the same as their fair values, due to their short-term nature.

# **Aged Payables**

**1 2 3** 

**4 5** 



#### 10 BORROWINGS

#### Repayments - borrowings

					Princ	ipal	Princ	ipal	Inter	est
Information on borrowings			New Lo	oans	Repay	ments	Outstanding		Repayments	
Particulars	Loan No.	1 July 2024	Actual	Budget	Actual	Budget	Actual	Budget	Actual	Budget
		\$	\$	\$	\$	\$	\$	\$	\$	\$
CEACA Contributions	217	200,066			(32,055)	(65,300)	168,011	134,766	(3,151)	(4,780)
CBD Development	219	1,480,000			(59,817)	(121,000)	1,420,183	1,359,000	(32,291)	(63,276)
Liquidity Loan - Interest							0	0		(80,000)
		1,680,066	0	0	(91,872)	(186,300)	1,588,194	1,493,766	(35,442)	(148,056)
Self supporting loans										
Merritville	215	189,922	0	0	0	(38,700)	189,922	151,222	0	(8,910)
		189,922	0	0	0	(38,700)	189,922	151,222	0	(8,910)
Total		1,869,988	0	0	(91,872)	(225,000)	1,778,116	1,644,988	(35,442)	(156,966)
Current borrowings		225,000					132,358			
Non-current borrowings		1,644,988					1,645,758			
		1,869,988					1,778,116			

All debenture repayments were financed by general purpose revenue. Self supporting loans are financed by repayments from third parties.

#### **KEY INFORMATION**

The City has elected to recognise borrowing costs as an expense when incurred regardless of how the borrowings are applied.

Fair values of borrowings are not materially different to their carrying amounts, since the interest payable on those borrowings is either close to current market rates or the borrowings are of a short term nature.

#### 11 OTHER CURRENT LIABILITIES

Other current liabilities	Note	Opening Balance 1 July 2024	Liability transferred from/(to) non current	Liability Increase \$	Liability Reduction \$	Closing Balance 31 July 2024
Other liabilities			·	·	·	·
Contract liabilities		484,796	0			484,796
Total other liabilities		484,796	0	0	0	484,796
Employee Related Provisions						
Provision for annual leave		329,317	0			329,317
Provision for long service leave		242,268	0			242,268
Total Provisions		571,585	0	0	0	571,585
Total other current liabilities		1,056,381	0	0	0	1,056,381

Amounts shown above include GST (where applicable)

A breakdown of contract liabilities and associated movements is provided on the following pages at Note 12

#### **KEY INFORMATION**

#### **Provisions**

Provisions are recognised when the Shire has a present legal or constructive obligation, as a result of past events, for which it is probable that an outflow of economic benefits will result and that outflow can be reliably measured.

Provisions are measured using the best estimate of the amounts required to settle the obligation at the end of the reporting period.

# Employee Related Provisions Short-term employee benefits

Provision is made for the Shire's obligations for short-term employee benefits. Short-term employee benefits are benefits (other than termination benefits) that are expected to be settled wholly before 12 months after the end of the annual reporting period in which the employees render the related service, including wages, salaries and sick leave. Short-term employee benefits are measured at the (undiscounted) amounts expected to be paid when the obligation is settled.

The Shire's obligations for short-term employee benefits such as wages, salaries and sick leave are recognised as a part of current trade and other payables in the calculation of net current assets.

#### Other long-term employee benefits

The Shire's obligations for employees' annual leave and long service leave entitlements are recognised as employee related provisions in the statement of financial position.

Long-term employee benefits are measured at the present value of the expected future payments to be made to employees. Expected future payments incorporate anticipated future wage and salary levels, durations of service and employee departures and are discounted at rates determined by reference to market yields at the end of the reporting period on government bonds that have maturity dates that approximate the terms of the obligations. Any remeasurements for changes in assumptions of obligations for other long-term employee benefits are recognised in profit or loss in the periods in which the changes occur. The Shire's obligations for long-term employee benefits are presented as non-current provisions in its statement of financial position, except where the Shire does not have an unconditional right to defer settlement for at least 12 months after the end of the reporting period, in which case the obligations are presented as current provisions.

#### **Contract liabilities**

An entity's obligation to transfer goods or services to a customer for which the entity has received consideration (or the amount is due) from the customer.

#### Capital grant/contribution liabilities

Grants to acquire or construct recognisable non-financial assets to identified specifications be constructed to be controlled by the Shire are recognised as a liability until such time as the Shire satisfies its obligations under the agreement.

## 12 GRANTS, SUBSIDIES AND CONTRIBUTIONS

			ubsidies and co	ontributions l	ability Current	Adopted	Grants, sub	sidies and o	contributions	revenue	YTD
Provider	Liability	Liability	Liability	Liability	Liability	Budget	YTD	Annual	Budget		Revenue
	1 July 2024	,	(As revenue)	31 Jul 2024	31 Jul 2024	Revenue	Budget	Budget	Variations	Expected	Actual
	\$	\$	\$	\$	\$	\$	\$	\$	\$	\$	\$
Grants and subsidies											
Law, order, public safety				0						0	
ESL BFB - Operating Grant				0		62,500	5,208			0	6,973
ESL SES - Operating Grant				0		15,500	1,292			0	17,928
Education and welfare				0						0	
SENIORS - Reimbursements				0		10,800	900			0	0
WELFARE - Community Development Grants				0		10,500	878			0	0
Recreation and culture				0						0	
Library - Other Grants				0		200	17			0	59
HERITAGE - Grant				0		20,000	1,667			0	0
Transport				0						0	
ROADM - Street Lighting Subsidy				0		22,000	1,833			0	0
ROADM - Road Contribution Income				0		80,000	13,333			0	0
ROADM - Direct Road Grant (MRWA)				0		315,200	26,267			0	0
Economic services				0						0	
TOURISM - Reimbursements				0		11,000	917			0	347
TOURISM - Other Income Relating to Tourism & Area Promo	tion			0		45,000	3,753			0	0
Other property and services				0						0	
PWO - Other Reimbursements				0		100	8			0	0
				0						0	
	0	0	0	0	0	592,800	56,073	(	0	0	32,549
TOTALS	0	0	0	0	0	592,800	56,073	(	0	0	32,549

#### 13 CAPITAL GRANTS, SUBSIDIES AND CONTRIBUTIONS

	Capital grant/contribution liabilities Capital grants, subs						subsidies and contributions revenue				
		Increase in	Decrease in		Current	Adopted					YTD
	Liability	Liability	Liability	Liability	Liability	Budget	YTD	Annual	Budget		Revenue
Provider	1 July 2024		(As revenue)	31 Jul 2024	31 Jul 2024	Revenue	Budget	Budget	Variations	Expected	Actual
	\$	\$	\$	\$	\$	\$	\$	\$	\$	\$	\$
Capital grants and subsidies											
Non-operating grants and subsidies				0						0	
Law, order, public safety				0						0	
ESL BFB - Capital Grant				0		15,800	1,317			0	0
ESL SES - Capital Grant				0		6,100	508			0	0
Recreation and culture				0						0	
REC - Grants - Lotterywest				0		337,600	28,133			0	0
REC - Grants - LRCI				0		558,200	46,517			0	0
REC - Grants - BBRF				0		562,700	46,892			0	0
REC - Other Capital Contributions				0		574,100	47,842			0	0
Transport				0						0	
ROADC - Regional Road Group Grants (MRWA)				0		730,200	60,850			0	315,210
ROADC - Roads to Recovery Grant				0		993,000	82,750			0	0
ROADC - Wheatbelt Secondary Freight Network				0		1,462,800	121,900			0	83,318
ROADC - Heavy Vehicle Safety and Productivity Program				0		2,674,600	0			0	0
WATER - CWSP Grant 1				0		39,600	3,300			0	0
WATER - CWSP Grant 2				0		90,000	7,500			0	0
TOTALS		0 0	0	0	0	8,044,700	447,509	(	) 0	0	398,528

# SHIRE OF MERREDIN SUPPLEMENTARY INFORMATION FOR THE PERIOD ENDED 31 JULY 2024

# **14 BUDGET AMENDMENTS**

Amendments to original budget since budget adoption. Surplus/(Deficit)

Description	Council Resolution	Classification	Non Cash Adjustment	Increase in Available Cash	Decrease in Available Cash	Amended Budget Running Balance
			\$	\$	\$	\$
Budget adoption						11,465
GL2100300 REC - Employee Costs	83439	Operating expenses			(20,000)	(8,535)
GL2110351 - REC - Sporting & Community Group C	43439	Operating expenses	_	20,000		11,465
				20,000	(20,000)	0

					Budget				
Prog	SP Type	COA Jo	b Description	Original Budget	Amendments	Current Budget	YTD Budget	YTD Actual	Variance (%)
03	0301 2	2030112	<u>'</u>	\$15,000.00	\$0.00	\$15,000.00	\$1,250.00	\$0.00	-100.00%
03	0301 2	2030112	RATES - Valuation Expenses	\$15,000.00	•		\$1,250.00	\$0.00	-100.00%
		2030114	RATES - Debt Collection Expenses		\$0.00	\$60,000.00			
03	0301 2		RATES - Rates Write Off	\$50,000.00	\$0.00	\$50,000.00	\$0.00	\$0.00	400.000/
03	0301 2	2030185	RATES - Legal Expenses (not recove	•	\$0.00	\$3,000.00	\$250.00	\$0.00	-100.00%
03	0301 2	2030199	RATES - Administration Allocated	\$52,000.00	\$0.00	\$52,000.00	\$4,333.00	\$3,434.36	-20.74%
•	rating Expend			\$180,000.00	\$0.00	\$180,000.00	\$5,833.00	\$3,434.36	
03	0301 3	3030120	RATES - Instalment Admin Fee Reco	· '	\$0.00	-\$34,000.00	-\$1,417.00	\$0.00	-100.00%
03	0301 3	3030121	RATES - Account Enquiry Charges	-\$500.00	\$0.00	-\$500.00	-\$42.00	\$0.00	-100.00%
03	0301 3	3030122	RATES - Reimbursement of Debt Co	· '	\$0.00	-\$60,000.00	-\$5,000.00	\$0.00	-100.00%
03	0301 3	3030130	RATES - Rates Levied - Synergy	-\$5,478,753.00	\$0.00	-\$5,478,753.00 ·	\$0.00	\$3.85	
03	0301 3	3030140	RATES - Ex-Gratia Rates (CBH, etc.)	-\$83,000.00	\$0.00	-\$83,000.00	\$0.00	\$0.00	
03	0301 3	3030145	RATES - Penalty Interest Received	-\$35,000.00	\$0.00	-\$35,000.00	-\$2,917.00	-\$235.06	-91.94%
03	0301 3	3030147	RATES - Pensioner Deferred Interes		\$0.00	-\$4,000.00	-\$333.00	\$0.00	-100.00%
•	rating Income	Total		-\$5,695,253.00	\$0.00	-\$5,695,253.00	-\$9,709.00	-\$231.21	
Rate	s Total			-\$5,515,253.00	\$0.00	-\$5,515,253.00	-\$3,876.00	\$3,203.15	
03	0302 2	2030211	GEN PUR - Bank Fees & Charges	\$500.00	\$0.00	\$500.00	\$42.00	\$30.30	-27.86%
03	0302 2	2030214	GEN PUR - Rounding	\$0.00	\$0.00	\$0.00	\$0.00	\$0.05	
Ope	rating Expend	liture Total		\$500.00	\$0.00	\$500.00	\$42.00	\$30.35	
03	0302 3	3030210	GEN PUR - Financial Assistance Gra	nt - General \$0.00	\$0.00	\$0.00	\$0.00	\$0.00	
03	0302 3	3030211	GEN PUR - Financial Assistance Gra	nt - Roads \$0.00	\$0.00	\$0.00	\$0.00	\$0.00	
03	0302 3	3030220	GEN PUR - Charges - Photocopying	/ Faxing \$0.00	\$0.00	\$0.00	\$0.00	\$0.00	
03	0302 3	3030245	GEN PUR - Interest Earned - Reserv	e Funds -\$200,020.00	\$0.00	-\$200,020.00	-\$16,668.00	-\$21,817.48	30.89%
03	0302 3	3030246	GEN PUR - Interest Earned - Munic	ipal Funds -\$80,000.00	\$0.00	-\$80,000.00	-\$6,667.00	-\$13,863.93	107.95%
03	0302 3	3030291	Gain on FV Valuation of Assets	\$0.00	\$0.00	\$0.00	\$0.00	\$0.00	
Ope	rating Income	Total		-\$280,020.00	\$0.00	-\$280,020.00	-\$23,335.00	-\$35,681.41	
Oth	Other General Purpose Funding Total			-\$279,520.00	\$0.00	-\$279,520.00	-\$23,293.00	-\$35,651.06	
03	0303 4	4030381	INVEST - Transfer to Employee Enti	tlement Reserve \$10,900.00	\$0.00	\$10,900.00	\$908.00	\$1,189.39	30.99%
03	0303 4	4030383	INVEST - Transfer to Plant Replacer	ment Reserve \$15,740.00	\$0.00	\$15,740.00	\$1,312.00	\$1,716.21	30.81%
03	0303 4	4030384	INVEST - Transfer to Building Reser	ve \$30,480.00	\$0.00	\$30,480.00	\$2,540.00	\$3,324.71	30.89%
03	0303 4	4030385	INVEST - Transfer to Land and Deve	elopment Reserve \$46,280.00	\$0.00	\$46,280.00	\$3,857.00	\$5,049.16	30.91%
03	0303 4	4030386	INVEST - Transfer to ICT Reserve	\$7,600.00	\$0.00	\$7,600.00	\$633.00	\$828.52	30.89%
03	0303 4	4030387	INVEST - Transfer to Disaster Relief	Fund Reserve \$7,280.00	\$0.00	\$7,280.00	\$607.00	\$793.37	30.70%
03	0303 4	4030389	INVEST - Transfer to Cummings Str	eet Units Reserve \$1,360.00	\$0.00	\$1,360.00	\$113.00	\$148.06	31.03%
03	0303 4	4030390	INVEST - Transfer to Waste Manag	ement Reserve \$11,020.00	\$0.00	\$11,020.00	\$918.00	\$1,202.01	30.94%
03	0303 4	4030391	INVEST - Transfer to Unspent Gran	ts Reserve \$10,840.00	\$0.00	\$10,840.00	\$903.00	\$1,182.51	30.95%
03	0303 4	4030393	INVEST - Transfer to Recreation Fac	cilities Reserve \$26,800.00	\$0.00	\$26,800.00	\$2,233.00	\$2,923.00	30.90%
03	0303 4	4030394	INVEST - Transfer to Apex Park Red	evelopment Reserve \$8,800.00	\$0.00	\$8,800.00	\$733.00	\$960.41	31.02%
03	0303 4	4030395	INVEST - Transfer to Merredin-Nare	•	\$0.00	\$102,920.00	\$8,577.00	\$2,500.13	-70.85%
Capital Expenditure Total			\$280,020.00	\$0.00	\$280,020.00	\$23,334.00	\$21,817.48		

03	0303 5	5030383	INVEST - Transfer from Plant Replacement Reserve	\$0.00	\$0.00	\$0.00	\$0.00	\$0.00	
03	0303 5	5030384	INVEST - Transfer from Building Reserve	-\$107,800.00	\$0.00	-\$107,800.00	-\$8,983.00	\$0.00	-100.00%
03	0303 5	5030386	INVEST - Transfer from ICT Reserve	\$0.00	\$0.00	\$0.00	\$0.00	\$0.00	
03	0303 5	5030389	INVEST - Transfer from Cummings Street Units Reserve	\$0.00	\$0.00	\$0.00	\$0.00	\$0.00	
03	0303 5	5030390	INVEST - Transfer from Waste Management Reserve	\$0.00	\$0.00	\$0.00	\$0.00	\$0.00	
03	0303 5	5030394	INVEST - Transfer from Apex Park Redevelopment Reserve	-\$78,700.00	\$0.00	-\$78,700.00	-\$6,558.00	\$0.00	-100.00%
03	0303 5	5030395	INVEST - Transfer from Merredin/Narambeen Road Reserv	-\$114,450.00	\$0.00	-\$114,450.00	-\$9,538.00	\$0.00	-100.00%
Capi	tal Income To	otal		-\$300,950.00	\$0.00	-\$300,950.00	-\$25,079.00	\$0.00	
Rese	erve Transfer	s Total		-\$20,930.00	\$0.00	-\$20,930.00	-\$1,745.00	\$21,817.48	
General Purpose Funding Total			-\$5,815,703.00	\$0.00	-\$5,815,703.00	-\$28,914.00	-\$10,630.43		
04	0401 2	2040104	MEMBERS - Training & Development	\$25,000.00	\$0.00	\$25,000.00	\$2,083.00	\$2,303.86	10.60%
04	0401 2	2040109	MEMBERS - Members Travel and Accommodation	\$15,000.00	\$0.00	\$15,000.00	\$1,250.00	\$0.00	-100.00%
04	0401 2	2040111	MEMBERS - Mayors/Presidents Allowance	\$14,200.00	\$0.00	\$14,200.00	\$0.00	\$0.00	
04	0401 2	2040112	MEMBERS - Deputy Mayors/Presidents Allowance	\$3,600.00	\$0.00	\$3,600.00	\$0.00	\$0.00	
04	0401 2	2040113	MEMBERS - Members Sitting Fees	\$68,000.00	\$0.00	\$68,000.00	\$0.00	\$0.00	
04	0401 2	2040114	MEMBERS - Communications Allowance	\$2,500.00	\$0.00	\$2,500.00	\$208.00	\$0.00	-100.00%
04	0401 2	2040116	MEMBERS - Election Expenses	\$5,000.00	\$0.00	\$5,000.00	\$417.00	\$0.00	-100.00%
04	0401 2	2040129	MEMBERS - Donations to Community Groups	\$0.00	\$0.00	\$0.00	\$0.00	\$0.00	
04	0401 2	2040141	MEMBERS - Subscriptions & Publications	\$65,000.00	\$0.00	\$65,000.00	\$5,416.00	\$66,483.98	1127.55%
04	0401 2	2040186	MEMBERS - Expensed Minor Asset Purchases	\$7,000.00	\$0.00	\$7,000.00	\$583.00	\$0.00	-100.00%
04	0401 2	2040187	MEMBERS - Other Expenses	\$4,000.00	\$0.00	\$4,000.00	\$333.00	\$210.00	-36.94%
04	0401 2	2040188	MEMBERS - Chambers Operating Expenses	\$800.00	\$0.00	\$800.00	\$67.00	\$0.00	-100.00%
04	0401 2	2040189	MEMBERS - Chambers Building Maintenance	\$1,000.00	\$0.00	\$1,000.00	\$83.00	\$0.00	-100.00%
04	0401 2	2040190	MEMBERS - Minute Binding/Record keeping	\$0.00	\$0.00	\$0.00	\$0.00	\$0.00	
Operating Expenditure Total			\$211,100.00	\$0.00	\$211,100.00	\$10,440.00	\$68,997.84		
Mer	nbers Of Cou	ncil Total		\$211,100.00	\$0.00	\$211,100.00	\$10,440.00	\$68,997.84	
04	0402 2	2040211	OTH GOV - Civic Functions, Refreshments & Receptions	\$16,000.00	\$0.00	\$16,000.00	\$1,334.00	\$163.79	-87.72%
04	0402 2	2040215	OTH GOV - Printing and Stationery	\$0.00	\$0.00	\$0.00	\$0.00	\$0.00	
04	0402 2	2040223	OTH GOV - LGIS Risk Expenditure	\$15,800.00	\$0.00	\$15,800.00	\$1,317.00	\$0.00	-100.00%
04	0402 2	2040251	OTH GOV - Consultancy - Strategic	\$414,206.00	\$0.00	\$414,206.00	\$34,517.00	\$0.00	-100.00%
04	0402 2	2040265	OTH GOV - Maintenance/Operations	\$0.00	\$0.00	\$0.00	\$0.00	\$0.00	
04	0402 2	2040286	OTH GOV - Expensed Minor Asset Purchases	\$8,000.00	\$0.00	\$8,000.00	\$667.00	\$0.00	-100.00%
04	0402 2	2040299	OTH GOV - Administration Allocated	\$312,000.00	\$0.00	\$312,000.00	\$26,000.00	\$20,606.14	-20.75%
Operating Expenditure Total			\$766,006.00	\$0.00	\$766,006.00	\$63,835.00	\$20,769.93		
04	0402 3	3040220	OTH GOV - Fees & Charges	\$0.00	\$0.00	\$0.00	\$0.00	\$0.00	
04	0402 3	3040235	OTH GOV - Other Income	-\$15,000.00	\$0.00	-\$15,000.00	-\$1,250.00	-\$31.35	-97.49%
Operating Income Total			-\$15,000.00	\$0.00	-\$15,000.00	-\$1,250.00	-\$31.35		
Other Governance Total				\$766,006.00	\$0.00	\$766,006.00	\$63,835.00	\$20,738.58	
	ernance Tota			\$977,106.00	\$0.00	\$977,106.00	\$74,275.00	\$89,736.42	
05	0501 2	2050102	FIRE - Honorarium	\$1,500.00	\$0.00	\$1,500.00	\$0.00	\$0.00	
05	0501 2	2050120	FIRE - Communication Expenses	\$500.00	\$0.00	\$500.00	\$42.00	\$0.00	-100.00%

05	0501 2	2050130	FIRE - Insurance Expenses	\$1,650.00	\$0.00	\$1,650.00	\$138.00	\$0.00	-100.00%
05	0501 2	2050165	FIRE - Maintenance/Operations	\$1,500.00	\$0.00	\$1,500.00	\$125.00	\$0.00	-100.00%
05	0501 2	2050185	FIRE - Legal Expenses	\$2,000.00	\$0.00	\$2,000.00	\$167.00	\$0.00	-100.00%
05	0501 2	2050183	FIRE - Other Expenditure	\$2,000.00	Ş0.00	\$2,000.00	\$107.00	Ş0.00	-100.00%
05	0501 2	2050187 2050187 W0081	Fire Breaks	\$9,735.00	\$0.00	\$9,735.00	\$812.00	\$0.00	-100.00%
05	0501 2	2050187 W0081 2050187 W0082	Fire Fightings	\$9,755.00 \$7,966.00	\$0.00 \$0.00	\$7,966.00	\$664.00	\$0.00	-100.00%
05	0501 2	2050187 W0082 2050189	FIRE - Building Maintenance	\$7,900.00	\$0.00	\$7,900.00	\$664.00	\$0.00	-100.00%
05	0501 2	2050189 BM070	Bush Fire Sheds Hines Hill - Building Maintenance	\$0.00	\$0.00	\$0.00	\$0.00	\$0.00	
05	0501 2	2050189 BM071		\$0.00	\$0.00 \$0.00	\$0.00	\$0.00	\$0.00	
05	0501 2	2050189 BM071 2050192	Bush Fire Sheds Muntadgin - Building Maintenance	\$11,200.00	\$0.00 \$0.00			\$0.00 \$0.00	-100.00%
			FIRE - Depreciation	. ,	•	\$11,200.00	\$934.00	•	
05	0501 2	2050199	FIRE - Administration Allocated	\$104,000.00	\$0.00	\$104,000.00	\$8,667.00	\$6,868.71	-20.75%
	rating Expen		FIRE Other Income	\$140,051.00	\$0.00	\$140,051.00	\$11,549.00	\$6,868.71	100.000/
05	0501 3	3050135	FIRE - Other Income	-\$4,000.00	\$0.00	-\$4,000.00	-\$333.00	\$0.00	-100.00%
•	rating Incom			-\$4,000.00	\$0.00	-\$4,000.00	-\$333.00	\$0.00	
	Prevention T			\$134,051.00	\$0.00	\$134,051.00	\$11,174.00	\$6,868.71	100.000/
05	0502 2	2050200	ANIMAL - Employee Costs	\$1,000.00	\$0.00	\$1,000.00	\$83.00	\$0.00	-100.00%
05	0502 2	2050210	ANIMAL - Motor Vehicle Expenses	\$0.00	\$0.00	\$0.00	\$0.00	\$0.00	
05	0502 2	2050212	ANIMAL - Animal Destruction	\$600.00	\$0.00	\$600.00	\$50.00	\$0.00	-100.00%
05	0502 2	2050216	ANIMAL - Contract Ranger Services	\$120,000.00	\$0.00	\$120,000.00	\$10,000.00	\$10,070.00	0.70%
05	0502 2	2050220	ANIMAL - Communication Expenses	\$500.00	\$0.00	\$500.00	\$42.00	\$0.00	-100.00%
05	0502 2	2050285	ANIMAL - Legal Expenses	\$600.00	\$0.00	\$600.00	\$50.00	\$0.00	-100.00%
05	0502 2	2050286	ANIMAL - Expensed Minor Asset Purchases	\$1,000.00	\$0.00	\$1,000.00	\$83.00	\$0.00	-100.00%
05	0502 2	2050287	ANIMAL - Other Expenditure	\$2,200.00	\$0.00	\$2,200.00	\$183.00	\$0.00	-100.00%
05	0502 2	2050288	ANIMAL - Animal Pound Operations	\$1,500.00	\$0.00	\$1,500.00	\$125.00	\$0.00	-100.00%
05	0502 2	2050289	ANIMAL - Animal Pound Maintenance	\$600.00	\$0.00	\$600.00	\$50.00	\$0.00	-100.00%
05	0502 2	2050292	ANIMAL - Depreciation	\$3,100.00	\$0.00	\$3,100.00	\$258.00	\$0.00	-100.00%
05	0502 2	2050299	ANIMAL - Administration Allocated	\$104,000.00	\$0.00	\$104,000.00	\$8,667.00	\$6,868.71	-20.75%
Operating Expenditure Total			\$235,100.00	\$0.00	\$235,100.00	\$19,591.00	\$16,938.71		
05	0502 3	3050220	ANIMAL - Pound Fees	-\$1,600.00	\$0.00	-\$1,600.00	-\$133.00	\$0.00	-100.00%
05	0502 3	3050221	ANIMAL - Animal Registration Fees	-\$5,000.00	\$0.00	-\$5,000.00	-\$417.00	-\$255.00	-38.85%
05	0502 3	3050234	ANIMAL - Other Fees & Charges	-\$100.00	\$0.00	-\$100.00	-\$8.00	\$0.00	-100.00%
05	0502 3	3050240	ANIMAL - Fines and Penalties	-\$1,500.00	\$0.00	-\$1,500.00	-\$125.00	-\$145.00	16.00%
Ope	rating Incom	e Total		-\$8,200.00	\$0.00	-\$8,200.00	-\$683.00	-\$400.00	
Animal Control Total				\$226,900.00	\$0.00	\$226,900.00	\$18,908.00	\$16,538.71	
05	0503 2	2050300	OLOPS - Employee Costs	\$54,050.00	\$0.00	\$54,050.00	\$4,505.00	\$2,971.84	-34.03%
05	0503 2	2050311	OLOPS - CCTV Maintenance	\$5,000.00	\$0.00	\$5,000.00	\$417.00	\$0.00	-100.00%
05	0503 2	2050330	OLOPS - Insurance Expenses	\$0.00	\$0.00	\$0.00	\$0.00	\$0.00	
05	0503 2	2050352	OLOPS - Consultants	\$5,000.00	\$0.00	\$5,000.00	\$417.00	\$0.00	-100.00%
05	0503 2	2050392	OLOPS - Depreciation	\$5,400.00	\$0.00	\$5,400.00	\$450.00	\$0.00	-100.00%
05	0503 2	2050399	OLOPS - Administration Allocated	\$52,000.00	\$0.00	\$52,000.00	\$4,333.00	\$3,434.36	-20.74%
Ope	rating Expen	diture Total		\$121,450.00	\$0.00	\$121,450.00	\$10,122.00	\$6,406.20	

OΓ	0502.2	3050310	OLOPS - Grants	¢0.00	¢0.00	¢0.00	\$0.00	\$0.00	
05 <b>O</b> ne	0503 3 erating Incom		OLOPS - GIAIRS	\$0.00 <b>\$0.00</b>	\$0.00 <b>\$0.00</b>	\$0.00 <b>\$0.00</b>	\$0.00 <b>\$0.00</b>	\$0.00 <b>\$0.00</b>	
	_	r & Public Safe	ety Total	\$121,450.00	\$0.00 \$0.00	\$0.00 \$121,450.00	\$10,122.00	\$6,406.20	
05	0505 2	2050507	ESL BFB - Clothing & Accessories	\$10,000.00	\$0.00	\$10,000.00	\$833.00	\$0.00	-100.00%
05	0505 2	2050507	ESL BFB - Insurance Expenses	\$26,000.00	\$0.00	\$26,000.00	\$2,167.00	\$0.00	-100.00%
05	0505 2	2050565	ESL BFB - Maintenance Plant & Equipment	\$2,000.00	\$0.00	\$2,000.00	\$167.00	\$0.00	-100.00%
05	0505 2	2050566	ESL BFB - Maintenance Vehicles/Trailers/Boats	\$15,000.00	\$0.00	\$15,000.00	\$1,250.00	\$0.00	-100.00%
05	0505 2	2050569	ESL BFB - Plant & Equipment \$1,200 to \$5,000 per item	\$15,800.00	\$0.00	\$15,800.00	\$1,317.00	\$0.00	-100.00%
05	0505 2	2050586	ESL BFB - Plant & Equipment < \$1,200 to \$3,000 per item	\$2,750.00	\$0.00	\$2,750.00	\$229.00	\$0.00	-100.00%
05	0505 2	2050580	ESL BFB - Other Goods and Services	\$2,000.00	\$0.00	\$2,000.00	\$167.00	\$0.00	-100.00%
	0505 2	2050587		\$2,750.00	•	\$2,750.00	\$229.00		-100.00%
05			ESL BFB - Utilities, Rates & Taxes		\$0.00			\$0.00	
05	0505 2	2050589	ESL BFB - Maintenance Land & Buildings	\$2,000.00	\$0.00	\$2,000.00	\$167.00	\$0.00	-100.00%
	erating Expen		ECL DED. Advis For /Constitution	\$78,300.00	\$0.00	\$78,300.00	\$6,526.00	\$0.00	400.000/
05	0505 3	3050502	ESL BFB - Admin Fee/Commissions	-\$4,000.00	\$0.00	-\$4,000.00	-\$333.00	\$0.00	-100.00%
05	0505 3	3050510	ESL BFB - Operating Grant	-\$62,500.00	\$0.00	-\$62,500.00	-\$5,208.00	-\$6,973.12	33.89%
05	0505 3	3050515	ESL BFB - Capital Grant	-\$15,800.00 ·	\$0.00	-\$15,800.00 ·	-\$1,317.00 ·	\$0.00	-100.00%
	erating Incom			-\$82,300.00	\$0.00	-\$82,300.00	-\$6,858.00	-\$6,973.12	
05	0505 4	4050530	ESL BFB - Plant & Equipment (Capital)	\$0.00	\$0.00	\$0.00	\$0.00	\$0.00	
•	ital Expendit			\$0.00	\$0.00	\$0.00	\$0.00	\$0.00	
Eme		-	h Fire Brigade Total	-\$4,000.00	\$0.00	-\$4,000.00	-\$332.00	-\$6,973.12	
05	0506 2	2050630	ESL SES - Insurances	\$1,100.00	\$0.00	\$1,100.00	\$92.00	\$0.00	-100.00%
05	0506 2	2050665	ESL SES - Maintenance Plant & Equipment	\$2,000.00	\$0.00	\$2,000.00	\$167.00	\$0.00	-100.00%
05	0506 2	2050666	ESL SES - Maintenance Vehicles/Trailers/Boats	\$2,500.00	\$0.00	\$2,500.00	\$208.00	\$0.00	-100.00%
05	0506 2	2050669	ESL SES - Plant & Equipment \$1,200 to \$5,000 per item	\$6,100.00	\$0.00	\$6,100.00	\$508.00	\$0.00	-100.00%
05	0506 2	2050686	ESL SES - Plant & Equipment < \$1,200 per item	\$4,000.00	\$0.00	\$4,000.00	\$333.00	\$0.00	-100.00%
05	0506 2	2050687	ESL SES - Other Goods and Services	\$2,700.00	\$0.00	\$2,700.00	\$225.00	\$29.20	-87.02%
05	0506 2	2050688	ESL SES - Utilities, Rates & Taxes	\$3,200.00	\$0.00	\$3,200.00	\$266.00	\$547.09	105.67%
05	0506 2	2050689	ESL SES - Maintenance Land & Buildings	\$0.00	\$0.00	\$0.00	\$0.00	\$0.00	
Оре	rating Expen	diture Total		\$21,600.00	\$0.00	\$21,600.00	\$1,799.00	\$576.29	
05	0506 3	3050610	ESL SES - Operating Grant	-\$15,500.00	\$0.00	-\$15,500.00	-\$1,292.00	-\$17,927.64	1287.59%
05	0506 3	3050615	ESL SES - Capital Grant	-\$6,100.00	\$0.00	-\$6,100.00	-\$508.00	\$0.00	-100.00%
Оре	rating Incom	e Total		-\$21,600.00	\$0.00	-\$21,600.00	-\$1,800.00	-\$17,927.64	
05	0506 4	4050630	ESL SES Plant & Equip (Capital)	\$0.00	\$0.00	\$0.00	\$0.00	\$0.00	
Сар	ital Expendit	ure Total		\$0.00	\$0.00	\$0.00	\$0.00	\$0.00	
Eme	ergency Servi	ces Levy - Stat	te Emergency Service Total	-\$21,600.00	\$0.00	-\$21,600.00	-\$1,801.00	-\$17,351.35	
		blic Safety Tot		\$458,801.00	\$0.00	\$486,501.00	\$40,421.00	\$5,489.15	
07	0704 2	2070400	HEALTH - Employee Costs	\$141,750.00	\$0.00	\$141,750.00	\$11,812.00	\$12,354.00	4.59%
07	0704 2	2070410	HEALTH - Motor Vehicle Expenses	\$16,000.00	\$0.00	\$16,000.00	\$1,333.00	\$0.00	-100.00%
07	0704 2	2070412	HEALTH - Analytical Expenses	\$1,500.00	\$0.00	\$1,500.00	\$125.00	\$0.00	-100.00%
07	0704 2	2070413	HEALTH - Control Expenses	\$5,000.00	\$0.00	\$5,000.00	\$416.00	\$0.00	-100.00%
07	0704 2	2070415	HEALTH - Legal Expenses	\$2,000.00	\$0.00	\$2,000.00	\$167.00	\$0.00	-100.00%
07	370 <del>7</del> 2	2070703	TIETTE LEGAL EXPENSES	72,000.00	<b>γυ.υυ</b>	72,000.00	7107.00	70.00	100.0070

07	0704 2	2070487	HEALTH - Other Expenses	\$1,000.00	\$0.00	\$1,000.00	\$83.00	\$0.00	-100.00%
07	0704 2	2070492	HEALTH - Depreciation	\$0.00	\$0.00	\$0.00	\$0.00	\$0.00	
07	0704 2	2070499	HEALTH - Administration Allocated	\$104,000.00	\$0.00	\$104,000.00	\$8,667.00	\$6,868.71	-20.75%
	rating Expen			\$271,250.00	\$0.00	\$271,250.00	\$22,603.00	\$19,222.71	
07	0704 3	3070420	HEALTH - Health Regulatory Fees & Charges	-\$2,000.00	\$0.00	-\$2,000.00	-\$167.00	-\$163.64	-2.01%
07	0704 3	3070421	HEALTH - Health Regulatory Licenses	-\$9,000.00	\$0.00	-\$9,000.00	-\$750.00	-\$92.00	-87.73%
07	0704 3	3070422	HEALTH - Health Officer Services Charged Out	\$0.00	\$0.00	\$0.00	\$0.00	\$0.00	
Ope	rating Incom			-\$11,000.00	\$0.00	-\$11,000.00	-\$917.00	-\$255.64	
	-	vices - Inspection/Ac	dmin Total	\$260,250.00	\$0.00	\$260,250.00	\$21,686.00	\$18,967.07	
07	0705 2	2070553	PEST - Pest Control Programs	\$13,000.00	\$0.00	\$13,000.00	\$1,083.00	\$0.00	-100.00%
Ope	rating Expen	diture Total	C	\$13,000.00	\$0.00	\$13,000.00	\$1,083.00	\$0.00	
		vices - Pest Control T	rotal Control	\$13,000.00	\$0.00	\$13,000.00	\$1,083.00	\$0.00	
07	0706 2	2070687	PREV OTH - Other Expense	\$500.00	\$0.00	\$500.00	\$42.00	\$0.00	-100.00%
Ope	rating Expen			\$500.00	\$0.00	\$500.00	\$42.00	\$0.00	
•	•	vices - Other Total		\$500.00	\$0.00	\$500.00	\$42.00	\$0.00	
Hea	Ith Total			\$262,750.00	\$0.00	\$262,750.00	\$21,894.00	\$18,967.07	
08	0802 2	2080253	OTHER ED - Scholarships and Awards	. ,	•	. ,	. ,	. ,	
08	0802 2	2080253 W0120	Eric Hind Scholarship	\$1,000.00	\$0.00	\$1,000.00	\$83.00	\$0.00	-100.00%
08	0802 2	2080253 W0121	Art Aguisition Award	\$1,000.00	\$0.00	\$1,000.00	\$83.00	\$0.00	-100.00%
08	0802 2	2080287	OTHER ED - Other Expenses	. ,		. ,	·	•	
08	0802 2	2080287 W0263	REED	\$6,000.00	\$0.00	\$6,000.00	\$500.00	\$0.00	-100.00%
08	0802 2	2080287 W0264	Merredin Chaplain (Merredin College)	\$3,000.00	\$0.00	\$3,000.00	\$250.00	\$0.00	-100.00%
08	0802 2	2080290	OTHER ED - Donations to Community Groups	\$40,000.00	\$0.00	\$40,000.00	\$3,333.00	\$2,500.00	-24.99%
08	0802 2	2080291	OTHER ED - Loss on Disposal of Assets	\$0.00	\$0.00	\$0.00	\$0.00	\$0.00	
08	0802 2	2080292	OTHER ED - Depreciation	\$0.00	\$0.00	\$0.00	\$0.00	\$0.00	
Ope	rating Expen	diture Total	·	\$51,000.00	\$0.00	\$51,000.00	\$4,249.00	\$2,500.00	
08	0802 4	4080210	OTHER ED - Building (Capital)	\$0.00	\$0.00	\$0.00	\$0.00	\$0.00	
Сар	ital Expenditu	ure Total		\$0.00	\$0.00	\$0.00	\$0.00	\$0.00	
Oth	er Education	Total		\$51,000.00	\$0.00	\$51,000.00	\$4,249.00	\$2,500.00	
08	0804 2	2080470	SENIORS - Loan Interest Repayments					\$3,151.04	
08	0804 2	2080470 LI215	Interest Loan 215	\$8,910.00	\$0.00	\$8,910.00	\$743.00	\$0.00	-100.00%
08	0804 2	2080470 LI217	Interest Loan 217	\$4,780.00	\$0.00	\$4,780.00	\$398.00	\$0.00	-100.00%
08	0804 2	2080492	SENIORS - Depreciation	\$32,900.00	\$0.00	\$32,900.00	\$2,742.00	\$0.00	-100.00%
Оре	rating Expen	diture Total		\$46,590.00	\$0.00	\$46,590.00	\$3,883.00	\$3,151.04	
08	0804 3	3080401	SENIORS - Reimbursements	-\$10,800.00	\$0.00	-\$10,800.00	-\$900.00	\$0.00	-100.00%
Оре	rating Incom	e Total		-\$10,800.00	\$0.00	-\$10,800.00	-\$900.00	\$0.00	
08	0804 4	4080482	SENIORS - Loan Principal Repayments					\$32,055.32	
08	0804 4	4080482 LP215	Principal Loan 215	\$38,700.00	\$0.00	\$38,700.00	\$3,225.00	\$0.00	-100.00%
08	0804 4	4080482 LP217	Principal Loan 217	\$65,300.00	\$0.00	\$65,300.00	\$5,442.00	\$0.00	-100.00%
Сар	ital Expenditu	ure Total		\$104,000.00	\$0.00	\$104,000.00	\$8,667.00	\$32,055.32	
08	0804 5	5080458	SENIORS - Self Supporting Loan Principal Received	-\$38,700.00	\$0.00	-\$38,700.00	\$0.00	\$0.00	

Сар	ital Income To	otal		-\$38,700.00	\$0.00	-\$38,700.00	\$0.00	\$0.00	
Age	d & Disabled	- Senior Citizens Cent	tres Total	\$101,090.00	\$0.00	\$101,090.00	\$11,650.00	\$35,206.36	
80	0807 2	2080712	WELFARE - Youth Events and Programs						
80	0807 2	2080712 W0140	Merredin Youth Activities	\$1,800.00	\$0.00	\$1,800.00	\$150.00	\$0.00	-100.00%
80	0807 2	2080712 W0147	Naidoc Week	\$3,000.00	\$0.00	\$3,000.00	\$250.00	\$0.00	-100.00%
80	0807 2	2080712 W0147A	Naidoc Week - Grant Funded	\$2,500.00	\$0.00	\$2,500.00	\$208.00	\$0.00	-100.00%
80	0807 2	2080714	WELFARE - Community Services						
80	0807 2	2080714 CD101	Community Development Events	\$8,700.00	\$0.00	\$8,700.00	\$725.00	\$0.00	-100.00%
80	0807 2	2080714 CD103	Anzac Day	\$2,100.00	\$0.00	\$2,100.00	\$175.00	\$0.00	-100.00%
80	0807 2	2080714 CD103A	Anzac Day - Grant Funded	\$2,500.00	\$0.00	\$2,500.00	\$208.00	\$0.00	-100.00%
08	0807 2	2080714 CD104	Australia Day	\$1,500.00	\$0.00	\$1,500.00	\$125.00	\$0.00	-100.00%
80	0807 2	2080714 CD104A	Australia Day - Grant Funded	\$3,000.00	\$0.00	\$3,000.00	\$250.00	\$0.00	-100.00%
80	0807 2	2080714 CD106	Christmas / Gala Night	\$23,900.00	\$0.00	\$23,900.00	\$1,993.00	\$0.00	-100.00%
08	0807 2	2080714 CD106A	Christmas / Gala Night - Grant Funded	\$0.00	\$0.00	\$0.00	\$0.00	\$0.00	
80	0807 2	2080714 CD109	Cd Equipment Replacement	\$1,000.00	\$0.00	\$1,000.00	\$83.00	\$28.14	-66.10%
80	0807 2	2080714 CD116	International Food Festival	\$5,000.00	\$0.00	\$5,000.00	\$416.00	\$0.00	-100.00%
08	0807 2	2080714 CD116A	International Food Festival - Grant Funded	\$2,500.00	\$0.00	\$2,500.00	\$208.00	\$0.00	-100.00%
80	0807 2	2080714 CD123	Early Years Program	\$500.00	\$0.00	\$500.00	\$42.00	\$0.00	-100.00%
80	0807 2	2080714 CD126	Remembrance Day & Long Tan Day	\$1,600.00	\$0.00	\$1,600.00	\$133.00	\$0.00	-100.00%
80	0807 2	2080714 CD136	Merredin Show	\$2,000.00	\$0.00	\$2,000.00	\$167.00	\$0.00	-100.00%
Ope	rating Expend	diture Total		\$61,600.00	\$0.00	\$61,600.00	\$5,133.00	\$28.14	
80	0807 3	3080710	WELFARE - Youth Grants						
80	0807 3	3080710 CYI147	Naidoc Week	\$0.00	\$0.00	\$0.00	\$0.00	\$0.00	
80	0807 3	3080711	WELFARE - Community Development Grants						
80	0807 3	3080711 CDI103	Anzac Day - Grant Funding	-\$2,500.00	\$0.00	-\$2,500.00	-\$209.00	\$0.00	-100.00%
80	0807 3	3080711 CDI104	Australia Day - Grant Funding	-\$3,000.00	\$0.00	-\$3,000.00	-\$251.00	\$0.00	-100.00%
80	0807 3	3080711 CDI106	Christmas / Gala Night - Grant Funding	-\$2,500.00	\$0.00	-\$2,500.00	-\$209.00	\$0.00	-100.00%
80	0807 3	3080711 CDI116	International Food Festival - Grant Funding	-\$2,500.00	\$0.00	-\$2,500.00	-\$209.00	\$0.00	-100.00%
Ope	rating Incom	e Total		-\$10,500.00	\$0.00	-\$10,500.00	-\$878.00	\$0.00	
Oth	er Welfare To	tal		\$51,100.00	\$0.00	\$51,100.00	\$4,255.00	\$28.14	
Edu	cation & Wel	fare Total		\$203,190.00	\$0.00	\$203,190.00	\$20,154.00	\$37,734.50	
09	0902 2	2090288	OTH HOUSE - Building Operations						
09	0902 2	2090288 BO030	House 16 Dobson Way - Building Operations	\$6,950.00	\$0.00	\$6,950.00	\$579.00	\$918.00	58.55%
09	0902 2	2090288 BO031	House 5 Dobson Way - Building Operations	\$4,850.00	\$0.00	\$4,850.00	\$405.00	\$0.00	-100.00%
09	0902 2	2090288 BO032	House 9 Cummings Cresent - Building Operations	\$5,250.00	\$0.00	\$5,250.00	\$438.00	\$918.00	109.59%
09	0902 2	2090288 BO033	House 13 Cummings Cresent - Building Operations	\$5,250.00	\$0.00	\$5,250.00	\$438.00	\$918.00	109.59%
09	0902 2	2090288 BO034	House 17 Cummings Cresent - Building Operations	\$4,000.00	\$0.00	\$4,000.00	\$334.00	\$1,088.91	226.02%
09	0902 2	2090288 BO035	House 4 Cohn Street - Building Operations	\$5,250.00	\$0.00	\$5,250.00	\$438.00	\$918.00	109.59%
09	0902 2	2090288 BO036	House 10 Cohn Street - Building Operations	\$3,550.00	\$0.00	\$3,550.00	\$296.00	\$719.58	143.10%
09	0902 2	2090288 BO037	House 69A Coronation Street - Building Operations	\$2,700.00	\$0.00	\$2,700.00	\$224.00	\$0.00	-100.00%
09	0902 2	2090288 BO038	House 69B Coronation Street - Building Operations	\$2,700.00	\$0.00	\$2,700.00	\$224.00	\$0.00	-100.00%

09	0902 2	2090288 BO039	House 15A Carrington Way - Building Operations	\$4,600.00	\$0.00	\$4,600.00	\$383.00	\$918.00	139.69%
09	0902 2	2090288 BO040	House 15B Carrington Way - Building Operations	\$3,900.00	\$0.00	\$3,900.00	\$324.00	\$0.00	-100.00%
09	0902 2	2090288 BO041	House 7 King Street - Building Operations	\$5,900.00	\$0.00	\$5,900.00	\$492.00	\$918.00	86.59%
09	0902 2	2090288 BO042	House 44 Jackson Way - Building Operations	\$2,450.00	\$0.00	\$2,450.00	\$204.00	\$0.00	-100.00%
09	0902 2	2090288 BO043	House 51 French Street - Building Operations	\$2,450.00	\$0.00	\$2,450.00	\$204.00	\$0.00	-100.00%
09	0902 2	2090288 BO044	House 56 Kitchener Road - Building Operations	\$4,850.00	\$0.00	\$4,850.00	\$404.00	\$918.00	127.23%
09	0902 2	2090288 BO050	Cummings Unit #1 - Building Operations	\$700.00	\$0.00	\$700.00	\$58.00	\$0.00	-100.00%
09	0902 2	2090288 BO051	Cummings Unit # 2 - Building Operations	\$700.00	\$0.00	\$700.00	\$58.00	\$0.00	-100.00%
09	0902 2	2090288 BO052	Cummings Unit # 3 - Building Operations	\$700.00	\$0.00	\$700.00	\$58.00	\$0.00	-100.00%
09	0902 2	2090288 BO053	Cummings Unit # 4 - Building Operations	\$700.00	\$0.00	\$700.00	\$58.00	\$0.00	-100.00%
09	0902 2	2090288 BO054	Cummings Unit # 5 - Building Operations	\$700.00	\$0.00	\$700.00	\$58.00	\$0.00	-100.00%
09	0902 2	2090288 BO055	Cummings Units Common Area - Building Operations	\$2,750.00	\$0.00	\$2,750.00	\$229.00	\$0.00	-100.00%
09	0902 2	2090288 BO056	Other Housing Expenses	\$0.00	\$0.00	\$0.00	\$0.00	\$0.00	
09	0902 2	2090289	OTH HOUSE - Building Maintenance						
09	0902 2	2090289 BM030	House 16 Dobson Way - Building Maintenance	\$6,425.00	\$0.00	\$6,425.00	\$536.00	\$542.33	1.18%
09	0902 2	2090289 BM031	House 5 Dobson Way - Building Maintenance	\$5,225.00	\$0.00	\$5,225.00	\$435.00	\$170.06	-60.91%
09	0902 2	2090289 BM032	House 9 Cummings Cresent - Building Maintenance	\$5,000.00	\$0.00	\$5,000.00	\$416.00	\$0.00	-100.00%
09	0902 2	2090289 BM033	House 13 Cummings Cresent - Building Maintenance	\$3,250.00	\$0.00	\$3,250.00	\$271.00	\$605.98	123.61%
09	0902 2	2090289 BM034	House 17 Cummings Cresent - Building Maintenance	\$3,000.00	\$0.00	\$3,000.00	\$250.00	\$0.00	-100.00%
09	0902 2	2090289 BM035	House 4 Cohn Street - Building Maintenance	\$5,000.00	\$0.00	\$5,000.00	\$416.00	\$0.00	-100.00%
09	0902 2	2090289 BM036	House 10 Cohn Street - Building Maintenance	\$6,500.00	\$0.00	\$6,500.00	\$542.00	\$0.00	-100.00%
09	0902 2	2090289 BM037	House 69A Coronation Street - Building Maintenance	\$7,800.00	\$0.00	\$7,800.00	\$650.00	\$0.00	-100.00%
09	0902 2	2090289 BM038	House 69B Coronation Street - Building Maintenance	\$12,500.00	\$0.00	\$12,500.00	\$1,042.00	\$0.00	-100.00%
09	0902 2	2090289 BM039	House 15A Carrington Way - Building Maintenance	\$2,500.00	\$0.00	\$2,500.00	\$208.00	\$0.00	-100.00%
09	0902 2	2090289 BM040	House 15B Carrington Way - Building Maintenance	\$2,500.00	\$0.00	\$2,500.00	\$208.00	\$0.00	-100.00%
09	0902 2	2090289 BM041	House 7 King Street - Building Maintenance	\$5,400.00	\$0.00	\$5,400.00	\$450.00	\$0.00	-100.00%
09	0902 2	2090289 BM042	House 44 Jackson Way - Building Maintenance	\$8,000.00	\$0.00	\$8,000.00	\$667.00	\$297.61	-55.38%
09	0902 2	2090289 BM043	House 51 French Street - Building Maintenance	\$4,000.00	\$0.00	\$4,000.00	\$333.00	\$0.00	-100.00%
09	0902 2	2090289 BM044	House 56 Kitchener Road - Building Maintenance	\$14,750.00	\$0.00	\$14,750.00	\$1,230.00	\$0.00	-100.00%
09	0902 2	2090289 W0245	Housing Maintenance	\$20,000.00	\$0.00	\$20,000.00	\$1,667.00	\$0.00	-100.00%
09	0902 2	2090292	OTH HOUSE - Depreciation	\$167,300.00	\$0.00	\$167,300.00	\$14,209.00	\$0.00	-100.00%
09	0902 2	2090299	OTH HOUSE - Administration Allocated	\$104,000.00	\$0.00	\$104,000.00	\$11,981.00	\$6,868.71	-42.67%
	rating Expen			\$454,050.00	\$0.00	\$454,050.00	\$41,417.00	\$16,719.18	
09	0902 3	3090201	OTH HOUSE - Shire Housing Rental Reimbursements	-\$37,800.00	\$0.00	-\$37,800.00	-\$3,150.00	-\$2,040.00	-35.24%
09	0902 3	3090235	OTH HOUSE - Other Income	\$0.00	\$0.00	\$0.00	\$0.00	\$0.00	
	rating Incom			-\$37,800.00	\$0.00	-\$37,800.00	-\$3,150.00	-\$2,040.00	
09	0902 4	4090210	OTH HOUSE - Building (Capital)	, , , , , , , , , , , , , , , , , , , ,		, , , , , , , , , , , , , , , , , , , ,	, , , , , , , ,	, ,,	
09	0902 4	4090210 BC030	House 16 Dobson Way - Building (Capital)	\$0.00	\$0.00	\$0.00	\$0.00	\$0.00	
09	0902 4	4090210 BC032	House 9 Cummings Cresent - Building (Capital)	\$0.00	\$0.00	\$0.00	\$0.00	\$0.00	
09	0902 4	4090210 BC033	House 13 Cummings Cresent - Building (Capital)	\$0.00	\$0.00	\$0.00	\$0.00	\$0.00	
09	0902 4	4090210 BC036	House 10 Cohn Street - Building (Capital)	\$0.00	\$0.00	\$0.00	\$0.00	\$0.00	
			== == == == == == == == == == ==	70.00	Ψ0.00	75.50	Ψ0.00	Ţ 3.30	

09	0902 4	4090210 BC035	House 4 Cohn Street - Building (Capital)	\$0.00	\$0.00	\$0.00	\$0.00	\$0.00	
09	0902 4	4090210 BC048	Future Housing	\$0.00	\$0.00	\$0.00	\$0.00	\$0.00	
09	0902 4	4090211 BC048	OTH HOUSING - Land (Capital)	\$0.00	\$0.00	\$0.00	\$0.00	\$0.00	
	tal Expenditu		· · · · · · · · · · · · · · · · · · ·	\$0.00	\$0.00	\$0.00	\$0.00	\$0.00	
•	er Housing To			\$416,250.00	\$0.00	\$416,250.00	\$38,267.00	\$14,679.18	
09	0903 2	2090389	COM HOUSE - Building Maintenance	. ,	·		. ,	. ,	
09	0903 2	2090389 BM050	Cummings Unit # 1 - Building Maintenance	\$1,000.00	\$0.00	\$1,000.00	\$84.00	\$65.00	-22.62%
09	0903 2	2090389 BM051	Cummings Unit # 2 - Building Maintenance	\$1,000.00	\$0.00	\$1,000.00	\$84.00	\$65.00	-22.62%
09	0903 2	2090389 BM052	Cummings Unit # 3 - Building Maintenance	\$1,000.00	\$0.00	\$1,000.00	\$84.00	\$0.00	-100.00%
09	0903 2	2090389 BM053	Cummings Unit # 4 - Building Maintenance	\$1,000.00	\$0.00	\$1,000.00	\$84.00	\$65.00	-22.62%
09	0903 2	2090389 BM054	Cummings Unit # 5 - Building Maintenance	\$1,000.00	\$0.00	\$1,000.00	\$84.00	\$666.25	693.15%
09	0903 2	2090389 BM055	Cummings Units Common Area - Building Maintenance	\$4,150.00	\$0.00	\$4,150.00	\$347.00	\$4,560.00	1214.12%
Ope	rating Expen	diture Total		\$9,150.00	\$0.00	\$9,150.00	\$767.00	\$5,421.25	
09	0903 3	3090301	COM HOUSE - Cummings Rental Reimbursements	-\$8,600.00	\$0.00	-\$8,600.00	-\$717.00	-\$1,938.60	170.38%
Ope	rating Incom	e Total		-\$8,600.00	\$0.00	-\$8,600.00	-\$717.00	-\$1,938.60	
Com	munity Hous	sing Total		\$550.00	\$0.00	\$550.00	\$50.00	\$3,482.65	
Hou	sing Total			\$416,800.00	\$0.00	\$416,800.00	\$38,317.00	\$18,161.83	
10	1001 2	2100111	SAN - Waste Collection	\$405,000.00	\$0.00	\$405,000.00	\$33,750.00	\$16,806.63	-50.20%
10	1001 2	2100113	SAN - Waste Recycling	\$125,000.00	\$0.00	\$125,000.00	\$10,417.00	\$4,320.08	-58.53%
10	1001 2	2100117	SAN - General Tip Maintenance						
10	1001 2	2100117 W0075	Merredin Landfill Site	\$596,200.00	\$0.00	\$596,200.00	\$49,683.00	\$34,788.43	-29.98%
10	1001 2	2100117 W0076	Muntagin Landfill Site	\$3,000.00	\$0.00	\$3,000.00	\$250.00	\$0.00	-100.00%
10	1001 2	2100187	SAN - Other Expenses	\$28,000.00	\$0.00	\$28,000.00	\$2,333.00	\$0.00	-100.00%
10	1001 2	2100188	SAN - Building Operations	\$5,700.00	\$0.00	\$5,700.00	\$475.00	\$0.00	-100.00%
10	1001 2	2100192	SAN - Depreciation	\$40,600.00	\$0.00	\$40,600.00	\$3,448.00	\$0.00	-100.00%
10	1001 2	2100199	SAN - Administration Allocated	\$156,000.00	\$0.00	\$156,000.00	\$13,000.00	\$10,303.07	-20.75%
Ope	rating Expen	diture Total		\$1,359,500.00	\$0.00	\$1,359,500.00	\$113,356.00	\$66,218.21	
10	1001 3	3100100	SAN - Contributions & Donations	-\$97,500.00	\$0.00	-\$97,500.00	-\$8,125.00	\$0.00	-100.00%
10	1001 3	3100110	SAN - Grants	\$0.00	\$0.00	\$0.00	\$0.00	\$0.00	
10	1001 3	3100120	SAN - Domestic Refuse Collection Charges	-\$350,800.00	\$0.00	-\$350,800.00	-\$29,233.00	\$0.00	-100.00%
10	1001 3	3100125	SAN - Domestic Recycling Service	-\$123,800.00	\$0.00	-\$123,800.00	-\$10,317.00	-\$5,504.90	-46.64%
10	1001 3	3100135	SAN - Other Income	-\$38,000.00	\$0.00	-\$38,000.00	-\$3,167.00	-\$562.27	-82.25%
Ope	rating Incom			-\$610,100.00	\$0.00	-\$610,100.00	-\$50,842.00	-\$6,067.17	
10	1001 4	4100110	SAN - Building (Capital)						
10	1001 4	4100110 LC041	Merredin Landfill - Tip Shop	\$9,200.00	\$0.00	\$9,200.00	\$767.00	\$0.00	-100.00%
10	1001 4	4100180 LC002	E-Waste Recycling & Re-Use Facility	\$0.00	\$0.00	\$0.00	\$0.00	\$0.00	
•	tal Expenditu			\$9,200.00	\$0.00	\$9,200.00	\$767.00	\$0.00	-\$1.00
	tation - Gene		6514 B 111 (6 11 I)	\$758,600.00	\$0.00	\$758,600.00	\$63,281.00	\$60,151.04	
10	1003 4	4100310	SEW - Building (Capital)	\$556,000.00	\$0.00	\$0.00	\$0.00	\$0.00	40.0-
	tal Expenditu			\$556,000.00	\$0.00	\$0.00	\$0.00	\$0.00	\$0.00
Sew	erage - Gene	rai i otai		\$228,600.00	\$0.00	\$228,600.00	\$19,114.00	\$39,024.33	

10	1004 2	2100411	STORM - Stormwater Drainage Maintenance	\$60,000.00	\$0.00	\$60,000.00	\$4,999.00	\$921.17	-81.57%
Ope	rating Expen	diture Total		\$60,000.00	\$0.00	\$60,000.00	\$4,999.00	\$921.17	
Urb	an Stormwat	er Drainage Total		\$60,000.00	\$0.00	\$60,000.00	\$4,999.00	\$921.17	
10	1005 2	2100550	ENVIRON - Contract Services	\$0.00	\$0.00	\$0.00	\$0.00	\$0.00	
10	1005 2	2100587	ENVIRON - Other Expenses						
10	1005 2	2100587 W0101	Ep General	\$3,600.00	\$0.00	\$3,600.00	\$299.00	\$0.00	-100.00%
10	1005 2	2100587 W0109	Ep Promoting Electric Vehicles Viability	\$400.00	\$0.00	\$400.00	\$33.00	\$0.00	-100.00%
10	1005 2	2100587 W0115	Ep Skeleton Weed	\$1,600.00	\$0.00	\$1,600.00	\$134.00	\$0.00	-100.00%
10	1005 2	2100592	Ep Skeleton Weed	\$800.00	\$0.00	\$800.00	\$67.00	\$0.00	-100.00%
10	1005 2	2100599	ENVIRON - Administration Allocated	\$78,000.00	\$0.00	\$78,000.00	\$6,500.00	\$5,151.53	-20.75%
Ope	rating Expen	diture Total		\$84,400.00	\$0.00	\$84,400.00	\$7,033.00	\$5,151.53	
10	1005 3	3100510	ENVIRON - Grants	\$0.00	\$0.00	\$0.00	\$0.00	\$0.00	
Ope	rating Incom	e Total		\$0.00	\$0.00	\$0.00	\$0.00	\$0.00	
10	1005 4	4100590	ENVIRON - Infrastructure Other (Capital)	\$0.00	\$0.00	\$0.00	\$0.00	\$0.00	
Сар	ital Expendit	ure Total		\$0.00	\$0.00	\$0.00	\$0.00	\$0.00	\$0.00
Prof	ection Of Th	e Environment Total		\$84,400.00	\$0.00	\$84,400.00	\$7,033.00	\$5,151.53	
10	1006 2	2100600	PLAN - Employee Costs	\$32,200.00	\$0.00	\$32,200.00	\$2,684.00	\$2,081.94	-22.43%
10	1006 2	2100610	PLAN - Motor Vehicle Expenses	\$5,000.00	\$0.00	\$5,000.00	\$417.00	\$0.00	-100.00%
10	1006 2	2100652	PLAN - Consultants	\$25,000.00	\$0.00	\$25,000.00	\$2,083.00	\$0.00	-100.00%
10	1006 2	2100687	PLAN - Other Expenses	\$5,000.00	\$0.00	\$5,000.00	\$417.00	\$0.00	-100.00%
10	1006 2	2100699	PLAN - Administration Allocated	\$104,000.00	\$0.00	\$104,000.00	\$11,981.00	\$6,868.71	-42.67%
Ope	rating Expen	diture Total		\$171,200.00	\$0.00	\$171,200.00	\$17,582.00	\$8,950.65	
10	1006 3	3100620	PLAN - Planning Application Fees	-\$20,000.00	\$0.00	-\$20,000.00	-\$1,667.00	-\$1,061.00	-36.35%
10	1006 3	3100635	PLAN - Other Income	-\$600.00	\$0.00	-\$600.00	-\$50.00	\$0.00	-100.00%
Ope	rating Incom	e Total		-\$20,600.00	\$0.00	-\$20,600.00	-\$1,717.00	-\$1,061.00	
Tow	n Planning &	Regional Developm	ent Total	\$150,600.00	\$0.00	\$150,600.00	\$15,865.00	\$7,889.65	
10	1007 2	2100711	COM AMEN - Cemetery Burials	\$17,000.00	\$0.00	\$17,000.00	\$1,417.00	\$1,387.26	-2.10%
10	1007 2	2100788	COM AMEN - Public Conveniences Operations						
10	1007 2	2100788 BO060	Public Cons Barrack Street - Building Operations	\$17,050.00	\$0.00	\$17,050.00	\$1,422.00	\$1,553.02	9.21%
10	1007 2	2100788 BO061	Public Cons Apex Park - Building Operations	\$17,050.00	\$0.00	\$17,050.00	\$1,422.00	\$0.00	-100.00%
10	1007 2	2100789	COM AMEN - Public Conveniences Maintenance						
10	1007 2	2100789 BM060	Public Cons Barrack Street - Building Maintenance	\$10,000.00	\$0.00	\$10,000.00	\$833.00	\$2,987.60	258.66%
10	1007 2	2100789 BM061	Public Cons Apex Park - Building Maintenance	\$10,000.00	\$0.00	\$10,000.00	\$833.00	\$0.00	-100.00%
10	1007 2	2100792	COM AMEN - Depreciation	\$27,500.00	\$0.00	\$27,500.00	\$2,336.00	\$0.00	-100.00%
10	1007 2	2100799	COM AMEN - Administration Allocated	\$78,000.00	\$0.00	\$78,000.00	\$8,986.00	\$5,151.53	-42.67%
Ope	rating Expen	diture Total		\$176,600.00	\$0.00	\$176,600.00	\$17,249.00	\$11,079.41	
10	1007 3	3100720	COM AMEN - Cemetery Fees (Burial)	-\$13,000.00	\$0.00	-\$13,000.00	-\$1,083.00	-\$1,589.54	46.77%
10	1007 3	3100721	COM AMEN - Cemetery Fees (Niche Wall & Rose Garden)	\$0.00	\$0.00	\$0.00	\$0.00	\$0.00	
10	1007 3	3100722	COM AMEN - Cemetery Fees (Monuments)	-\$400.00	\$0.00	-\$400.00	-\$33.00	\$0.00	-100.00%
Ope	rating Incom	e Total		-\$13,400.00	\$0.00	-\$13,400.00	-\$1,116.00	-\$1,589.54	
10	1007 4	4100770	COM AMEN - Infrastructure Parks & Ovals (Capital)						

Other Community Amenities Total         \$163,200.00         \$0.00         \$163,200.00         \$163,200.00         \$9,489.87           Community Amenities Total         \$1,772,800.00         \$0.00         \$1,216,800.00         \$10,311.00         \$83,603.26           11         1101         2         2110187         HALLS - Other Expenses         S0.00         \$0.00	10	1007 4	4100770 CC001	Merredin Cemetery Fencing	\$0.00	\$0.00	\$0.00	\$0.00	\$0.00	
Community Amenities Total   Total   Family Amenities Total   Family Amenities Total   Total   Family Amenities Total		•			\$0.00	\$0.00	\$0.00	\$0.00	\$0.00	
11       1101       2       2110187       HALLS - Other Expenses         11       1101       2       2110187       W0100       Art Collection Mtce       \$0.00       \$0.00       \$0.00       \$0.00       \$0.00       \$0.00         11       1101       2       2110188       HALLS - Town Halls and Public Bldg Operations       \$5,800.00       \$0.00       \$5,800.00       \$483.00       \$0.00       -100.00         11       1101       2       2110188       B0005       Old Administration Building Operations       \$5,800.00       \$0.00       \$5,800.00       \$483.00       \$0.00       -100.00         11       1101       2       2110188       B0006       Womens Rest Centre - Building Operations       \$900.00       \$0.00       \$90.00       \$75.00       \$0.00       -100.00         11       1101       2       2110188       B0007       Old Town Hall - Building Operations       \$1,000.00       \$0.00       \$2,700.00       \$225.00       \$0.00       -100.00         11       1101       2       2110188       B0007       Old Town Hall - Building Operations       \$1,000.00       \$0.00       \$1,000.00       \$225.00       \$0.00       \$0.00       \$100.00         11       1101       2 <th< td=""><td></td><td></td><td></td><td></td><td></td><td>•</td><td>• •</td><td></td><td></td><td></td></th<>						•	• •			
11         1101         2         2110187         W0100         Art Collection Mtce         \$0.00         \$0.00         \$0.00         \$0.00         \$0.00           11         1101         2         2110188         HALLS - Town Halls and Public Bldg Operations         \$5,800.00         \$0.00         \$5,800.00         \$483.00         \$0.00         -100.00           11         1101         2         2110188         BO005         Old Administration Building Operations         \$5,800.00         \$0.00         \$5,800.00         \$483.00         \$0.00         -100.00           11         1101         2         2110188         BO006         Womens Rest Centre - Building Operations         \$900.00         \$0.00         \$900.00         \$75.00         \$0.00         -100.00           11         1101         2         2110188         BO007         Old Town Hall - Building Operations         \$2,700.00         \$0.00         \$2,700.00         \$225.00         \$0.00         -100.00           11         1101         2         2110188         BO008         Army Cadets Building Operations         \$1,000.00         \$0.00         \$1,000.00         \$83.00         \$0.00         \$100.00           11         1101         2         2110188         BO011		•			\$1,772,800.00	\$0.00	\$1,216,800.00	\$107,311.00	\$83,603.26	
11       1101 2       2 2110188       HALLS - Town Halls and Public Bldg Operations       \$5,800.00       \$0.00       \$5,800.00       \$483.00       \$0.00       -100.00         11       1101 2       2 2110188 B0005       Old Administration Building - Building Operations       \$5,800.00       \$0.00       \$5,800.00       \$483.00       \$0.00       -100.00         11       1101 2       2 2110188 B0006       Womens Rest Centre - Building Operations       \$900.00       \$0.00       \$900.00       \$75.00       \$0.00       -100.00         11       1101 2       2 2110188 B0007       Old Town Hall - Building Operations       \$2,700.00       \$0.00       \$2,700.00       \$225.00       \$0.00       -100.00         11       1101 2       2 2110188 B0008       Army Cadets Building Operations       \$1,000.00       \$0.00       \$1,000.00       \$83.00       \$0.00       -100.00         11       1101 2       2 2110188 B0009       Senior Citizens Centres - Building Operations       \$3,150.00       \$0.00       \$3,150.00       \$263.00       \$0.00       \$0.00       \$42.00       \$0.00       \$0.00       \$0.00       \$42.00       \$0.00       \$0.00       \$0.00       \$1,550.00       \$1,550.00       \$1,550.00       \$1,250.00       \$1,250.00       \$1,250.00       \$1,250.00				·	40.00	40.00	4	40.00	4	
11       1101 1 2       2110188 BO005       Old Administration Building - Building Operations       \$5,800.00       \$0.00       \$5,800.00       \$483.00       \$0.00       -100.00         11       1101 1 2       2110188 BO006       Womens Rest Centre - Building Operations       \$900.00       \$0.00       \$900.00       \$75.00       \$0.00       -100.00         11       1101 2       2110188 BO007       Old Town Hall - Building Operations       \$2,700.00       \$0.00       \$2,700.00       \$225.00       \$0.00       -100.00         11       1101 2       2110188 BO008       Army Cadets Building - Building Operations       \$1,000.00       \$0.00       \$1,000.00       \$83.00       \$0.00       -100.00         11       1101 2       2110188 BO009       Senior Citizens Centres - Building Operations       \$3,150.00       \$0.00       \$3,150.00       \$263.00       \$0.00       -100.00         11       1101 2       2110188 BO011       One Night Shelter - Building Operations       \$500.00       \$0.00       \$500.00       \$42.00       \$0.00       -100.00         11       1101 2       2110188 BO013       Throssel Street (Playgroup) - Building Operations       \$1,550.00       \$0.00       \$500.00       \$500.00       \$0.00       -100.00         11       1101 2					\$0.00	\$0.00	\$0.00	\$0.00	\$0.00	
11       1101 2       2110188 BO006       Womens Rest Centre - Building Operations       \$900.00       \$0.00       \$900.00       \$75.00       \$0.00       -100.00         11       1101 2       2110188 BO007       Old Town Hall - Building Operations       \$2,700.00       \$0.00       \$2,700.00       \$225.00       \$0.00       -100.00         11       1101 2       2110188 BO008       Army Cadets Building Operations       \$1,000.00       \$0.00       \$1,000.00       \$83.00       \$0.00       -100.00         11       1101 2       2110188 BO009       Senior Citizens Centres - Building Operations       \$3,150.00       \$0.00       \$3,150.00       \$263.00       \$0.00       -100.00         11       1101 2       2110188 BO011       One Night Shelter - Building Operations       \$500.00       \$0.00       \$500.00       \$42.00       \$0.00       -100.00         11       1101 2       2110188 BO012       Fine Arts Society (Old Lib Building) - Building Operations       \$1,550.00       \$0.00       \$1,550.00       \$129.00       \$0.00       -100.00         11       1101 2       2110188 BO013       Throssel Street (Playgroup) - Building Operations       \$600.00       \$0.00       \$0.00       \$50.00       \$16.00       \$0.00       -100.00         11       11				<b>.</b>	4					
11       1101       2       2110188       BO007       Old Town Hall - Building Operations       \$2,700.00       \$0.00       \$2,700.00       \$225.00       \$0.00       -100.00         11       1101       2       2110188       BO008       Army Cadets Building - Building Operations       \$1,000.00       \$0.00       \$1,000.00       \$83.00       \$0.00       -100.00         11       1101       2       2110188       BO009       Senior Citizens Centres - Building Operations       \$3,150.00       \$0.00       \$3,150.00       \$263.00       \$0.00       -100.00         11       1101       2       2110188       BO011       One Night Shelter - Building Operations       \$500.00       \$0.00       \$500.00       \$42.00       \$0.00       -100.00         11       1101       2       2110188       BO012       Fine Arts Society (Old Lib Building) - Building Operations       \$1,550.00       \$0.00       \$1,550.00       \$129.00       \$0.00       -100.00         11       1101       2       2110188       BO013       Throssel Street (Playgroup) - Building Operations       \$600.00       \$0.00       \$50.00       \$50.00       \$0.00       \$0.00       \$0.00       \$0.00       \$0.00       \$0.00       \$0.00       \$0.00       \$0.00       \$								•	•	-100.00%
11       1101 2       2110188 BO008       Army Cadets Building - Building Operations       \$1,000.00       \$0.00       \$1,000.00       \$83.00       \$0.00       -100.00         11       1101 2       2110188 BO009       Senior Citizens Centres - Building Operations       \$3,150.00       \$0.00       \$3,150.00       \$263.00       \$0.00       -100.00         11       1101 2       2110188 BO011       One Night Shelter - Building Operations       \$500.00       \$0.00       \$500.00       \$42.00       \$0.00       -100.00         11       1101 2       2110188 BO012       Fine Arts Society (Old Lib Building) - Building Operations       \$1,550.00       \$0.00       \$1,550.00       \$129.00       \$0.00       -100.00         11       1101 2       2110188 BO013       Throssel Street (Playgroup) - Building Operations       \$600.00       \$0.00       \$600.00       \$50.00       \$0.00       -100.00         11       1101 2       2110188 BO083       Nmpc Room 9 Community Room, (Old School Library) - Bui       \$200.00       \$0.00       \$950.00       \$79.00       \$0.00       -100.00         11       1101 2       2110188 BO084       Nmps Playgroup - Building Operations       \$950.00       \$0.00       \$950.00       \$79.00       \$0.00       -100.00         11       1				5 .	•	· ·	· ·		•	-100.00%
11       1101 2       2110188 BO009       Senior Citizens Centres - Building Operations       \$3,150.00       \$0.00       \$3,150.00       \$263.00       \$0.00       -100.00         11       1101 2       2110188 BO011       One Night Shelter - Building Operations       \$500.00       \$0.00       \$500.00       \$42.00       \$0.00       -100.00         11       1101 2       2110188 BO012       Fine Arts Society (Old Lib Building) - Building Operations       \$1,550.00       \$0.00       \$1,550.00       \$129.00       \$0.00       -100.00         11       1101 2       2110188 BO013       Throssel Street (Playgroup) - Building Operations       \$600.00       \$0.00       \$600.00       \$50.00       \$0.00       -100.00         11       1101 2       2110188 BO083       Nmpc Room 9 Community Room, (Old School Library) - Building Operations       \$950.00       \$0.00       \$950.00       \$16.00       \$0.00       -100.00         11       1101 2       2110188 BO084       Nmps Playgroup - Building Operations       \$950.00       \$0.00       \$950.00       \$79.00       \$0.00       -100.00         11       1101 2       2110188 BO085       Lutheran Church       \$600.00       \$0.00       \$0.00       \$50.00       \$0.00       -100.00	11			÷ .	. ,	•				-100.00%
11       1101 2       2110188 BO011       One Night Shelter - Building Operations       \$500.00       \$0.00       \$500.00       \$42.00       \$0.00       -100.00         11       1101 2       2110188 BO012       Fine Arts Society (Old Lib Building) - Building Operations       \$1,550.00       \$0.00       \$1,550.00       \$129.00       \$0.00       -100.00         11       1101 2       2110188 BO013       Throssel Street (Playgroup) - Building Operations       \$600.00       \$0.00       \$600.00       \$50.00       \$50.00       \$0.00       -100.00         11       1101 2       2110188 BO083       Nmpc Room 9 Community Room, (Old School Library) - Bui       \$200.00       \$0.00       \$200.00       \$16.00       \$0.00       -100.00         11       1101 2       2110188 BO084       Nmps Playgroup - Building Operations       \$950.00       \$0.00       \$950.00       \$79.00       \$0.00       -100.00         11       1101 2       2110188 BO085       Lutheran Church       \$600.00       \$0.00       \$0.00       \$50.00       \$0.00       -100.00	11			Army Cadets Building - Building Operations						-100.00%
11       1101 2       2110188 BO012       Fine Arts Society (Old Lib Building) - Building Operations       \$1,550.00       \$0.00       \$1,550.00       \$129.00       \$0.00       -100.00         11       1101 2       2110188 BO013       Throssel Street (Playgroup) - Building Operations       \$600.00       \$0.00       \$600.00       \$50.00       \$50.00       -100.00         11       1101 2       2110188 BO083       Nmpc Room 9 Community Room, (Old School Library) - Building Operations       \$200.00       \$0.00       \$200.00       \$16.00       \$0.00       -100.00         11       1101 2       2110188 BO084       Nmps Playgroup - Building Operations       \$950.00       \$0.00       \$950.00       \$79.00       \$0.00       -100.00         11       1101 2       2110188 BO085       Lutheran Church       \$600.00       \$0.00       \$0.00       \$50.00       \$0.00       \$0.00       -100.00	11	1101 2	2110188 BO009	Senior Citizens Centres - Building Operations	\$3,150.00	\$0.00	\$3,150.00	\$263.00	\$0.00	-100.00%
11       1101 2       2110188 BO013       Throssel Street (Playgroup) - Building Operations       \$600.00       \$0.00       \$600.00       \$50.00       \$0.00       -100.00         11       1101 2       2110188 BO083       Nmpc Room 9 Community Room, (Old School Library) - Buil       \$200.00       \$0.00       \$200.00       \$16.00       \$0.00       -100.00         11       1101 2       2110188 BO084       Nmps Playgroup - Building Operations       \$950.00       \$0.00       \$950.00       \$79.00       \$0.00       -100.00         11       1101 2       2110188 BO085       Lutheran Church       \$600.00       \$0.00       \$600.00       \$50.00       \$50.00       \$0.00       -100.00	11	1101 2	2110188 BO011	One Night Shelter - Building Operations	•	\$0.00	•	· ·	· ·	-100.00%
11       1101 2       2110188 BO083       Nmpc Room 9 Community Room, (Old School Library) - Bui       \$200.00       \$0.00       \$200.00       \$16.00       \$0.00       -100.00         11       1101 2       2110188 BO084       Nmps Playgroup - Building Operations       \$950.00       \$0.00       \$950.00       \$79.00       \$0.00       -100.00         11       1101 2       2110188 BO085       Lutheran Church       \$600.00       \$0.00       \$0.00       \$50.00       \$50.00       \$0.00       -100.00	11	1101 2	2110188 BO012	Fine Arts Society (Old Lib Building) - Building Operations	\$1,550.00	\$0.00	\$1,550.00	\$129.00	\$0.00	-100.00%
11       1101 2       2110188 BO084       Nmps Playgroup - Building Operations       \$950.00       \$0.00       \$950.00       \$79.00       \$0.00       -100.00         11       1101 2       2110188 BO085       Lutheran Church       \$600.00       \$0.00       \$600.00       \$50.00       \$50.00       \$0.00       -100.00	11	1101 2	2110188 BO013	Throssel Street (Playgroup) - Building Operations	\$600.00	\$0.00	\$600.00	\$50.00	\$0.00	-100.00%
11 1101 2 2110188 BO085 Lutheran Church \$600.00 \$0.00 \$600.00 \$50.00 \$0.00 -100.00	11	1101 2	2110188 BO083	Nmpc Room 9 Community Room, (Old School Library) - Bui	\$200.00	\$0.00	\$200.00	\$16.00	\$0.00	-100.00%
	11	1101 2	2110188 BO084	Nmps Playgroup - Building Operations	\$950.00	\$0.00	\$950.00	\$79.00	\$0.00	-100.00%
11 1101 2 2110189 HALLS - Town Halls and Public Bldg Maintenance	11	1101 2	2110188 BO085	Lutheran Church	\$600.00	\$0.00	\$600.00	\$50.00	\$0.00	-100.00%
the state of the s	11	1101 2	2110189	HALLS - Town Halls and Public Bldg Maintenance						
11 1101 2 2110189 BM005 Old Administration Building - Building Maintenance \$9,500.00 \$0.00 \$9,500.00 \$791.00 \$0.00 -100.00	11	1101 2	2110189 BM005	Old Administration Building - Building Maintenance	\$9,500.00	\$0.00	\$9,500.00	\$791.00	\$0.00	-100.00%
11 1101 2 2110189 BM006 Womens Rest Centre - Building Maintenance \$2,000.00 \$0.00 \$2,000.00 \$166.00 \$0.00 -100.00	11	1101 2	2110189 BM006	Womens Rest Centre - Building Maintenance	\$2,000.00	\$0.00	\$2,000.00	\$166.00	\$0.00	-100.00%
11 1101 2 2110189 BM007 Old Town Hall - Building Maintenance \$10,700.00 \$0.00 \$10,700.00 \$892.00 \$0.00 -100.00	11	1101 2	2110189 BM007	Old Town Hall - Building Maintenance	\$10,700.00	\$0.00	\$10,700.00	\$892.00	\$0.00	-100.00%
11 1101 2 2110189 BM008 Army Cadets Building - Building Maintenance \$2,000.00 \$0.00 \$2,000.00 \$167.00 \$0.00 -100.00	11	1101 2	2110189 BM008	Army Cadets Building - Building Maintenance	\$2,000.00	\$0.00	\$2,000.00	\$167.00	\$0.00	-100.00%
11 1101 2 2110189 BM009 Senior Citizens Centres - Building Maintenance \$6,000.00 \$0.00 \$6,000.00 \$500.00 \$0.00 -100.00	11	1101 2	2110189 BM009	Senior Citizens Centres - Building Maintenance	\$6,000.00	\$0.00	\$6,000.00	\$500.00	\$0.00	-100.00%
11 1101 2 2110189 BM010 Muntadgin Hall - Building Maintenance \$8,000.00 \$0.00 \$8,000.00 \$667.00 \$0.00 -100.00	11	1101 2	2110189 BM010	Muntadgin Hall - Building Maintenance	\$8,000.00	\$0.00	\$8,000.00	\$667.00	\$0.00	-100.00%
11 1101 2 2110189 BM011 One Night Shelter - Building Maintenance \$3,000.00 \$0.00 \$3,000.00 \$250.00 \$0.00 -100.00	11	1101 2	2110189 BM011	One Night Shelter - Building Maintenance	\$3,000.00	\$0.00	\$3,000.00	\$250.00	\$0.00	-100.00%
11 1101 2 2110189 BM012 Fine Arts Society (Old Lib Building) - Building Maintenance \$8,800.00 \$0.00 \$8,800.00 \$733.00 \$0.00 -100.00	11	1101 2	2110189 BM012	Fine Arts Society (Old Lib Building) - Building Maintenance	\$8,800.00	\$0.00	\$8,800.00	\$733.00	\$0.00	-100.00%
11 1101 2 2110189 BM015 Burracoppin Hall - Building Maintenance \$8,000.00 \$0.00 \$8,000.00 \$667.00 \$0.00 -100.00	11	1101 2	2110189 BM015	Burracoppin Hall - Building Maintenance	\$8,000.00	\$0.00	\$8,000.00	\$667.00	\$0.00	-100.00%
11 1101 2 2110189 BM079 Nmps Redevelopment - Building Maintenance \$750.00 \$0.00 \$750.00 \$63.00 \$0.00 -100.00	11	1101 2	2110189 BM079	Nmps Redevelopment - Building Maintenance	\$750.00	\$0.00	\$750.00	\$63.00	\$0.00	-100.00%
	11	1101 2	2110189 BM080		\$750.00	\$0.00	\$750.00	\$63.00	\$0.00	-100.00%
11 1101 2 2110189 BM081 Nmps Room 7 Meeting Room - Building Maintenance \$750.00 \$0.00 \$750.00 \$63.00 \$0.00 -100.00	11	1101 2	2110189 BM081	Nmps Room 7 Meeting Room - Building Maintenance	\$750.00	\$0.00	\$750.00	\$63.00	\$0.00	-100.00%
11 1101 2 2110189 BM082 Nmps Room 8 Wildflower Society Room - Building Mainter \$750.00 \$0.00 \$750.00 \$63.00 \$0.00 -100.00	11	1101 2	2110189 BM082	Nmps Room 8 Wildflower Society Room - Building Mainter	\$750.00	\$0.00	\$750.00	\$63.00	\$0.00	-100.00%
	11	1101 2	2110189 BM083	Nmps Room 9 Community Room, (Old School Library) - Bui	\$750.00	\$0.00				-100.00%
	11	1101 2	2110189 BM084			\$0.00	\$2,300.00	\$191.00	\$1,721.84	801.49%
	11	1101 2	2110189 BM085			· ·		•		241.27%
·	11			·						-100.00%
				-	·				•	-100.00%
				·						-42.67%
Operating Expenditure Total \$245,950.00 \$0.00 \$245,950.00 \$7,088.37						•		. ,	. ,	
11 1101 3 3110110 HALLS - Grants \$0.00 \$0.00 \$0.00 \$0.00 \$0.00				HALLS - Grants	• •	=				
							· ·	•		276.95%

11	1101 3	3110122	HALLS - Lease/Rental Income	-\$500.00	\$0.00	-\$500.00	-\$42.00	\$0.00	-100.00%
11	1101 3	3110135	HALLS - Other Income	-\$17,000.00	\$0.00	-\$17,000.00	-\$1,417.00	-\$2,220.26	56.69%
Ope	rating Incom	e Total		-\$22,000.00	\$0.00	-\$22,000.00	-\$1,834.00	-\$3,633.81	
11	1101 4	4110110	HALLS - Building (Capital)						
11	1101 4	4110110 BC005	Old Administration Building - Building (Capital)	\$10,000.00	\$0.00	\$10,000.00	\$833.00	\$0.00	-100.00%
11	1101 4	4110110 BC006	Womens Rest Centre - Building (Capital)	\$7,000.00	\$0.00	\$7,000.00	\$583.00	\$0.00	-100.00%
Cap	ital Expendit	ure Total		\$17,000.00	\$0.00	\$17,000.00	\$1,416.00	\$0.00	
Pub	lic Halls And	Civic Centres Total		\$233,950.00	\$0.00	\$233,950.00	\$22,118.00	\$3,454.56	
11	1102 2	2110200	SWIM AREAS - Employee Costs	\$194,700.00	\$0.00	\$194,700.00	\$16,225.00	-\$147.77	-100.91%
11	1102 2	2110201	SWIM AREAS - Unrecognisied Staff Liabilities	\$0.00	\$0.00	\$0.00	\$0.00	\$0.00	
11	1102 2	2110203	SWIM AREAS - Uniforms	\$400.00	\$0.00	\$400.00	\$33.00	\$0.00	-100.00%
11	1102 2	2110204	SWIM AREAS - Training & Conferences	\$2,000.00	\$0.00	\$2,000.00	\$167.00	\$0.00	-100.00%
11	1102 2	2110288	SWIM AREAS - Building Operations						
11	1102 2	2110288 BO020	Swimming Pool - Building Operations	\$54,800.00	\$0.00	\$54,800.00	\$4,566.00	-\$179.85	-103.94%
11	1102 2	2110289	SWIM AREAS - Building Maintenance						
11	1102 2	2110289 BM020	Swimming Pool - Building Maintenance	\$20,000.00	\$0.00	\$20,000.00	\$1,667.00	\$950.00	-43.01%
11	1102 2	2110292	SWIM AREAS - Depreciation	\$26,950.00	\$0.00	\$26,950.00	\$2,246.00	\$0.00	-100.00%
11	1102 2	2110299	SWIM AREAS - Administration Allocated	\$104,000.00	\$0.00	\$104,000.00	\$8,667.00	\$6,868.71	-20.75%
Ope	rating Expen	diture Total		\$402,850.00	\$0.00	\$402,850.00	\$33,571.00	\$7,491.09	
11	1102 3	3110220	SWIM AREAS - Admissions	-\$30,000.00	\$0.00	-\$30,000.00	-\$2,500.00	\$0.00	-100.00%
Ope	rating Incom	e Total		-\$30,000.00	\$0.00	-\$30,000.00	-\$2,500.00	\$0.00	
	•			1 7	7				
11	1102 4	4110290	SWIM AREAS - Infrastructure Other (Capital)	, ,	*****	, ,	. ,	•••	
	•	4110290	SWIM AREAS - Infrastructure Other (Capital)	\$0.00	\$0.00	\$0.00	\$0.00	\$0.00	\$0.00
Сар	1102 4 ital Expendit	4110290			·	\$0.00 \$372,850.00	\$0.00 \$31,071.00	\$0.00 \$7,491.09	\$0.00
Сар	1102 4 ital Expendito mming Areas 1103 2	4110290 ure Total	REC - Employee Costs	\$0.00	\$0.00	\$0.00 \$372,850.00 \$596,300.00	<b>\$0.00</b> <b>\$31,071.00</b> \$49,692.00	\$0.00	-53.16%
Cap Swii	1102 4 ital Expendito mming Areas 1103 2 1103 2	4110290 ure Total And Beaches Total		\$0.00 \$372,850.00	\$0.00 \$0.00	\$0.00 \$372,850.00	\$0.00 \$31,071.00 \$49,692.00 \$250.00	<b>\$0.00</b> <b>\$7,491.09</b> \$23,274.82 \$0.00	·
Cap Swii 11	1102 4 ital Expendito mming Areas 1103 2	4110290 ure Total And Beaches Total 2110300	REC - Employee Costs	<b>\$0.00</b> <b>\$372,850.00</b> \$616,300.00	\$0.00 \$0.00 -\$20,000.00	\$0.00 \$372,850.00 \$596,300.00	<b>\$0.00</b> <b>\$31,071.00</b> \$49,692.00	<b>\$0.00</b> <b>\$7,491.09</b> \$23,274.82	-53.16%
Capi Swii 11 11	1102 4 ital Expendito mming Areas 1103 2 1103 2	4110290 ure Total And Beaches Total 2110300 2110304	REC - Employee Costs REC - Training & Conferences	\$0.00 \$372,850.00 \$616,300.00 \$3,000.00 \$60,000.00 \$0.00	\$0.00 \$0.00 -\$20,000.00 \$0.00	\$0.00 \$372,850.00 \$596,300.00 \$3,000.00 \$60,000.00 \$20,000.00	\$0.00 \$31,071.00 \$49,692.00 \$250.00 \$5,000.00 \$1,667.00	\$0.00 \$7,491.09 \$23,274.82 \$0.00 \$0.00 \$0.00	-53.16% -100.00% -100.00% -100.00%
Cap Swin 11 11 11	1102 4 ital Expendituming Areas 1103 2 1103 2 1103 2	4110290 ure Total And Beaches Total 2110300 2110304 2110330	REC - Employee Costs REC - Training & Conferences REC - Insurance Expenses REC - Sporting & Community Group Contributions REC - MRCLC	\$0.00 \$372,850.00 \$616,300.00 \$3,000.00 \$60,000.00 \$0.00 \$25,000.00	\$0.00 \$0.00 -\$20,000.00 \$0.00 \$0.00	\$0.00 \$372,850.00 \$596,300.00 \$3,000.00 \$60,000.00 \$20,000.00 \$25,000.00	\$0.00 \$31,071.00 \$49,692.00 \$250.00 \$5,000.00 \$1,667.00 \$2,083.00	\$0.00 \$7,491.09 \$23,274.82 \$0.00 \$0.00 \$19,565.66	-53.16% -100.00% -100.00%
Swin 11 11 11 11	1102 4 ital Expenditumming Areas 1103 2 1103 2 1103 2 1103 2	4110290 ure Total And Beaches Total 2110300 2110304 2110330 2110351	REC - Employee Costs REC - Training & Conferences REC - Insurance Expenses REC - Sporting & Community Group Contributions REC - MRCLC REC - MRCLC - Building Operations	\$0.00 \$372,850.00 \$616,300.00 \$3,000.00 \$60,000.00 \$0.00	\$0.00 \$0.00 -\$20,000.00 \$0.00 \$0.00 \$20,000.00	\$0.00 \$372,850.00 \$596,300.00 \$3,000.00 \$60,000.00 \$20,000.00 \$25,000.00 \$67,500.00	\$0.00 \$31,071.00 \$49,692.00 \$250.00 \$5,000.00 \$1,667.00 \$2,083.00 \$5,625.00	\$0.00 \$7,491.09 \$23,274.82 \$0.00 \$0.00 \$0.00	-53.16% -100.00% -100.00% -100.00%
Swin 11 11 11 11 11	1102 4 ital Expendituming Areas 1103 2 1103 2 1103 2 1103 2 1103 2 1103 2	4110290 ure Total And Beaches Total 2110300 2110304 2110330 2110351 2110353	REC - Employee Costs REC - Training & Conferences REC - Insurance Expenses REC - Sporting & Community Group Contributions REC - MRCLC	\$0.00 \$372,850.00 \$616,300.00 \$3,000.00 \$60,000.00 \$0.00 \$25,000.00	\$0.00 \$0.00 -\$20,000.00 \$0.00 \$0.00 \$20,000.00 \$0.00	\$0.00 \$372,850.00 \$596,300.00 \$3,000.00 \$60,000.00 \$20,000.00 \$25,000.00	\$0.00 \$31,071.00 \$49,692.00 \$250.00 \$5,000.00 \$1,667.00 \$2,083.00	\$0.00 \$7,491.09 \$23,274.82 \$0.00 \$0.00 \$19,565.66	-53.16% -100.00% -100.00% -100.00% 839.30%
Capi Swin 11 11 11 11 11	1102 4 ital Expendituming Areas 1103 2 1103 2 1103 2 1103 2 1103 2 1103 2 1103 2 1103 2 1103 2	4110290 ure Total And Beaches Total 2110300 2110330 2110351 2110353 2110355 2110356 2110365	REC - Employee Costs REC - Training & Conferences REC - Insurance Expenses REC - Sporting & Community Group Contributions REC - MRCLC REC - MRCLC - Building Operations	\$0.00 \$372,850.00 \$616,300.00 \$3,000.00 \$60,000.00 \$0.00 \$25,000.00 \$67,500.00 \$41,500.00	\$0.00 \$0.00 -\$20,000.00 \$0.00 \$0.00 \$0.00 \$0.00 \$0.00	\$0.00 \$372,850.00 \$596,300.00 \$3,000.00 \$60,000.00 \$20,000.00 \$25,000.00 \$67,500.00	\$0.00 \$31,071.00 \$49,692.00 \$250.00 \$5,000.00 \$1,667.00 \$2,083.00 \$5,625.00	\$0.00 \$7,491.09 \$23,274.82 \$0.00 \$0.00 \$0.00 \$19,565.66 \$918.01	-53.16% -100.00% -100.00% -100.00% 839.30% -83.68% -38.74%
Capi Swin 11 11 11 11 11 11	1102 4 ital Expendituming Areas 1103 2 1103 2 1103 2 1103 2 1103 2 1103 2 1103 2 1103 2	4110290 ure Total And Beaches Total 2110300 2110330 2110351 2110353 2110355 2110356	REC - Employee Costs REC - Training & Conferences REC - Insurance Expenses REC - Sporting & Community Group Contributions REC - MRCLC REC - MRCLC - Building Operations REC - MRCLC - Building Maintenance	\$0.00 \$372,850.00 \$616,300.00 \$3,000.00 \$60,000.00 \$0.00 \$25,000.00 \$67,500.00 \$41,500.00	\$0.00 \$0.00 -\$20,000.00 \$0.00 \$0.00 \$20,000.00 \$0.00 \$0.00	\$0.00 \$372,850.00 \$596,300.00 \$3,000.00 \$60,000.00 \$20,000.00 \$25,000.00 \$67,500.00 \$41,500.00	\$0.00 \$31,071.00 \$49,692.00 \$250.00 \$5,000.00 \$1,667.00 \$2,083.00 \$5,625.00 \$3,458.00	\$0.00 \$7,491.09 \$23,274.82 \$0.00 \$0.00 \$19,565.66 \$918.01 \$2,118.45	-53.16% -100.00% -100.00% -100.00% 839.30% -83.68%
Capi Swin 11 11 11 11 11 11 11	1102 4 ital Expendituming Areas 1103 2 1103 2 1103 2 1103 2 1103 2 1103 2 1103 2 1103 2 1103 2	4110290 ure Total And Beaches Total 2110300 2110330 2110351 2110353 2110355 2110356 2110365	REC - Employee Costs REC - Training & Conferences REC - Insurance Expenses REC - Sporting & Community Group Contributions REC - MRCLC REC - MRCLC - Building Operations REC - MRCLC - Building Maintenance REC - Parks & Gardens Maintenance/Operations	\$0.00 \$372,850.00 \$616,300.00 \$3,000.00 \$60,000.00 \$0.00 \$25,000.00 \$67,500.00 \$41,500.00 \$86,000.00 \$91,100.00	\$0.00 \$0.00 -\$20,000.00 \$0.00 \$0.00 \$20,000.00 \$0.00 \$0.00	\$0.00 \$372,850.00 \$596,300.00 \$3,000.00 \$60,000.00 \$20,000.00 \$25,000.00 \$67,500.00 \$41,500.00 \$86,000.00 \$91,100.00	\$0.00 \$31,071.00 \$49,692.00 \$250.00 \$5,000.00 \$1,667.00 \$2,083.00 \$5,625.00 \$3,458.00 \$7,167.00 \$7,592.00	\$0.00 \$7,491.09 \$23,274.82 \$0.00 \$0.00 \$19,565.66 \$918.01 \$2,118.45 \$0.00 \$2,283.70	-53.16% -100.00% -100.00% -100.00% 839.30% -83.68% -38.74%
Capi Swin 11 11 11 11 11 11 11 11	1102 4 ital Expendituming Areas 1103 2 1103 2 1103 2 1103 2 1103 2 1103 2 1103 2 1103 2 1103 2 1103 2 1103 2	4110290 ure Total And Beaches Total 2110300 2110304 2110351 2110353 2110355 2110356 2110365 2110365 W0001 2110365 W0002 2110365 W0003	REC - Employee Costs REC - Training & Conferences REC - Insurance Expenses REC - Sporting & Community Group Contributions REC - MRCLC REC - MRCLC - Building Operations REC - MRCLC - Building Maintenance REC - Parks & Gardens Maintenance/Operations Apex Park	\$0.00 \$372,850.00 \$616,300.00 \$3,000.00 \$60,000.00 \$0.00 \$25,000.00 \$67,500.00 \$41,500.00	\$0.00 \$0.00 -\$20,000.00 \$0.00 \$0.00 \$20,000.00 \$0.00 \$0.00	\$0.00 \$372,850.00 \$596,300.00 \$3,000.00 \$60,000.00 \$20,000.00 \$25,000.00 \$67,500.00 \$41,500.00 \$86,000.00 \$91,100.00 \$68,500.00	\$0.00 \$31,071.00 \$49,692.00 \$250.00 \$5,000.00 \$1,667.00 \$2,083.00 \$5,625.00 \$3,458.00	\$0.00 \$7,491.09 \$23,274.82 \$0.00 \$0.00 \$19,565.66 \$918.01 \$2,118.45	-53.16% -100.00% -100.00% -100.00% 839.30% -83.68% -38.74%
Capi Swin 11 11 11 11 11 11 11 11	1102 4 ital Expendituming Areas 1103 2 1103 2 1103 2 1103 2 1103 2 1103 2 1103 2 1103 2 1103 2 1103 2 1103 2 1103 2 1103 2 1103 2 1103 2	4110290 ure Total And Beaches Total 2110300 2110304 2110351 2110353 2110355 2110356 2110365 2110365 W0001 2110365 W0002 2110365 W0003 2110365 W0004	REC - Employee Costs REC - Training & Conferences REC - Insurance Expenses REC - Sporting & Community Group Contributions REC - MRCLC REC - MRCLC - Building Operations REC - MRCLC - Building Maintenance REC - Parks & Gardens Maintenance/Operations Apex Park Roy Little Park Great Eastern Highway Gardens Lenihan Park	\$0.00 \$372,850.00 \$616,300.00 \$3,000.00 \$60,000.00 \$0.00 \$25,000.00 \$67,500.00 \$41,500.00 \$91,100.00 \$68,500.00 \$9,200.00	\$0.00 \$0.00 -\$20,000.00 \$0.00 \$0.00 \$0.00 \$0.00 \$0.00 \$0.00 \$0.00 \$0.00 \$0.00	\$0.00 \$372,850.00 \$596,300.00 \$3,000.00 \$60,000.00 \$20,000.00 \$25,000.00 \$67,500.00 \$41,500.00 \$86,000.00 \$91,100.00 \$68,500.00 \$9,200.00	\$0.00 \$31,071.00 \$49,692.00 \$250.00 \$5,000.00 \$1,667.00 \$2,083.00 \$5,625.00 \$3,458.00 \$7,167.00 \$7,592.00 \$5,709.00 \$767.00	\$0.00 \$7,491.09 \$23,274.82 \$0.00 \$0.00 \$19,565.66 \$918.01 \$2,118.45 \$0.00 \$2,283.70 \$5,983.80 \$102.55	-53.16% -100.00% -100.00% -100.00% -83.68% -38.74% -100.00% -69.92% 4.81% -86.63%
Capi Swin 11 11 11 11 11 11 11 11 11 11 11	1102 4 ital Expendituming Areas 1103 2 1103 2 1103 2 1103 2 1103 2 1103 2 1103 2 1103 2 1103 2 1103 2 1103 2 1103 2 1103 2 1103 2 1103 2 1103 2 1103 2	4110290 ure Total And Beaches Total 2110300 2110330 2110351 2110353 2110355 2110356 2110365 2110365 W0001 2110365 W0002 2110365 W0003 2110365 W0004 2110365 W0004	REC - Employee Costs REC - Training & Conferences REC - Insurance Expenses REC - Sporting & Community Group Contributions REC - MRCLC REC - MRCLC - Building Operations REC - MRCLC - Building Maintenance REC - Parks & Gardens Maintenance/Operations Apex Park Roy Little Park Great Eastern Highway Gardens	\$0.00 \$372,850.00 \$616,300.00 \$3,000.00 \$60,000.00 \$0.00 \$25,000.00 \$67,500.00 \$41,500.00 \$86,000.00 \$91,100.00 \$68,500.00 \$9,200.00 \$10,400.00	\$0.00 \$0.00 -\$20,000.00 \$0.00 \$0.00 \$0.00 \$0.00 \$0.00 \$0.00 \$0.00 \$0.00 \$0.00	\$0.00 \$372,850.00 \$596,300.00 \$3,000.00 \$60,000.00 \$20,000.00 \$25,000.00 \$67,500.00 \$41,500.00 \$91,100.00 \$68,500.00 \$9,200.00 \$10,400.00	\$0.00 \$31,071.00 \$49,692.00 \$250.00 \$5,000.00 \$1,667.00 \$2,083.00 \$5,625.00 \$3,458.00 \$7,167.00 \$7,592.00 \$5,709.00 \$767.00 \$868.00	\$0.00 \$7,491.09 \$23,274.82 \$0.00 \$0.00 \$19,565.66 \$918.01 \$2,118.45 \$0.00 \$2,283.70 \$5,983.80 \$102.55 \$958.42	-53.16% -100.00% -100.00% -100.00% -83.68% -38.74% -100.00% -69.92% 4.81% -86.63% 10.42%
Capi Swin 11 11 11 11 11 11 11 11 11 11	1102 4 ital Expendituming Areas 1103 2 1103 2 1103 2 1103 2 1103 2 1103 2 1103 2 1103 2 1103 2 1103 2 1103 2 1103 2 1103 2 1103 2 1103 2 1103 2 1103 2 1103 2 1103 2	4110290 ure Total And Beaches Total 2110300 2110330 2110351 2110355 2110355 2110356 2110365 2110365 W0001 2110365 W0002 2110365 W0003 2110365 W0004 2110365 W0005 2110365 W0006	REC - Employee Costs REC - Training & Conferences REC - Insurance Expenses REC - Sporting & Community Group Contributions REC - MRCLC REC - MRCLC - Building Operations REC - MRCLC - Building Maintenance REC - Parks & Gardens Maintenance/Operations Apex Park Roy Little Park Great Eastern Highway Gardens Lenihan Park Upper French Ave Park Mary Street Park	\$0.00 \$372,850.00 \$616,300.00 \$3,000.00 \$60,000.00 \$0.00 \$25,000.00 \$67,500.00 \$41,500.00 \$91,100.00 \$68,500.00 \$9,200.00 \$10,400.00 \$5,050.00	\$0.00 \$0.00 -\$20,000.00 \$0.00 \$0.00 \$0.00 \$0.00 \$0.00 \$0.00 \$0.00 \$0.00 \$0.00 \$0.00	\$0.00 \$372,850.00 \$596,300.00 \$3,000.00 \$60,000.00 \$25,000.00 \$67,500.00 \$41,500.00 \$86,000.00 \$91,100.00 \$68,500.00 \$9,200.00 \$10,400.00 \$5,050.00	\$0.00 \$31,071.00 \$49,692.00 \$250.00 \$5,000.00 \$1,667.00 \$2,083.00 \$5,625.00 \$3,458.00 \$7,167.00 \$7,592.00 \$5,709.00 \$767.00 \$868.00 \$420.00	\$0.00 \$7,491.09 \$23,274.82 \$0.00 \$0.00 \$19,565.66 \$918.01 \$2,118.45 \$0.00 \$2,283.70 \$5,983.80 \$102.55 \$958.42 \$800.96	-53.16% -100.00% -100.00% -100.00% 839.30% -83.68% -38.74%  -100.00% -69.92% 4.81% -86.63% 10.42% 90.70%
Capi Swin 11 11 11 11 11 11 11 11 11 11 11 11	1102 4 ital Expendituming Areas 1103 2	4110290 ure Total  And Beaches Total  2110300 2110330 2110351 2110353 2110355 2110356 2110365 2110365 2110365 W0001 2110365 W0002 2110365 W0003 2110365 W0004 2110365 W0005 2110365 W0006 2110365 W0006	REC - Employee Costs REC - Training & Conferences REC - Insurance Expenses REC - Sporting & Community Group Contributions REC - MRCLC REC - MRCLC - Building Operations REC - MRCLC - Building Maintenance REC - Parks & Gardens Maintenance/Operations Apex Park Roy Little Park Great Eastern Highway Gardens Lenihan Park Upper French Ave Park Mary Street Park Barrack Street Park	\$0.00 \$372,850.00 \$616,300.00 \$3,000.00 \$60,000.00 \$0.00 \$25,000.00 \$67,500.00 \$41,500.00 \$91,100.00 \$68,500.00 \$9,200.00 \$10,400.00 \$5,050.00 \$77,900.00	\$0.00 \$0.00 -\$20,000.00 \$0.00 \$0.00 \$0.00 \$0.00 \$0.00 \$0.00 \$0.00 \$0.00 \$0.00 \$0.00 \$0.00 \$0.00	\$0.00 \$372,850.00 \$596,300.00 \$3,000.00 \$60,000.00 \$20,000.00 \$25,000.00 \$67,500.00 \$41,500.00 \$91,100.00 \$68,500.00 \$9,200.00 \$10,400.00 \$5,050.00 \$77,900.00	\$0.00 \$31,071.00 \$49,692.00 \$250.00 \$5,000.00 \$1,667.00 \$2,083.00 \$5,625.00 \$3,458.00 \$7,167.00 \$7,592.00 \$5,709.00 \$767.00 \$868.00 \$420.00 \$6,491.00	\$0.00 \$7,491.09 \$23,274.82 \$0.00 \$0.00 \$19,565.66 \$918.01 \$2,118.45 \$0.00 \$2,283.70 \$5,983.80 \$102.55 \$958.42 \$800.96 \$9,646.27	-53.16% -100.00% -100.00% -100.00% 839.30% -83.68% -38.74% -100.00% -69.92% 4.81% -86.63% 10.42% 90.70% 48.61%
Capi Swin 11 11 11 11 11 11 11 11 11 11 11	1102 4 ital Expendituming Areas 1103 2 1103 2 1103 2 1103 2 1103 2 1103 2 1103 2 1103 2 1103 2 1103 2 1103 2 1103 2 1103 2 1103 2 1103 2 1103 2 1103 2 1103 2 1103 2	4110290 ure Total And Beaches Total 2110300 2110330 2110351 2110355 2110355 2110356 2110365 2110365 W0001 2110365 W0002 2110365 W0003 2110365 W0004 2110365 W0005 2110365 W0006	REC - Employee Costs REC - Training & Conferences REC - Insurance Expenses REC - Sporting & Community Group Contributions REC - MRCLC REC - MRCLC - Building Operations REC - MRCLC - Building Maintenance REC - Parks & Gardens Maintenance/Operations Apex Park Roy Little Park Great Eastern Highway Gardens Lenihan Park Upper French Ave Park Mary Street Park	\$0.00 \$372,850.00 \$616,300.00 \$3,000.00 \$60,000.00 \$0.00 \$25,000.00 \$67,500.00 \$41,500.00 \$91,100.00 \$68,500.00 \$9,200.00 \$10,400.00 \$5,050.00	\$0.00 \$0.00 -\$20,000.00 \$0.00 \$0.00 \$0.00 \$0.00 \$0.00 \$0.00 \$0.00 \$0.00 \$0.00 \$0.00	\$0.00 \$372,850.00 \$596,300.00 \$3,000.00 \$60,000.00 \$25,000.00 \$67,500.00 \$41,500.00 \$86,000.00 \$91,100.00 \$68,500.00 \$9,200.00 \$10,400.00 \$5,050.00	\$0.00 \$31,071.00 \$49,692.00 \$250.00 \$5,000.00 \$1,667.00 \$2,083.00 \$5,625.00 \$3,458.00 \$7,167.00 \$7,592.00 \$5,709.00 \$767.00 \$868.00 \$420.00	\$0.00 \$7,491.09 \$23,274.82 \$0.00 \$0.00 \$19,565.66 \$918.01 \$2,118.45 \$0.00 \$2,283.70 \$5,983.80 \$102.55 \$958.42 \$800.96	-53.16% -100.00% -100.00% -100.00% 839.30% -83.68% -38.74%  -100.00% -69.92% 4.81% -86.63% 10.42% 90.70%

11	1103 2	2110365 W0010	Memorial Park Gardens	\$18,900.00	\$0.00	\$18,900.00	\$1,577.00	\$9.81	-99.38%
11	1103 2	2110365 W0011	Fifth Street Gardens	\$2,650.00	\$0.00	\$2,650.00	\$221.00	\$0.00	-100.00%
11	1103 2	2110365 W0012	Lower French Avenue Gardens	\$10,900.00	\$0.00	\$10,900.00	\$909.00	\$1,894.81	108.45%
11	1103 2	2110365 W0013	Admin Centre Gardens	\$54,400.00	\$0.00	\$54,400.00	\$4,532.00	\$6,542.05	44.35%
11	1103 2	2110365 W0014	Old Administration Buildings Gardens	\$7,700.00	\$0.00	\$7,700.00	\$641.00	\$784.07	22.32%
11	1103 2	2110365 W0015	Library Gardens	\$5,900.00	\$0.00	\$5,900.00	\$492.00	\$1,303.62	164.96%
11	1103 2	2110365 W0016	Gamenya Avenue Gardens	\$2,350.00	\$0.00	\$2,350.00	\$197.00	\$477.64	142.46%
11	1103 2	2110365 W0017	Burracoppin Townsite	\$37,500.00	\$0.00	\$37,500.00	\$3,126.00	\$3,505.55	12.14%
11	1103 2	2110365 W0018	Muntagin Townsite	\$2,350.00	\$0.00	\$2,350.00	\$197.00	\$995.74	405.45%
11	1103 2	2110365 W0019	Hines Hill Townsite	\$2,350.00	\$0.00	\$2,350.00	\$197.00	\$0.00	-100.00%
11	1103 2	2110365 W0020	South Avenue Gardens	\$11,650.00	\$0.00	\$11,650.00	\$972.00	\$345.83	-64.42%
11	1103 2	2110365 W0021	Railway Oval	\$1,500.00	\$0.00	\$1,500.00	\$125.00	\$0.00	-100.00%
11	1103 2	2110365 W0022	Bates Street Carpark Gardens	\$2,200.00	\$0.00	\$2,200.00	\$183.00	\$367.89	101.03%
11	1103 2	2110365 W0023	Pioneer Park Gardens	\$31,000.00	\$0.00	\$31,000.00	\$2,584.00	\$280.24	-89.15%
11	1103 2	2110365 W0024	Railway Museum Gardens	\$6,050.00	\$0.00	\$6,050.00	\$505.00	\$467.70	-7.39%
11	1103 2	2110365 W0025	Merredin Peak	\$9,550.00	\$0.00	\$9,550.00	\$797.00	\$807.26	1.29%
11	1103 2	2110365 W0026	Dog Park	\$13,950.00	\$0.00	\$13,950.00	\$1,163.00	\$472.69	-59.36%
11	1103 2	2110365 W0030	Independent Water Supply	\$69,200.00	\$0.00	\$69,200.00	\$5,766.00	\$9,163.49	58.92%
11	1103 2	2110365 W0031	Swimming Pool Gardens	\$6,550.00	\$0.00	\$6,550.00	\$545.00	\$1,488.11	173.05%
11	1103 2	2110365 W0032	Pioneer Cemetery Gardens	\$10,150.00	\$0.00	\$10,150.00	\$846.00	\$6,293.44	643.91%
11	1103 2	2110365 W0033	Cemetery Gardens	\$89,550.00	\$0.00	\$89,550.00	\$7,463.00	\$11,543.65	54.68%
11	1103 2	2110365 W0034	Parks & Gardens Minor Tools	\$6,500.00	\$0.00	\$6,500.00	\$542.00	\$890.60	64.32%
11	1103 2	2110365 W0035	Other Parks & Gardens	\$4,800.00	\$0.00	\$4,800.00	\$399.00	\$456.76	14.48%
11	1103 2	2110365 W0036	Bates Street (Adjacent To Dog Park)	\$1,450.00	\$0.00	\$1,450.00	\$121.00	\$0.00	-100.00%
11	1103 2	2110366	REC - Town Oval Maintenance/Operations						
11	1103 2	2110366 W0027	Merredin Rec Centre Oval	\$95,000.00	\$0.00	\$95,000.00	\$7,917.00	\$5,480.18	-30.78%
11	1103 2	2110366 W0028	Merredin Rec Centre Oval	\$50,700.00	\$0.00	\$50,700.00	\$4,226.00	\$6,785.74	60.57%
11	1103 2	2110366 W0029	Merredin Rec Others	\$64,950.00	\$0.00	\$64,950.00	\$5,413.00	\$6,876.17	27.03%
11	1103 2	2110370	REC - Loan Interest Repayments	\$63,276.00	\$0.00	\$63,276.00	\$5,273.00	\$32,290.64	512.38%
11	1103 2	2110380	REC - CBD Redevelopment - Operational Expenditure	\$8,000.00	\$0.00	\$8,000.00	\$666.00	\$1,318.50	97.97%
11	1103 2	2110387	REC - Other Expenses						
11	1103 2	2110387 W0160	Operating Expenses	\$19,000.00	\$0.00	\$19,000.00	\$1,583.00	-\$2,006.94	-226.78%
11	1103 2	2110387 W0170	Equipment Replacement	\$0.00	\$0.00	\$0.00	\$0.00	\$0.00	
11	1103 2	2110388 W0090	Merredin Recreation Centre Outside Contract	\$0.00	\$0.00	\$0.00	\$0.00	\$0.00	
11	1103 2	2110389	REC - Other Rec Facilities Building Maintenance	\$19,900.00	\$0.00	\$19,900.00	\$1,659.00	\$0.00	-100.00%
11	1103 2	2110392	REC - Depreciation	\$951,000.00	\$0.00	\$951,000.00	\$80,759.00	\$0.00	-100.00%
11	1103 2	2110399	REC - Administration Allocated	\$156,000.00	\$0.00	\$156,000.00	\$17,971.00	\$10,303.07	-42.67%
Ope	rating Expen	diture Total		\$3,002,926.00	\$0.00	\$3,002,926.00	\$256,736.00	\$174,790.95	
11	1103 3	3110310	REC - Grants	-\$337,600.00	\$0.00	-\$337,600.00	-\$28,133.00	\$0.00	-100.00%
11	1103 3	3110313	REC - Grants - LRCI	-\$558,200.00	\$0.00	-\$558,200.00	-\$46,517.00	\$0.00	-100.00%
11	1103 3	3110314	REC - Grants - BBRF	-\$562,700.00	\$0.00	-\$562,700.00	-\$46,892.00	\$0.00	-100.00%
				+/. 00.00	70.00	+,. 00.00	+ ,	70.00	

11	1102 2	2440245	DEC. Other Conital Contributions	¢574.400.00	ć0.00	¢574.400.00	¢47.042.00	¢0.00	100.000/
11	1103 3	3110315	REC - Other Capital Contributions	-\$574,100.00	\$0.00	-\$574,100.00	-\$47,842.00	\$0.00	-100.00%
11	1103 3	3110324	REC - Grandstand Bar	-\$80,000.00	\$0.00	-\$80,000.00	-\$6,667.00	-\$6,795.18	1.92%
11	1103 3	3110325	REC - Grandstand Restaurant	-\$52,000.00	\$0.00	-\$52,000.00	-\$4,333.00	\$0.00	-100.00%
11	1103 3	3110326	REC - Canteen	-\$16,000.00	\$0.00	-\$16,000.00	-\$1,333.00	-\$8,403.46	530.42%
11	1103 3	3110330	REC - Aquatic Hire	-\$2,000.00	\$0.00	-\$2,000.00	-\$167.00	-\$1,569.51	839.83%
11	1103 3	3110331	REC - Program Income	\$0.00	\$0.00	\$0.00	\$0.00	-\$13.10	
11	1103 3	3110332	REC - FACILITY HIRE	\$0.00	\$0.00	\$0.00	\$0.00	-\$13.10	
11	1103 3	3110335	REC - Other Income	-\$4,800.00	\$0.00	-\$4,800.00	-\$400.00	\$0.00	-100.00%
Ope	rating Income	e Total		-\$2,187,400.00	\$0.00	-\$2,187,400.00	-\$182,284.00	-\$16,794.35	
11	1103 4	4110310	REC - Other Rec Facilities Building (Capital)	\$556,000.00	\$0.00	\$556,000.00	\$46,333.00	\$0.00	-100.00%
11	1103 4	4110320	REC - Other Rec Facilites Plant & Equipment (Capital)	\$15,000.00	\$0.00	\$15,000.00	\$1,250.00	\$0.00	-100.00%
11	1103 4	4110330	REC - Plant & Equipment (Capital)	\$0.00	\$0.00	\$0.00	\$0.00	\$0.00	
11	1103 4	4110370	REC - Infrastructure Parks & Gardens (Capital)						
11	1103 4	4110370 PC001	Apex Park Revitalisation	\$0.00	\$0.00	\$0.00	\$0.00	\$113.04	
11	1103 4	4110370 PC001A	Apex Park Revitalisation - Lotterywest	\$369,100.00	\$0.00	\$369,100.00	\$61,517.00	\$138.18	-99.78%
11	1103 4	4110370 PC001B	Apex Park Revitalisation - Lrci P3	\$0.00	\$0.00	\$0.00	\$0.00	\$0.00	
11	1103 4	4110370 PC001C	Apex Park Revitalisation - Lrci P4A	\$201,700.00	\$0.00	\$201,700.00	\$33,617.00	\$0.00	-100.00%
11	1103 4	4110370 PC001D	Apex Park Revitalisation - Som	\$86,600.00	\$0.00	\$86,600.00	\$14,433.00	\$0.00	-100.00%
11	1103 4	4110370 PC001E	Apex Park Revitalisation - Lrci P1	\$0.00	\$0.00	\$0.00	\$0.00	\$0.00	
11	1103 4	4110370 PC007	Cbd Redevelopment	\$0.00	\$0.00	\$0.00	\$0.00	\$0.00	
11	1103 4	4110370 PC007A	Town Centre - Lrci P4B	\$248,100.00	\$0.00	\$248,100.00	\$41,350.00	\$0.00	-100.00%
11	1103 4	4110370 PC007B	Town Centre - Bbrf	\$580,300.00	\$0.00	\$580,300.00	\$96,717.00	\$0.00	-100.00%
11	1103 4	4110370 PC007C	Town Centre - Som	\$611,000.00	\$0.00	\$611,000.00	\$50,917.00	\$3,360.00	-93.40%
11	1103 4	4110370 PC017	Burracoppin Townsite	\$0.00	\$0.00	\$0.00	\$0.00	\$0.00	
11	1103 4	4110370 PC030	Independent Water Supply	\$0.00	\$0.00	\$0.00	\$0.00	\$0.00	
11	1103 4	4110370 PC036	Cbd Redevelopment - Visitor Centre Relocation	\$10,000.00	\$0.00	\$10,000.00	\$833.00	\$1,200.00	44.06%
11	1103 4	4110370 PC037	Cbd - Municipal Contribution	\$0.00	\$0.00	\$0.00	\$0.00	\$0.00	
11	1103 4	4110370 PC041	Water Tower Refurbishments	\$566,500.00	\$0.00	\$566,500.00	\$47,208.00	\$0.00	-100.00%
11	1103 4	4110370 PC043	Replace Softfall - Mrclc Playground	\$0.00	\$0.00	\$0.00	\$0.00	\$0.00	100.0070
11	1103 4	4110370 1 6043	REC - Loan Principal Repayments	\$121,000.00	\$0.00	\$121,000.00	\$10,083.00	\$59,817.02	493.25%
	tal Expenditu		NEC Loan Findipal Repayments	\$3,365,300.00	\$0.00	\$3,365,300.00	\$404,258.00	\$64,628.24	455.2570
11	1103 5	5110355	REC - New Loan Borrowings	\$0.00	\$0.00	\$0.00	\$0.00	\$0.00	
	tal Income To		ALC - New Loan Borrowings	\$0.00 \$ <b>0.00</b>	\$0.00 \$0.00	\$0.00	\$0.00	\$0.00 <b>\$0.00</b>	
•				=	\$0.00 \$0.00				
11	1104 2	And Sport Total	TV DADIO De Dreedessting Maintenance/Operations	\$4,180,826.00	•	\$4,180,826.00	\$478,710.00	\$222,624.84	-100.00%
		2110465	TV RADIO - Re-Broadcasting Maintenance/Operations	\$200.00	\$0.00	\$200.00	\$17.00	\$0.00	-100.00%
•	rating Expend			\$200.00	\$0.00	\$200.00	\$17.00	\$0.00	
		Broadcasting Total	LIDDADY Francisco Conta	\$200.00	\$0.00	\$200.00	\$17.00	\$0.00	20.240/
11	1105 2	2110500	LIBRARY - Employee Costs	\$183,000.00	\$0.00	\$183,000.00	\$15,250.00	\$10,637.80	-30.24%
11	1105 2	2110512	LIBRARY - Book Purchases	\$2,500.00	\$0.00	\$2,500.00	\$208.00	\$0.00	-100.00%
11	1105 2	2110513	LIBRARY - Lost Books	\$0.00	\$0.00	\$0.00	\$0.00	\$0.00	00.000
11	1105 2	2110514	LIBRARY - Local History	\$2,500.00	\$0.00	\$2,500.00	\$208.00	\$402.10	93.32%

11	1105 2	2110521	LIBRARY - Information Technology	\$11,000.00	\$0.00	\$11,000.00	\$916.00	\$0.00	-100.00%
11	1105 2	2110586	LIBRARY - Expensed Minor Asset Purchases	\$4,500.00	\$0.00	\$4,500.00	\$375.00	\$0.00	-100.00%
11	1105 2	2110587	LIBRARY - Other Expenses	\$10,000.00	\$0.00	\$10,000.00	\$834.00	\$424.45	-49.11%
11	1105 2	2110588	LIBRARY - Library Building Operations	, -,		, ,,,,,,,,,,,,,,,,,,,,,,,,,,,,,,,,,,,,,	,	,	
11	1105 2	2110588 BO004	North Merredin Library - Building Operations	\$17,400.00	\$0.00	\$17,400.00	\$1,450.00	\$2,658.19	83.32%
11	1105 2	2110589	LIBRARY - Library Building Maintenance	, ,		, ,	, ,	, ,	
11	1105 2	2110589 BM004	North Merredin Library - Building Maintenance	\$7,900.00	\$0.00	\$7,900.00	\$658.00	\$935.20	42.13%
11	1105 2	2110592	LIBRARY - Depreciation	\$97,800.00	\$0.00	\$97,800.00	\$8,304.00	\$0.00	-100.00%
11	1105 2	2110599	LIBRARY - Administration Allocated	\$104,000.00	\$0.00	\$104,000.00	\$11,981.00	\$6,868.71	-42.67%
Ope	rating Expen	diture Total		\$440,600.00	\$0.00	\$440,600.00	\$40,184.00	\$21,926.45	
11	1105 3	3110510		\$0.00	\$0.00	\$0.00	\$0.00	\$0.00	
11	1105 3	3110511	LIBRARY - Other Grants	-\$200.00	\$0.00	-\$200.00	-\$17.00	-\$59.09	247.59%
11	1105 3	3110520	LIBRARY - Fees & Charges	-\$1,000.00	\$0.00	-\$1,000.00	-\$83.00	-\$50.45	-39.22%
Ope	rating Incom	e Total	-	-\$1,200.00	\$0.00	-\$1,200.00	-\$100.00	-\$109.54	
11	1105 4	4110510	LIBRARY - Library Building (Capital)						
11	1105 4	4110510 BC004	North Merredin Library - Building (Capital)	\$41,000.00	\$0.00	\$41,000.00	\$3,417.00	\$0.00	-100.00%
11	1105 4	4110530	LIBRARY - Plant & Equipment (Capital)	\$0.00	\$0.00	\$0.00	\$0.00	\$0.00	
Capi	tal Expenditu	ure Total		\$41,000.00	\$0.00	\$41,000.00	\$3,417.00	\$0.00	
Libra	aries Total			\$480,400.00	\$0.00	\$480,400.00	\$43,501.00	\$21,816.91	
11	1106 2	2110689	HERITAGE - Building Maintenance						
11	1106 2	2110689 W0040	Military Museum Building Mtce	\$3,800.00	\$0.00	\$3,800.00	\$317.00	\$0.00	-100.00%
11	1106 2	2110689 W0046	Heritage Plaques	\$0.00	\$0.00	\$0.00	\$0.00	\$0.00	
11	1106 2	2110689 W0048	Railway Museum Building Mtce	\$8,100.00	\$0.00	\$8,100.00	\$676.00	\$0.00	-100.00%
11	1106 2	2110689 W0049	Insurance	\$7,350.00	\$0.00	\$7,350.00	\$613.00	\$0.00	-100.00%
11	1106 2	2110689 W0050	Heritage Trail Maintenance	\$3,400.00	\$0.00	\$3,400.00	\$284.00	\$0.00	-100.00%
11	1106 2	2110699	HERITAGE - Administration Allocated	\$104,000.00	\$0.00	\$104,000.00	\$11,981.00	\$6,868.71	-42.67%
Ope	rating Expen	diture Total		\$126,650.00	\$0.00	\$126,650.00	\$13,871.00	\$6,868.71	
11	1106 4	4110610	HERITAGE - Building (Capital)						
11	1106 4	4110610 HC041	Railway Museum - Precinct	\$22,500.00	\$0.00	\$22,500.00	\$1,875.00	\$0.00	-100.00%
-	tal Expenditu	ure Total		\$22,500.00	\$0.00	\$22,500.00	\$1,875.00	\$0.00	
Heri	tage Total			\$149,150.00	\$0.00	\$149,150.00	\$15,746.00	\$6,868.71	
11	1107 2	2110700	OTH CUL - Employee Costs	\$195,650.00	\$0.00	\$195,650.00	\$16,304.00	\$11,292.77	-30.74%
11	1107 2	2110712	OTH CUL - ANZAC Day	\$0.00	\$0.00	\$0.00	\$0.00	\$0.00	
11	1107 2	2110743	OTH CUL - Other Festival Events						
11	1107 2	2110743 CT011	Comedy Gold (Annual Show)	\$4,960.00	\$0.00	\$4,960.00	\$413.00	\$1,600.00	287.41%
11	1107 2	2110743 CT035	Celtic Illusion	\$0.00	\$0.00	\$0.00	\$0.00	\$0.00	
11	1107 2	2110743 CT078	Morning Melodies	\$4,000.00	\$0.00	\$4,000.00	\$334.00	\$690.91	106.86%
11	1107 2	2110743 CT148	Emma Donovan	\$3,500.00	\$0.00	\$3,500.00	\$292.00	\$1,875.00	542.12%
11	1107 2	2110743 CT155	Bogan Shakespeare - Romeo & Juliet	\$3,500.00	\$0.00	\$3,500.00	\$1,167.00	\$0.00	-100.00%
11	1107 2	2110743 CT178	Other Shows	\$10,000.00	\$0.00	\$10,000.00	\$833.00	\$0.00	-100.00%
11	1107 2	2110744	OTH CUL - In the House						

11	1107 2	2110745	OTH CUL - Community & Culture Planning	\$5,000.00	\$0.00	\$5,000.00	\$417.00	\$0.00	-100.00%
11	1107 2	2110745	OTH CUL - Theatre Operations	\$4,950.00	\$0.00	\$4,950.00	\$413.00	\$0.00	-100.00%
11	1107 2	2110786	OTH CUL - Expensed Minor Asset Purchases	\$4,000.00	\$0.00	\$4,000.00	\$333.00	\$3,478.00	944.44%
11	1107 2	2110787	OTH CUL - Other Expenses	\$4,000.00	\$0.00	34,000.00	٠٥٥.٥٥	\$3,476.00	344.4470
11	1107 2	2110787 2110787 CTG01	General Operating Costs	\$6,500.00	\$0.00	\$6,500.00	\$541.00	\$74.51	-86.23%
11	1107 2	2110787 CTG01 2110787 CTG03	Licenses And Memberships	\$2,000.00	\$0.00	\$2,000.00	\$167.00	\$0.00	-100.00%
11	1107 2	2110787 CTG03	Marketing & Promotion	\$3,500.00	\$0.00	\$3,500.00	\$292.00	\$349.09	19.55%
11	1107 2	2110787 CTG04	Technical Maintenance	\$19,000.00	\$0.00	\$19,000.00	\$1,584.00	\$1,940.00	22.47%
11	1107 2	2110787 CTG00 2110787 CTG07	Equipment Purchases	\$3,000.00	\$0.00	\$3,000.00	\$250.00	\$0.00	-100.00%
11	1107 2	2110787 CTG07 2110787 CTG08	Building Cleaning	\$3,000.00	\$0.00	\$0.00	\$0.00	\$0.00	-100.0076
11	1107 2	2110787 CTG08 2110787 CTG09	Gardens Maintenance	\$2,350.00	\$0.00	\$2,350.00	\$196.00	\$1,832.97	835.19%
11	1107 2	2110787 CTG09 2110787 CTG11	External Hire Expenses	\$2,330.00	\$0.00	\$2,330.00	\$0.00	\$1,832.97	655.15%
11	1107 2	2110787 CTG11 2110787 CTG13	Kitchener St Residency Expenses	\$4,000.00	\$0.00	\$4,000.00	\$334.00	\$900.00	169.46%
11	1107 2	2110787 C1G13	OTH CUL - Building Operations	\$4,000.00	\$0.00	\$4,000.00	Ç334.00	\$300.00	109.40%
11	1107 2	2110788 BO002	Cummin Theatre - Building Operations	\$47,650.00	\$0.00	\$47,650.00	\$3,971.00	\$1,137.35	-71.36%
11	1107 2	2110788 80002	OTH CUL - Building Maintenance	\$47,030.00	\$0.00	\$47,030.00	<b>γ3,971.00</b>	\$1,137.33	-71.30%
11	1107 2	2110789 BM002	Cummin Theatre - Building Maintenance	\$47,300.00	\$0.00	\$47,300.00	\$3,941.00	\$1,084.75	-72.48%
11	1107 2	2110789 BIVIOU2 2110792	OTH CUL - Depreciation	\$258,200.00	\$0.00	\$258,200.00	\$21,519.00	\$1,084.73	-100.00%
11	1107 2	2110792	OTH CUL - Administration Allocated	\$78,000.00	\$0.00	\$78,000.00	\$8,986.00	\$5,151.53	-42.67%
	rating Expen		OTTI COL - Administration Anocated	\$707,060.00	\$0.00	\$707,060.00	\$62,287.00	\$31,406.88	-42.07/0
11	1107 3	3110710	OTH CUL - Grants - Theatre Shows	\$0.00	\$0.00	\$0.00	\$0.00	\$0.00	
11	1107 3	3110710	OTH CUL - Other Contributions	\$0.00	\$0.00	\$0.00	\$0.00	\$0.00	
11	1107 3	3110711	OTH CUL - Fees & Charges	Ç0.00	Ç0.00	Ş0.00	<b>γ</b> 0.00	Ş0.00	
11	1107 3	3110720 CTGI01	Theatre Hire	-\$16,000.00	\$0.00	-\$16,000.00	-\$1,334.00	-\$525.92	-60.58%
11	1107 3	3110720 CTGI02	Mou Rep Club	-\$1,500.00	\$0.00	-\$1,500.00	-\$126.00	\$0.00	-100.00%
11	1107 3	3110720 CTGI02	Ticket Sales	-\$500.00	\$0.00	-\$500.00	-\$43.00	\$0.00	-100.00%
11	1107 3	3110720 CTGI04	Ticket Sales Rep Club	\$0.00	\$0.00	\$0.00	\$0.00	\$0.00	100.0070
11	1107 3	3110720 CTGI05	Inhouse Events	-\$100.00	\$0.00	-\$100.00	-\$9.00	\$0.00	-100.00%
11	1107 3	3110720 CTGI07	Equipment Hire	-\$800.00	\$0.00	-\$800.00	-\$68.00	\$0.00	-100.00%
11	1107 3	3110720 CTGI11	Bar Sales	\$0.00	\$0.00	\$0.00	\$0.00	-\$30.91	100.0070
11	1107 3	3110720 CTGI14	Technical & Foh Staff	-\$2,500.00	\$0.00	-\$2,500.00	-\$209.00	\$0.00	-100.00%
11	1107 3	3110720 CTI035	Celtic Illusion	\$0.00	\$0.00	\$0.00	\$0.00	\$0.00	100.0070
11	1107 3	3110720 CTI078	Morning Melodies	-\$1,200.00	\$0.00	-\$1,200.00	-\$101.00	-\$286.36	183.52%
11	1107 3	3110720 CTI155	Bogan Shakespeare - Romeo & Juliet	-\$2,500.00	\$0.00	-\$2,500.00	-\$209.00	-\$1,268.19	506.79%
11	1107 3	3110720 CTI157	The Ultimate Fleetwood Mac Experience	\$0.00	\$0.00	\$0.00	\$0.00	-\$816.27	300.7370
	rating Incom		The oldinate received wide Experience	-\$22,600.00	\$0.00	-\$22,600.00	-\$1,890.00	-\$2,927.65	
11	1107 4	4110710	OTH CUL - Building (Capital)	<del>4</del> 22,000.00	<b>70.00</b>	<b>422,000.00</b>	<b>41,030.00</b>	ψ <u>υ</u> ,σ <u>υ</u> ,συ	
11	1107 4	4110710 BC002	Cummin Theatre - Building (Capital)	\$78,500.00	\$0.00	\$78,500.00	\$6,542.00	\$0.00	-100.00%
11	1107 4	4110730	OTH CUL - Plant & Equipment (Capital)	\$0.00	\$0.00	\$0.00	\$0.00	\$0.00	100.0070
	ital Expenditu		o oo a mane a Equipment (capital)	\$78,500.00	\$0.00	\$78,500.00	\$6,542.00	\$0.00	
•	er Culture To			\$760,460.00	\$0.00	\$760,460.00	\$66,730.00	\$28,479.23	
5		<del></del> -		7. 30, 100.00	70.00	Ţ. 55, 10 <b>0.00</b>	700,. 50.00	Ţ_0, ., J.EJ	

Rec	reation & Cul	ture Total		\$6,184,836.00	\$0.00	\$6,184,836.00	\$658,476.00	\$290,735.34	
12	1201 3	3120110	ROADC - Regional Road Group Grants (MRWA)	-\$730,200.00	\$0.00	-\$730,200.00	-\$60,850.00	-\$315,210.00	418.01%
12	1201 3	3120111	ROADC - Roads to Recovery Grant	-\$993,000.00	\$0.00	-\$993,000.00	-\$82,750.00	\$0.00	-100.00%
12	1201 3	3120118	ROADC - Wheatbelt Secondary Freight Network (WSFN)	-\$1,462,800.00	\$0.00	-\$1,462,800.00	-\$121,900.00	-\$83,318.00	-31.65%
Ope	rating Income	e Total		-\$3,186,000.00	\$0.00	-\$3,186,000.00	-\$265,500.00	-\$398,528.00	
12	1201 4	4120140	ROADC - Roads Built Up Area - Council Funded						
12	1201 4	4120141	ROADC - Roads Outside BUA - Sealed - Council Funded						
12	1201 4	4120141 RC239	Merredin-Narembeen Road (Capital)	\$0.00	\$0.00	\$0.00	\$0.00	\$0.00	
12	1201 4	4120141 RC239A	Merredin-Narambeen Road (Capital) 7.94 - 8.70	\$223,200.00	\$0.00	\$223,200.00	\$18,600.00	\$650.00	-96.51%
12	1201 4	4120141 RC239C	Merredin-Narambeen Road (Capital) 9.18 - 9.18	\$12,600.00	\$0.00	\$12,600.00	\$1,051.00	\$0.00	-100.00%
12	1201 4	4120141 RC239D	Merredin-Narambeen Road (Capital) 11.90 - 15.35	\$335,500.00	\$0.00	\$335,500.00	\$27,957.00	\$0.00	-100.00%
12	1201 4	4120141 RC239E	Merredin-Narambeen Road (Capital) 15.35 - 16.82	\$0.00	\$0.00	\$0.00	\$0.00	\$0.00	
12	1201 4	4120141 RC239F	Merredin-Narambeen Road (Capital) 16.81 - 18.41	\$63,500.00	\$0.00	\$63,500.00	\$5,292.00	\$0.00	-100.00%
12	1201 4	4120141 RC239G	Merredin-Narambeen Road (Capital) 18.41 - 18.70	\$0.00	\$0.00	\$0.00	\$0.00	\$0.00	
12	1201 4	4120141 RC239I	Merredin-Narambeen Road (Capital) 19.54 - 19.80	\$22,200.00	\$0.00	\$22,200.00	\$1,850.00	\$0.00	-100.00%
12	1201 4	4120142 RC090	Goldfields Road (Capital)	\$40,000.00	\$0.00	\$40,000.00	\$3,333.00	\$0.00	-100.00%
12	1201 4	4120144	ROADC - Roads Built Up Area - Roads to Recovery						
12	1201 4	4120144 R2R000	To Be Allocated	\$0.00	\$0.00	\$0.00	\$0.00	\$0.00	
12	1201 4	4120145	ROADC - Roads Outside BUA - Sealed - Roads to Recovery						
12	1201 4	4120149	ROADC - Roads Outside BUA - Sealed - Regional Road Group	)					
12	1201 4	4120149 RRG001	Chandler Road (Rrg)	\$216,900.00	\$0.00	\$216,900.00	\$18,075.00	\$0.00	-100.00%
12	1201 4	4120149 RRG003	Bullshead Road (Rrg)	\$0.00	\$0.00	\$0.00	\$0.00	\$0.00	
12	1201 4	4120149 RRG072	Crooks Road (Rrg)	\$585,600.00	\$0.00	\$585,600.00	\$48,800.00	\$0.00	-100.00%
12	1201 4	4120149 RRG239	Merredin-Narambeen Road	\$0.00	\$0.00	\$0.00	\$0.00	\$0.00	
12	1201 4	4120150	ROADC - Roads Outside BUA - Gravel - Regional Road Group	)					
12	1201 4	4120150 RRG090	Goldfields Road (Rrg)	\$130,000.00	\$0.00	\$130,000.00	\$10,833.00	\$0.00	-100.00%
12	1201 4	4120165	ROADC - Drainage Built Up Area (Capital)						
12	1201 4	4120165 DC000	Drainage Replacement (Budgeting Only)	\$0.00	\$0.00	\$0.00	\$0.00	\$0.00	
12	1201 4	4120170	ROADC - Footpaths and Cycleways (Capital)						
12	1201 4	4120170 FC000	Footpath Construction General (Budgeting Only)	\$0.00	\$0.00	\$0.00	\$0.00	\$0.00	
12	1201 4	4120170 PC000	Pram Crossings - Footpath	\$24,000.00	\$0.00	\$24,000.00	\$2,000.00	\$0.00	-100.00%
12	1201 4	4120190	ROADC - Infrastructure Other (Capital)						
12	1201 4	4120190 PP172	Replace Private Power Poles - Colin Street	\$15,000.00	\$0.00	\$15,000.00	\$1,250.00	\$0.00	-100.00%
Cap	ital Expenditu	ıre Total		\$1,668,500.00	\$0.00	\$1,668,500.00	\$139,041.00	\$650.00	
Con	struction - Sti	reets, Roads, Bridges	& Depots Total	-\$1,556,500.00	\$0.00	-\$1,556,500.00	-\$129,709.00	-\$397,878.00	
12	1202 2	2120211	ROADM - Road Maintenance - Built Up Areas						
12	1202 2	2120211 FM000	Footpath Maintenance General (Budgeting Only)	\$0.00	\$0.00	\$0.00	\$0.00	\$936.32	
12	1202 2	2120211 FM140	Coronation Street - Footpath Maintenance	\$0.00	\$0.00	\$0.00	\$0.00	\$0.00	
12	1202 2	2120211 FM142	French Avenue - Footpath Maintenance	\$0.00	\$0.00	\$0.00	\$0.00	\$200.00	
12	1202 2	2120211 FM145	King Street - Footpath Maintenance	\$0.00	\$0.00	\$0.00	\$0.00	\$0.00	
12	1202 2	2120211 FM146	George Street - Footpath Maintenance	\$0.00	\$0.00	\$0.00	\$0.00	\$0.00	

12	1202 2	2120211 FM153	Throssell Road - Footpath Maintenance	\$0.00	\$0.00	\$0.00	\$0.00	\$351.43
12	1202 2	2120211 FM156	Hart Street - Footpath Maintenance	\$0.00	\$0.00	\$0.00	\$0.00	\$998.15
12	1202 2	2120211 FM157	Haig Road - Footpath Maintenance	\$0.00	\$0.00	\$0.00	\$0.00	\$0.00
12	1202 2	2120211 FM171	Hay Street - Footpath Maintenance	\$0.00	\$0.00	\$0.00	\$0.00	\$637.78
12	1202 2	2120211 RM135	Barrack Street - Road Maintenance	\$0.00	\$0.00	\$0.00	\$0.00	\$1,929.03
12	1202 2	2120211 RM136	Bates Street - Road Maintenance	\$0.00	\$0.00	\$0.00	\$0.00	\$698.00
12	1202 2	2120211 RM137	Mitchell Street - Road Maintenance	\$0.00	\$0.00	\$0.00	\$0.00	\$686.64
12	1202 2	2120211 RM138	Fifth Street - Road Maintenance	\$0.00	\$0.00	\$0.00	\$0.00	\$10.00
12	1202 2	2120211 RM139	Queen Street - Road Maintenance	\$0.00	\$0.00	\$0.00	\$0.00	\$0.00
12	1202 2	2120211 RM140	Coronation Street - Road Maintenance	\$0.00	\$0.00	\$0.00	\$0.00	\$2,634.39
12	1202 2	2120211 RM141	Duff Street - Road Maintenance	\$0.00	\$0.00	\$0.00	\$0.00	\$137.54
12	1202 2	2120211 RM142	French Avenue - Road Maintenance	\$0.00	\$0.00	\$0.00	\$0.00	\$0.00
12	1202 2	2120211 RM144	Woolgar Avenue - Road Maintenance	\$0.00	\$0.00	\$0.00	\$0.00	\$27.55
12	1202 2	2120211 RM145	King Street - Road Maintenance	\$0.00	\$0.00	\$0.00	\$0.00	\$10.00
12	1202 2	2120211 RM146	George Street - Road Maintenance	\$0.00	\$0.00	\$0.00	\$0.00	\$0.00
12	1202 2	2120211 RM147	Pollock Avenue - Road Maintenance	\$0.00	\$0.00	\$0.00	\$0.00	\$671.99
12	1202 2	2120211 RM148	Caw Street - Road Maintenance	\$0.00	\$0.00	\$0.00	\$0.00	\$498.74
12	1202 2	2120211 RM149	Endersbee Street - Road Maintenance	\$0.00	\$0.00	\$0.00	\$0.00	\$1,903.65
12	1202 2	2120211 RM150	Kitchener Road - Road Maintenance	\$0.00	\$0.00	\$0.00	\$0.00	\$10.00
12	1202 2	2120211 RM151	Growden Street - Road Maintenance	\$0.00	\$0.00	\$0.00	\$0.00	\$0.00
12	1202 2	2120211 RM152	Cunningham Street - Road Maintenance	\$0.00	\$0.00	\$0.00	\$0.00	\$216.65
12	1202 2	2120211 RM153	Throssell Road - Road Maintenance	\$0.00	\$0.00	\$0.00	\$0.00	\$0.00
12	1202 2	2120211 RM154	Mary Street - Road Maintenance	\$0.00	\$0.00	\$0.00	\$0.00	\$0.00
12	1202 2	2120211 RM155	Hobbs Road - Road Maintenance	\$0.00	\$0.00	\$0.00	\$0.00	\$3,960.18
12	1202 2	2120211 RM156	Hart Street - Road Maintenance	\$0.00	\$0.00	\$0.00	\$0.00	\$1,940.55
12	1202 2	2120211 RM157	Haig Road - Road Maintenance	\$0.00	\$0.00	\$0.00	\$0.00	\$371.97
12	1202 2	2120211 RM167	Council Road - Road Maintenance	\$0.00	\$0.00	\$0.00	\$0.00	\$85.05
12	1202 2	2120211 RM168	Kendall Street - Road Maintenance	\$0.00	\$0.00	\$0.00	\$0.00	\$111.95
12	1202 2	2120211 RM169	Snell Street - Road Maintenance	\$0.00	\$0.00	\$0.00	\$0.00	\$233.89
12	1202 2	2120211 RM170	Pioneer Road - Road Maintenance	\$0.00	\$0.00	\$0.00	\$0.00	\$85.05
12	1202 2	2120211 RM176	Cummings Street - Road Maintenance	\$0.00	\$0.00	\$0.00	\$0.00	\$127.54
12	1202 2	2120211 RM187	Pool Road - Road Maintenance	\$0.00	\$0.00	\$0.00	\$0.00	\$152.54
12	1202 2	2120211 RM194	Priestley Street - Road Maintenance	\$0.00	\$0.00	\$0.00	\$0.00	\$464.99
12	1202 2	2120211 RM195	Hill Road - Road Maintenance	\$0.00	\$0.00	\$0.00	\$0.00	\$0.00
12	1202 2	2120211 RM196	Boyd Road - Road Maintenance	\$0.00	\$0.00	\$0.00	\$0.00	\$101.95
12	1202 2	2120211 RM212	Yorrell Way - Road Maintenance	\$0.00	\$0.00	\$0.00	\$0.00	\$464.99
12	1202 2	2120211 RM213	Gamenya Avenue - Road Maintenance	\$0.00	\$0.00	\$0.00	\$0.00	\$220.36
12	1202 2	2120211 RM220	Acacia Way - Road Maintenance	\$0.00	\$0.00	\$0.00	\$0.00	\$394.34
12	1202 2	2120211 RM250	Whitfield Way - Road Maintenance	\$0.00	\$0.00	\$0.00	\$0.00	\$1,890.72
12	1202 2	2120211 RM265	Lewis Way - Road Maintenance	\$0.00	\$0.00	\$0.00	\$0.00	\$305.81
12	1202 2	2120211 RM271	Service Lane 11 Kitchener Rd - Road Maintenance	\$0.00	\$0.00	\$0.00	\$0.00	\$162.90

12	1202 2	2120211 RM277	South Avenue - Road Maintenance	\$0.00	\$0.00	\$0.00	\$0.00	\$557.28
12	1202 2	2120211 RM293	Maiolo Way - Road Maintenance	\$0.00	\$0.00	\$0.00	\$0.00	\$223.89
12	1202 2	2120212	ROADM - Road Maintenance - Sealed Outside BUA					
12	1202 2	2120212 RM000	Roadm - Rd Maint - Sealed Outside (Budget Only)	\$0.00	\$0.00	\$0.00	\$0.00	\$0.00
12	1202 2	2120212 RM001	Chandler Road - Road Maintenance	\$0.00	\$0.00	\$0.00	\$0.00	\$820.76
12	1202 2	2120212 RM002	Hines Hill Road - Road Maintenance	\$0.00	\$0.00	\$0.00	\$0.00	\$75.00
12	1202 2	2120212 RM003	Bullshead Road - Road Maintenance	\$0.00	\$0.00	\$0.00	\$0.00	\$574.80
12	1202 2	2120212 RM004	Brissenden Road - Road Maintenance	\$0.00	\$0.00	\$0.00	\$0.00	\$0.00
12	1202 2	2120212 RM005	Burracoppin-Campion Road - Road Maintenance	\$0.00	\$0.00	\$0.00	\$0.00	\$2,991.50
12	1202 2	2120212 RM006	Nangeenan North Road - Road Maintenance	\$0.00	\$0.00	\$0.00	\$0.00	\$3,635.66
12	1202 2	2120212 RM008	Knungajin-Merredin Road - Road Maintenance	\$0.00	\$0.00	\$0.00	\$0.00	\$0.00
12	1202 2	2120212 RM009	Hines Hill North Road - Road Maintenance	\$0.00	\$0.00	\$0.00	\$0.00	\$1,043.54
12	1202 2	2120212 RM010	Korbel West Road - Road Maintenance	\$0.00	\$0.00	\$0.00	\$0.00	\$0.00
12	1202 2	2120212 RM011	Totadgin Hall Road - Road Maintenance	\$0.00	\$0.00	\$0.00	\$0.00	\$1,118.54
12	1202 2	2120212 RM012	Nokaning West Road - Road Maintenance	\$0.00	\$0.00	\$0.00	\$0.00	\$0.00
12	1202 2	2120212 RM017	Fewster Road - Road Maintenance	\$0.00	\$0.00	\$0.00	\$0.00	\$0.00
12	1202 2	2120212 RM043	Wogarl-Muntadgin Road - Road Maintenance	\$0.00	\$0.00	\$0.00	\$0.00	\$0.00
12	1202 2	2120212 RM052	Dulyalbin Road - Road Maintenance	\$0.00	\$0.00	\$0.00	\$0.00	\$6,091.00
12	1202 2	2120212 RM054	Connell Road - Road Maintenance	\$0.00	\$0.00	\$0.00	\$0.00	\$0.00
12	1202 2	2120212 RM056	Robartson Road - Road Maintenance	\$0.00	\$0.00	\$0.00	\$0.00	\$307.07
12	1202 2	2120212 RM072	Crooks Road - Road Maintenance	\$0.00	\$0.00	\$0.00	\$0.00	\$0.00
12	1202 2	2120212 RM126	Smith Road - Road Maintenance	\$0.00	\$0.00	\$0.00	\$0.00	\$0.00
12	1202 2	2120212 RM128	Giles Road - Road Maintenance	\$0.00	\$0.00	\$0.00	\$0.00	\$0.00
12	1202 2	2120212 RM129	Rutter Road - Road Maintenance	\$0.00	\$0.00	\$0.00	\$0.00	\$263.20
12	1202 2	2120212 RM130	Giraudo Road - Road Maintenance	\$0.00	\$0.00	\$0.00	\$0.00	\$0.00
12	1202 2	2120212 RM131	Thiel Road - Road Maintenance	\$0.00	\$0.00	\$0.00	\$0.00	\$2,591.50
12	1202 2	2120213	ROADM - Road Maintenance - Gravel Outside BUA	,	,	,	,	, ,
12	1202 2	2120213 RM007	Korbrelkulling Road - Road Maintenance	\$0.00	\$0.00	\$0.00	\$0.00	\$454.88
12	1202 2	2120213 RM013	Nukarni East Road- Road Maintenance	\$0.00	\$0.00	\$0.00	\$0.00	\$0.00
12	1202 2	2120213 RM015	Burracoppin South Road - Road Maintenance	\$0.00	\$0.00	\$0.00	\$0.00	\$15,924.21
12	1202 2	2120213 RM016	Baandee South Road - Road Maintenance	\$0.00	\$0.00	\$0.00	\$0.00	\$0.00
12	1202 2	2120213 RM018	Muntadgin Road - Road Maintenance	\$0.00	\$0.00	\$0.00	\$0.00	\$0.00
12	1202 2	2120213 RM023	Pitt Road - Road Maintenance	\$0.00	\$0.00	\$0.00	\$0.00	\$2,991.50
12	1202 2	2120213 RM026	Endersbee Road - Road Maintenance	\$0.00	\$0.00	\$0.00	\$0.00	\$745.72
12	1202 2	2120213 RM042	Dunlop Road - Road Maintenance	\$0.00	\$0.00	\$0.00	\$0.00	\$1,925.21
12	1202 2	2120213 RM065	Coupar Road - Road Maintenance	\$0.00	\$0.00	\$0.00	\$0.00	\$2,353.37
12	1202 2	2120213 RM089	Belka East Road - Road Maintenance	\$0.00	\$0.00	\$0.00	\$0.00	\$212.59
12	1202 2	2120213 RM098	Liebeck Road - Road Maintenance	\$0.00	\$0.00	\$0.00	\$0.00	\$483.30
12	1202 2	2120213 RM106	Bennett Road - Road Maintenance	\$0.00	\$0.00	\$0.00	\$0.00	\$1,519.50
12	1202 2	2120213 KW100 2120214	ROADM - Road Maintenance - Formed Outside BUA	γυ.υυ	<b>90.00</b>	<b>90.00</b>	<b>90.00</b>	71,313.30
12	1202 2	2120214 2120214 RM022	Neening Road - Road Maintenance	\$0.00	\$0.00	\$0.00	\$0.00	\$14,262.14
14	1202 2	TITOTIA IVINITE	Neering nout nout maintenance	γυ.υυ	<b>90.00</b>	Ş0.00	<b>90.00</b>	717,202.17

43	4202.2	2420244 DM4027	Code Mall Book Book Male Language	<b>¢0.00</b>	60.00	60.00	60.00	¢2 200 00	
12	1202 2	2120214 RM027	Spring Well Road - Road Maintenance	\$0.00	\$0.00	\$0.00	\$0.00	\$2,200.00	
12	1202 2	2120214 RM033	Booran South Road - Road Maintenance	\$0.00	\$0.00	\$0.00	\$0.00	\$271.97	
12	1202 2	2120214 RM036	Korbel East Road - Road Maintenance	\$0.00	\$0.00	\$0.00	\$0.00	\$255.11	
12	1202 2	2120214 RM038	Hardman Road - Road Maintenance	\$0.00	\$0.00	\$0.00	\$0.00	\$0.00	
12	1202 2	2120214 RM039	Tandegin West Road - Road Maintenance	\$0.00	\$0.00	\$0.00	\$0.00	-\$262.42	
12	1202 2	2120214 RM040	Tandegin East Road - Road Maintenance	\$0.00	\$0.00	\$0.00	\$0.00	\$5,026.24	
12	1202 2	2120214 RM041	Caughey Road - Road Maintenance	\$0.00	\$0.00	\$0.00	\$0.00	\$2,378.18	
12	1202 2	2120214 RM058	Growden Road - Road Maintenance	\$0.00	\$0.00	\$0.00	\$0.00	\$3,035.37	
12	1202 2	2120214 RM073	Fourteen Mile Gate Road - Road Maintenance	\$0.00	\$0.00	\$0.00	\$0.00	\$2,897.62	
12	1202 2	2120214 RM074	Ten Mile Gate Road - Road Maintenance	\$0.00	\$0.00	\$0.00	\$0.00	\$750.00	
12	1202 2	2120214 RM078	Feineler Road - Road Maintenance	\$0.00	\$0.00	\$0.00	\$0.00	\$1,188.67	
12	1202 2	2120214 RM081	Burke Road - Road Maintenance	\$0.00	\$0.00	\$0.00	\$0.00	\$7,824.50	
12	1202 2	2120214 RM087	Fitzpatrick Road - Road Maintenance	\$0.00	\$0.00	\$0.00	\$0.00	\$1,519.50	
12	1202 2	2120214 RM088	Snell Road - Road Maintenance	\$0.00	\$0.00	\$0.00	\$0.00	\$307.07	
12	1202 2	2120214 RM100	Day Road - Road Maintenance	\$0.00	\$0.00	\$0.00	\$0.00	\$1,545.75	
12	1202 2	2120214 RM209	Della Road - Road Maintenance	\$0.00	\$0.00	\$0.00	\$0.00	\$2,591.50	
12	1202 2	2120214 RM252	Goldfields Rd - West - Road Maintenance	\$0.00	\$0.00	\$0.00	\$0.00	\$2,901.09	
12	1202 2	2120232	ROADM - Crossover Council Contribution	\$3,200.00	\$0.00	\$3,200.00	\$268.00	\$0.00	-100.00%
12	1202 2	2120234	ROADM - Street Lighting	\$175,000.00	\$0.00	\$175,000.00	\$14,583.00	\$0.00	-100.00%
12	1202 2	2120235	Safety Equipment	\$25,000.00	\$0.00	\$25,000.00	\$2,083.00	\$63.61	-96.95%
12	1202 2	2120265	ROADM - Drainage Maintenance Built Up Areas						
12	1202 2	2120265 DM000	Roadm - Drainage Maint Built Up Areas (Budget Only)	\$0.00	\$0.00	\$0.00	\$0.00	\$690.90	
12	1202 2	2120265 DM150	Kitchener Road - Drainage Maintenance	\$0.00	\$0.00	\$0.00	\$0.00	\$325.84	
12	1202 2	2120286	ROADM - Workshop/Depot Expensed Equipment	\$2,000.00	\$0.00	\$2,000.00	\$167.00	\$0.00	-100.00%
12	1202 2	2120287	ROADM - Other Expenses	\$11,000.00	\$0.00	\$11,000.00	\$1,833.00	\$0.00	-100.00%
12	1202 2	2120288	ROADM - Depot Building Operations	\$13,400.00	\$0.00	\$13,400.00	\$1,116.00	-\$203.98	-118.28%
12	1202 2	2120289	ROADM - Depot Building Maintenance	\$51,400.00	\$0.00	\$51,400.00	\$4,284.00	\$7,157.16	67.07%
12	1202 2	2120292	ROADM - Depreciation	\$2,960,700.00	\$0.00	\$2,960,700.00	\$246,725.00	\$0.00	-100.00%
Ope	rating Expen	diture Total		\$3,241,700.00	\$0.00	\$3,241,700.00	\$271,059.00	\$127,262.48	
12	1202 3	3120200	ROADM - Street Lighting Subsidy	-\$22,000.00	\$0.00	-\$22,000.00	-\$1,833.00	\$0.00	-100.00%
12	1202 3	3120201	ROADM - Road Contribution Income	-\$80,000.00	\$0.00	-\$80,000.00	-\$13,333.00	\$0.00	-100.00%
12	1202 3	3120210	ROADM - Direct Road Grant (MRWA)	-\$315,200.00	\$0.00	-\$315,200.00	-\$26,267.00	\$0.00	-100.00%
12	1202 3	3120220	ROADM - Sale of Scrap	\$0.00	\$0.00	\$0.00	\$0.00	-\$48,301.40	
Ope	rating Incom	e Total		-\$417,200.00	\$0.00	-\$417,200.00	-\$41,433.00	-\$48,301.40	
Mai	ntenance - St	reets, Roads, Bridge	s & Depots Total	\$2,824,500.00	\$0.00	\$2,824,500.00	\$229,626.00	\$127,262.48	
12	1203 2	2120391	PLANT - Loss on Disposal of Assets	\$8,700.00	\$0.00	\$8,700.00	\$0.00	\$0.00	
Ope	rating Expend	diture Total		\$8,700.00	\$0.00	\$8,700.00	\$0.00	\$0.00	
12	1203 3	3120390	PLANT - Profit on Disposal of Assets	-\$75,000.00	\$0.00	-\$75,000.00	-\$6,250.00	\$0.00	-100.00%
12	1203 3	5120350	PLANT - Proceeds on Disposal of Assets	-\$159,950.00	\$0.00	-\$159,950.00	\$0.00	\$0.00	
12	1203 3	5120351	PLANT - Realisation on Disposal of Assets	\$159,950.00	\$0.00	\$159,950.00	\$0.00	\$0.00	
Ope	rating Incom	e Total	·	-\$75,000.00	\$0.00	-\$75,000.00	-\$6,250.00	\$0.00	
•	•							•	

12	1203 4	4120330	PLANT - Plant & Equipment (Capital)	\$596,000.00	\$0.00	\$596,000.00	\$49,667.00	\$0.00	-100.00%
Capi	tal Expenditu	ure Total		\$596,000.00	\$0.00	\$596,000.00	\$49,667.00	\$0.00	
Roa	d Plant Purch	ases Total		\$529,700.00	\$0.00	\$529,700.00	\$43,417.00	\$0.00	
12	1205 2	2120500	LICENSING - Employee Costs	\$82,850.00	\$0.00	\$82,850.00	\$6,904.00	\$5,489.62	-20.49%
12	1205 2	2120599	LICENSING - Administration Allocated	\$26,000.00	\$0.00	\$26,000.00	\$2,167.00	\$1,717.18	-20.76%
Ope	rating Expen	diture Total		\$108,850.00	\$0.00	\$108,850.00	\$9,071.00	\$7,206.80	
12	1205 3	3120502	LICENSING - Transport Licensing Commission	-\$76,000.00	\$0.00	-\$76,000.00	-\$6,333.00	-\$5,374.05	-15.14%
Ope	rating Incom	e Total		-\$76,000.00	\$0.00	-\$76,000.00	-\$6,333.00	-\$5,374.05	
Traf	fic Control (V	ehicle Licensing) Tot	al	\$32,850.00	\$0.00	\$32,850.00	\$2,738.00	\$1,832.75	
12	1207 2	2120752	WATER - Consultants	\$0.00	\$0.00	\$0.00	\$0.00	\$0.00	
12	1207 2	2120800	WATER - Projects	\$0.00	\$0.00	\$0.00	\$0.00	\$37.52	
Ope	rating Expen	diture Total		\$0.00	\$0.00	\$0.00	\$0.00	\$37.52	
12	1207 3	3120750	WATER - Community Water Supply Program - Grant 1	-\$39,600.00	\$0.00	-\$39,600.00	-\$3,300.00	\$0.00	-100.00%
12	1207 3	3120751	WATER - Community Water Supply Program - Grant 2.	-\$90,000.00	\$0.00	-\$90,000.00	-\$7,500.00	\$0.00	-100.00%
Ope	rating Incom	e Total		-\$129,600.00	\$0.00	-\$129,600.00	-\$10,800.00	\$0.00	
12	1207 4	4120790	WATER - Infrastructure Other (Capital)						
12	1207 4	4120790 WC002	Watersmart Farms - Desalination Project	\$30,650.00	\$0.00	\$30,650.00	\$2,554.00	\$5,400.00	111.43%
12	1207 4	4120790 WC003	MRWN Upgrade	\$106,000.00	\$0.00	\$106,000.00	\$8,833.00	\$1,235.00	-86.02%
Capi	tal Expenditu	ıre Total		\$30,650.00	\$0.00	\$30,650.00	\$2,554.00	\$6,635.00	
Wat	er Transport	Facilities Total		\$7,050.00	\$0.00	\$7,050.00	\$587.00	\$6,672.52	
Trar	sport Total			\$1,770,600.00	\$0.00	\$1,770,600.00	\$141,076.00	-\$311,646.65	
13	1302 2	2130200	TOURISM - Employee Costs	\$203,050.00	\$0.00	\$203,050.00	\$16,921.00	\$12,345.41	-27.04%
13	1302 2	2130240	TOURISM - Public Relations & Area Promotion						
13	1302 2	2130240 W0176	Postage & Freight	\$0.00	\$0.00	\$0.00	\$0.00	\$0.00	
13	1302 2	2130240 W0179	Merredin Marketing	\$1,000.00	\$0.00	\$1,000.00	\$83.00	\$0.00	-100.00%
13	1302 2	2130240 W0180	Photograph Inventory	\$1,000.00	\$0.00	\$1,000.00	\$83.00	\$0.00	-100.00%
13	1302 2	2130240 W0182	Strategic Marketing	\$8,000.00	\$0.00	\$8,000.00	\$667.00	\$0.00	-100.00%
13	1302 2	2130240 W0183	Website Design	\$7,000.00	\$0.00	\$7,000.00	\$583.00	\$0.00	-100.00%
13	1302 2	2130287	TOURISM - Other Expenses						
13	1302 2	2130287 W0188	Phone, Postage & Freight	\$2,000.00	\$0.00	\$2,000.00	\$167.00	\$134.12	-19.69%
13	1302 2	2130287 W0189	Office Expenses	\$3,000.00	ć0 00	¢2 000 00	\$250.00	\$0.00	-100.00%
13			•	\$3,000.00	\$0.00	\$3,000.00	Ψ=50.00	•	
	1302 2	2130287 W0190	It Expenses	\$2,000.00	\$0.00 \$0.00	\$2,000.00	\$166.00	\$65.00	-60.84%
13	1302 2 1302 2		It Expenses Membership/Associations						-60.84% -70.74%
13 13		2130287 W0190	•	\$2,000.00	\$0.00	\$2,000.00	\$166.00	\$65.00	
	1302 2	2130287 W0190 2130287 W0191	Membership/Associations	\$2,000.00 \$2,800.00	\$0.00 \$0.00	\$2,000.00 \$2,800.00	\$166.00 \$233.00	\$65.00 \$68.18	-70.74%
13	1302 2 1302 2	2130287 W0190 2130287 W0191 2130287 W0192	Membership/Associations Minor Furniture & Equipment	\$2,000.00 \$2,800.00 \$1,500.00	\$0.00 \$0.00 \$0.00	\$2,000.00 \$2,800.00 \$1,500.00	\$166.00 \$233.00 \$125.00	\$65.00 \$68.18 \$199.40	-70.74% 59.52%
13 13	1302 2 1302 2 1302 2	2130287 W0190 2130287 W0191 2130287 W0192 2130287 W0195	Membership/Associations Minor Furniture & Equipment Merchandise & Consignment	\$2,000.00 \$2,800.00 \$1,500.00 \$17,000.00	\$0.00 \$0.00 \$0.00 \$0.00	\$2,000.00 \$2,800.00 \$1,500.00 \$17,000.00	\$166.00 \$233.00 \$125.00 \$1,417.00	\$65.00 \$68.18 \$199.40 \$324.64	-70.74% 59.52% -77.09%
13 13 13	1302 2 1302 2 1302 2 1302 2	2130287 W0190 2130287 W0191 2130287 W0192 2130287 W0195 2130287 W0199	Membership/Associations Minor Furniture & Equipment Merchandise & Consignment Transwa	\$2,000.00 \$2,800.00 \$1,500.00 \$17,000.00 \$28,000.00	\$0.00 \$0.00 \$0.00 \$0.00 \$0.00	\$2,000.00 \$2,800.00 \$1,500.00 \$17,000.00 \$28,000.00	\$166.00 \$233.00 \$125.00 \$1,417.00 \$2,333.00	\$65.00 \$68.18 \$199.40 \$324.64 \$2,017.91	-70.74% 59.52% -77.09% -13.51%
13 13 13 13	1302 2 1302 2 1302 2 1302 2 1302 2	2130287 W0190 2130287 W0191 2130287 W0192 2130287 W0195 2130287 W0199 2130287 W0209	Membership/Associations Minor Furniture & Equipment Merchandise & Consignment Transwa Regional Marketing Initiatives & Advertising	\$2,000.00 \$2,800.00 \$1,500.00 \$17,000.00 \$28,000.00 \$3,000.00	\$0.00 \$0.00 \$0.00 \$0.00 \$0.00 \$0.00	\$2,000.00 \$2,800.00 \$1,500.00 \$17,000.00 \$28,000.00 \$3,000.00	\$166.00 \$233.00 \$125.00 \$1,417.00 \$2,333.00 \$250.00	\$65.00 \$68.18 \$199.40 \$324.64 \$2,017.91 \$1,589.00	-70.74% 59.52% -77.09% -13.51% 535.60%
13 13 13 13 13	1302 2 1302 2 1302 2 1302 2 1302 2 1302 2	2130287 W0190 2130287 W0191 2130287 W0192 2130287 W0195 2130287 W0199 2130287 W0209 2130287 W0210	Membership/Associations Minor Furniture & Equipment Merchandise & Consignment Transwa Regional Marketing Initiatives & Advertising Trade Shows	\$2,000.00 \$2,800.00 \$1,500.00 \$17,000.00 \$28,000.00 \$3,000.00 \$2,000.00	\$0.00 \$0.00 \$0.00 \$0.00 \$0.00 \$0.00 \$0.00	\$2,000.00 \$2,800.00 \$1,500.00 \$17,000.00 \$28,000.00 \$3,000.00 \$2,000.00	\$166.00 \$233.00 \$125.00 \$1,417.00 \$2,333.00 \$250.00 \$167.00	\$65.00 \$68.18 \$199.40 \$324.64 \$2,017.91 \$1,589.00 \$0.00	-70.74% 59.52% -77.09% -13.51% 535.60% -100.00%
13 13 13 13 13 13	1302 2 1302 2 1302 2 1302 2 1302 2 1302 2 1302 2	2130287 W0190 2130287 W0191 2130287 W0192 2130287 W0195 2130287 W0199 2130287 W0209 2130287 W0210 2130287 W0211	Membership/Associations Minor Furniture & Equipment Merchandise & Consignment Transwa Regional Marketing Initiatives & Advertising Trade Shows Pioneer Pathways	\$2,000.00 \$2,800.00 \$1,500.00 \$17,000.00 \$28,000.00 \$3,000.00 \$2,000.00 \$4,500.00	\$0.00 \$0.00 \$0.00 \$0.00 \$0.00 \$0.00 \$0.00 \$0.00	\$2,000.00 \$2,800.00 \$1,500.00 \$17,000.00 \$28,000.00 \$3,000.00 \$2,000.00 \$4,500.00	\$166.00 \$233.00 \$125.00 \$1,417.00 \$2,333.00 \$250.00 \$167.00 \$375.00	\$65.00 \$68.18 \$199.40 \$324.64 \$2,017.91 \$1,589.00 \$0.00 \$0.00	-70.74% 59.52% -77.09% -13.51% 535.60% -100.00%

13	1302 2	2130287 W0214	Training Opportunities	\$2,000.00	\$0.00	\$2,000.00	\$167.00	\$0.00	-100.00%
13	1302 2	2130287 W0216	Merredin Brochure	\$6,000.00	\$0.00	\$6,000.00	\$500.00	\$0.00	-100.00%
13	1302 2	2130287 W0219	Signage & Marketing Equipment	\$3,500.00	\$0.00	\$3,500.00	\$292.00	\$0.00	-100.00%
13	1302 2	2130287 W0220	Hire Bike Mtce	\$0.00	\$0.00	\$0.00	\$0.00	\$0.00	200.0070
13	1302 2	2130288	TOURISM - Building Operations	*****	7	7	7	7	
13	1302 2	2130288 BO003	Visitors Centre - Building Operations	\$23,300.00	\$0.00	\$23,300.00	\$1,941.00	\$210.85	-89.14%
13	1302 2	2130289	TOURISM - Building Maintenance	, .,	,	, -,	, ,-	,	
13	1302 2	2130289 BM003	Visitors Centre - Building Maintenance	\$4,600.00	\$0.00	\$4,600.00	\$384.00	\$1,141.25	197.20%
13	1302 2	2130289 W0230	Buildings Maintenance	\$0.00	\$0.00	\$0.00	\$0.00	\$0.00	
13	1302 2	2130292	TOURISM - Depreciation	\$17,500.00	\$0.00	\$17,500.00	\$1,458.00	\$0.00	-100.00%
13	1302 2	2130293	TOUR - Visitors Centre Relocation	\$0.00	\$0.00	\$0.00	\$0.00	\$0.00	
13	1302 2	2130299	TOURISM - Administration Allocated	\$104,000.00	\$0.00	\$104,000.00	\$11,981.00	\$6,868.71	-42.67%
Ope	rating Expen	diture Total		\$481,750.00	\$0.00	\$481,750.00	\$43,460.00	\$24,964.47	
13	1302 3	3130201	TOURISM - Reimbursements	-\$28,000.00	\$0.00	-\$28,000.00	-\$2,333.00	-\$2,974.89	27.51%
13	1302 3	3130235	TOURISM - Other Income Relating to Tourism & A	rea Promotion					
13	1302 3	3130235 W0250	Eastern Wheatbelt Holiday Planner	-\$35,000.00	\$0.00	-\$35,000.00	-\$2,918.00	\$0.00	-100.00%
13	1302 3	3130235 W0251	Central Wheatbelt Map	-\$8,000.00	\$0.00	-\$8,000.00	-\$668.00	\$0.00	-100.00%
13	1302 3	3130235 W0252	Merredin Brochures	-\$12,000.00	\$0.00	-\$12,000.00	-\$1,001.00	\$0.00	-100.00%
13	1302 3	3130235 W0256	Tourism Package Income	\$0.00	\$0.00	\$0.00	\$0.00	\$0.00	
13	1302 3	3130235 W0258	Regional Brochure Postage	\$0.00	\$0.00	\$0.00	\$0.00	\$0.00	
13	1302 3	3130235 W0270	Cwvc Annual Memberships	-\$16,900.00	\$0.00	-\$16,900.00	-\$1,409.00	\$0.00	-100.00%
13	1302 3	3130235 W0271	Consignment Merchandise	-\$9,000.00	\$0.00	-\$9,000.00	-\$751.00	-\$121.36	-83.84%
13	1302 3	3130235 W0273	Merchandise Income	-\$9,000.00	\$0.00	-\$9,000.00	-\$751.00	-\$941.85	25.41%
13	1302 3	3130235 W0274	All Other Vc Income	-\$1,000.00	\$0.00	-\$1,000.00	-\$84.00	-\$12.01	-85.70%
13	1302 3	3130835	OTHER ECON - Other Income	-\$400.00	\$0.00	-\$400.00	-\$33.00	\$0.00	-100.00%
13	1302 3	3130835 CDI006	Christmas/Gala Night	\$0.00	\$0.00	\$0.00	\$0.00	\$0.00	
Ope	rating Incom	e Total		-\$119,300.00	\$0.00	-\$119,300.00	-\$9,948.00	-\$4,050.11	
Tou	rism And Are	a Promotion Total		\$362,450.00	\$0.00	\$362,450.00	\$33,512.00	\$20,914.36	
13	1303 2	2130300	BUILD - Employee Costs	\$183,900.00	\$0.00	\$183,900.00	\$15,325.00	\$10,688.29	-30.26%
13	1303 2	2130310	BUILD - Motor Vehicle Expenses	\$4,000.00	\$0.00	\$4,000.00	\$333.00	\$0.00	-100.00%
13	1303 2	2130350	BUILD - Contract Building Services	\$10,000.00	\$0.00	\$10,000.00	\$833.00	\$0.00	-100.00%
13	1303 2	2130387	BUILD - Other Expenses	\$3,100.00	\$0.00	\$3,100.00	\$258.00	\$0.00	-100.00%
13	1303 2	2130392	BUILD - Depreciation	\$22,000.00	\$0.00	\$22,000.00	\$1,833.00	\$0.00	-100.00%
13	1303 2	2130399	BUILD - Administration Allocated	\$78,000.00	\$0.00	\$78,000.00	\$6,500.00	\$5,151.53	-20.75%
Ope	rating Expen	diture Total		\$301,000.00	\$0.00	\$301,000.00	\$25,082.00	\$15,839.82	
13	1303 3	3130302	BUILD - Commissions - BSL & CTF	-\$200.00	\$0.00	-\$200.00	-\$17.00	\$0.00	-100.00%
13	1303 3	3130320	BUILD - Fees & Charges (Licences)	-\$15,000.00	\$0.00	-\$15,000.00	-\$1,250.00	-\$259.90	-79.21%
13	1303 3	3130335	BUILD - Other Income	-\$500.00	\$0.00	-\$500.00	-\$42.00	\$0.00	-100.00%
	rating Incom			-\$15,700.00	\$0.00	-\$15,700.00	-\$1,309.00	-\$259.90	
Buil	ding Control	Total		\$285,300.00	\$0.00	\$285,300.00	\$23,773.00	\$15,579.92	
13	1308 2	2130800	OTH ECON - Employee Costs	\$0.00	\$0.00	\$0.00	\$0.00	\$0.00	

13	1308 2	2130810	OTH ECON - Motor Vehicle Expenses	\$0.00	\$0.00	\$0.00	\$0.00	\$0.00	
13	1308 2	2130810	OTH ECON - Communication Expenses	\$500.00	\$0.00	\$500.00	\$42.00	\$0.00	-100.00%
13	1308 2	2130825	OTH ECON - Standpipe Maintenance/Operations	<b>γ300.00</b>	Ş0.00	\$500.00	у <del>-</del> -2.00	70.00	100.0070
13	1308 2	2130865 W0262	Stand Pipes	\$50,400.00	\$0.00	\$50,400.00	\$4,200.00	\$1,919.00	-54.31%
13	1308 2	2130887	OTH ECON - Other Expenditure	<del>750,400.00</del>	Ç0.00	\$50, <del>4</del> 00.00	γ <del>-1</del> ,200.00	<b>Ψ1,313.00</b>	34.3170
13	1308 2	2130899	OTH ECON - Administration Allocated	\$104,000.00	\$0.00	\$104,000.00	\$8,667.00	\$6,868.71	-20.75%
	rating Expend		7 The Edot Frammstration Find Cated	\$154,900.00	\$0.00	\$154,900.00	\$12,909.00	\$8,787.71	20.7370
13	1308 3	3130821	OTH ECON - Standpipe Income	-\$10,000.00	\$0.00	-\$10,000.00	-\$833.00	\$0.00	-100.00%
13	1308 3	3130835 CDI034	Events Trailer Hire	-\$400.00	\$0.00	-\$400.00	-\$34.00	\$0.00	-100.00%
	rating Income		Liens Haller Hile	-\$10,400.00	\$0.00	-\$10,400.00	-\$867.00	\$0.00	100.0070
13	1308 4	4130890	OTH ECON - Infrastructure Other (Capital)	\$0.00	\$0.00	\$0.00	\$0.00	\$0.00	
	tal Expenditu		office of the (capital)	\$0.00	\$0.00	\$0.00	\$0.00	\$0.00	
		Services Total		\$144,500.00	\$0.00	\$144,500.00	\$12,042.00	\$8,787.71	
	omic Service			\$792,250.00	\$0.00	\$792,250.00	\$69,327.00	\$45,281.99	
14	1401 2	2140187	PRIVATE - Other Expenses	7732,230.00	70.00	Ψ732,230.00	φυ <b>σ,327.00</b>	Ţ <del>-1</del> 3,201.33	
14	1401 2	2140187 PW000	Private Works General (Budgeting Only)	\$0.00	\$0.00	\$0.00	\$0.00	\$0.00	
	rating Expend		Tittate Works Scheral (Badgeting Smy)	\$0.00	\$0.00	\$0.00	\$0.00	\$0.00	
14	1401 3	3140120	PRIVATE - Private Works Income	-\$12,000.00	\$0.00	-\$12,000.00	-\$1,000.00	-\$36,000.00	3500.00%
	rating Income		THE THREE WORKS INCOME	-\$12,000.00	\$0.00	-\$12,000.00	-\$1,000.00	-\$36,000.00	3300.0070
•	te Works To			-\$12,000.00	\$0.00	-\$12,000.00	-\$1,000.00	-\$36,000.00	
14	1402 2	2140200	ADMIN - Employee Costs	\$1,541,000.00	\$0.00	\$1,541,000.00	\$128,417.00	\$81,938.70	-36.19%
14	1402 2	2140203	ADMIN - Uniforms	\$8,000.00	\$0.00	\$8,000.00	\$667.00	\$88.00	-86.81%
14	1402 2	2140204	ADMIN - Training & Development	\$65,000.00	\$0.00	\$65,000.00	\$5,417.00	\$4,414.07	-18.51%
14	1402 2	2140206	ADMIN - Fringe Benefits Tax (FBT)	\$82,000.00	\$0.00	\$82,000.00	\$6,833.00	\$0.00	-100.00%
14	1402 2	2140210	ADMIN - Motor Vehicle Expenses	\$42,000.00	\$0.00	\$42,000.00	\$3,500.00	\$0.00	-100.00%
14	1402 2	2140215	ADMIN - Printing and Stationery	\$23,000.00	\$0.00	\$23,000.00	\$1,917.00	\$2,837.94	48.04%
14	1402 2	2140216	ADMIN - Postage and Freight	\$8,000.00	\$0.00	\$8,000.00	\$667.00	\$75.60	-88.67%
14	1402 2	2140220	ADMIN - Communication Expenses	\$16,500.00	\$0.00	\$16,500.00	\$1,375.00	\$527.24	-61.66%
14	1402 2	2140221	ADMIN - Information Technology	, ,,,,,,,,,,,,,,,,,,,,,,,,,,,,,,,,,,,,,	,	, ,,,,,,,,,,,,,,,,,,,,,,,,,,,,,,,,,,,,,	, ,	, -	
14	1402 2	2140221 W0060	Corporate Business System	\$77,000.00	\$0.00	\$77,000.00	\$6,417.00	\$67,834.66	957.11%
14	1402 2	2140221 W0061	3Rd Party Mtce Agreements	\$92,000.00	\$0.00	\$92,000.00	\$7,667.00	\$0.00	-100.00%
14	1402 2	2140221 W0062	Other Computer Software Expenses	\$71,000.00	\$0.00	\$71,000.00	\$5,917.00	\$26.35	-99.55%
14	1402 2	2140221 W0066	It Equipment	\$35,000.00	\$0.00	\$35,000.00	\$2,917.00	\$0.00	-100.00%
14	1402 2	2140222	ADMIN - Security	\$2,000.00	\$0.00	\$2,000.00	\$167.00	\$0.00	-100.00%
14	1402 2	2140223	ADMIN - Equipment and Furniture (Op)	\$6,000.00	\$0.00	\$6,000.00	\$500.00	\$0.00	-100.00%
14	1402 2	2140225	ADMIN - WHS	\$12,500.00	\$0.00	\$12,500.00	\$1,041.00	\$0.00	-100.00%
14	1402 2	2140226	ADMIN - Office Equipment Mtce	\$2,000.00	\$0.00	\$2,000.00	\$167.00	\$0.00	-100.00%
14	1402 2	2140230	ADMIN - Insurance Expenses (Other than Bldg and W/Com	\$108,400.00	\$0.00	\$108,400.00	\$9,033.00	\$0.00	-100.00%
14	1402 2	2140240	ADMIN - Advertising and Promotion	\$14,000.00	\$0.00	\$14,000.00	\$1,167.00	\$222.12	-80.97%
14	1402 2	2140242	ADMIN - Long Service Leave	\$0.00	\$0.00	\$0.00	\$0.00	\$0.00	
14	1402 2	2140252	ADMIN - Consultants	\$78,400.00	\$0.00	\$78,400.00	\$6,533.00	\$0.00	-100.00%
				. ,	,	. ,	. ,	,	

14	1402 2	2140265	ADMIN - Grounds Maintenance	\$0.00	\$0.00	\$0.00	\$0.00	\$0.00	
14	1402 2	2140282	ADMIN - Bad Debts Expense	\$2,000.00	\$0.00	\$2,000.00	\$167.00	\$0.00	-100.00%
14	1402 2	2140284	ADMIN - Audit Fees	\$33,000.00	\$0.00	\$33,000.00	\$2,750.00	\$0.00	-100.00%
14	1402 2	2140285	ADMIN - Legal Expenses	\$20,000.00	\$0.00	\$20,000.00	\$1,667.00	\$0.00	-100.00%
14	1402 2	2140286	ADMIN - Expensed Minor Asset Purchases	\$7,000.00	\$0.00	\$7,000.00	\$583.00	\$0.00	-100.00%
14	1402 2	2140287	ADMIN - Other Expenses	\$30,000.00	\$0.00	\$30,000.00	\$2,500.00	\$1,271.91	-49.12%
14	1402 2	2140288	ADMIN - Building Operations	\$30,000.00	70.00	750,000.00	72,300.00	71,271.31	43.1270
14	1402 2	2140288 BO001	Administration Building - Building Operations	\$80,150.00	\$0.00	\$80,150.00	\$6,678.00	\$11,876.56	77.85%
14	1402 2	2140289	ADMIN - Building Maintenance	\$60,130.00	70.00	700,130.00	30,078.00	711,070.50	77.0370
14	1402 2	2140289 BM001	Administration Building - Building Maintenance	\$20,000.00	\$0.00	\$20,000.00	\$1,667.00	\$604.68	-63.73%
14	1402 2	2140292	ADMIN - Depreciation	\$124,000.00	\$0.00	\$124,000.00	\$10,354.00	\$0.00	-100.00%
14	1402 2	2140292	ADMIN - Depreciation  ADMIN - Administration Overheads Recovered	-\$2,599,950.00	\$0.00	-\$2,599,950.00	-\$216,664.00	-\$171,717.83	-20.74%
	rating Expen		ADIVIIN - Autiliiisti ationi Overneaus Necovereu	\$0.00	\$0.00 <b>\$0.00</b>	\$0.00	\$21.00	\$0.00	-20.7470
		tration Overheads To	ntal	\$0.00	\$0.00	\$0.00	\$21.00	\$0.00	
14	1403 2	2140300	PWO - Employee Costs	\$504,650.00	\$0.00	\$504,650.00	\$42,054.00	\$37,250.42	-11.42%
14	1403 2	2140300	PWO - Unrecognised Staff Liabilities	\$0.00	\$0.00	\$0.00	\$0.00	\$0.00	-11.42/0
14	1403 2	2140301	PWO - Uniforms	\$0.00	\$0.00	\$0.00	\$0.00	\$0.00	
14	1403 2	2140303	PWO - Training & Development	\$73,000.00	\$0.00	\$73,000.00	\$6,084.00	\$329.39	-94.59%
14	1403 2	2140304	PWO - Recruitment	\$2,000.00	\$0.00	\$2,000.00	\$167.00	\$0.00	-100.00%
14	1403 2	2140303	PWO - Protective Clothing	\$2,000.00	\$0.00	\$2,000.00	\$167.00	\$54.55	-67.34%
14	1403 2	2140307	PWO - Motor Vehicle Expenses	\$45,000.00	\$0.00	\$45,000.00	\$3,750.00	\$0.00	-100.00%
14	1403 2	2140310	PWO - Consultancy	\$30,000.00	\$0.00	\$30,000.00	\$2,500.00	\$0.00	-100.00%
14	1403 2	2140311	PWO - Printing and Stationery	\$2,000.00	\$0.00	\$2,000.00	\$166.00	\$0.00	-100.00%
14	1403 2	2140313	PWO - Communication Expenses	\$2,800.00	\$0.00	\$2,800.00	\$233.00	\$20.00	-91.42%
14	1403 2	2140323	PWO - Sick Pay	\$45,100.00	\$0.00	\$45,100.00	\$3,758.00	\$3,696.51	-1.64%
14	1403 2	2140323	PWO - Annual Leave	\$90,100.00	\$0.00	\$90,100.00	\$7,508.00	\$3,752.52	-50.02%
14	1403 2	2140324	PWO - Public Holidays	\$45,100.00	\$0.00	\$45,100.00	\$3,758.00	\$0.00	-100.00%
14	1403 2	2140323	PWO - Supervision	\$43,100.00	\$0.00	\$0.00	\$0.00	\$0.00	-100.00%
14	1403 2	2140328	PWO - WHS and Toolbox Meetings	\$36,000.00	\$0.00	\$36,000.00	\$2,999.00	\$997.11	-66.75%
14	1403 2	2140330	PWO - Subscriptions & Memberships	\$20,000.00	\$0.00	\$20,000.00	\$1,667.00	\$0.00	-100.00%
14	1403 2	2140341	PWO - Maintenance/Operations	\$1,000.00	\$0.00	\$1,000.00	\$83.00	\$0.00	-100.00%
14	1403 2	2140386	PWO - Expensed Minor Asset Purchases	\$10,000.00	\$0.00	\$10,000.00	\$833.00	\$6,930.88	732.04%
14	1403 2	2140387	PWO - Other Expenses	\$6,500.00	\$0.00	\$6,500.00	\$542.00	\$80.00	-85.24%
14	1403 2	2140397	PWO - Depreciation	\$0.00	\$0.00	\$0.00	\$0.00	\$0.00	-83.2470
14	1403 2	2140392	PWO - LESS Allocated to Works (PWO's)	-\$1,331,450.00	\$0.00	-\$1,331,450.00	-\$110,955.00	-\$125,832.70	13.41%
14	1403 2	2140399	PWO - Administration Allocated	\$416,200.00	\$0.00	\$416,200.00	\$47,946.00	\$27,474.90	-42.70%
	rating Expen		r WO - Administration Anocated	\$0.00	\$0.00 <b>\$0.00</b>	\$0.00	\$13,260.00	-\$45,246.42	-42.7070
14	1403 3	3140301	PWO - Other Reimbursements	-\$100.00	\$0.00	-\$100.00	-\$8.00	\$0.00	-100.00%
	rating Incom		1 WO Other Reimbursemetts	-\$100.00 - <b>\$100.00</b>	\$0.00 <b>\$0.00</b>	-\$100.00 -\$100.00	-\$8.00 - <b>\$8.00</b>	\$0.00 \$0.00	100.0070
•	-	erheads Total		-\$100.00 -\$100.00	\$0.00 \$0.00	-\$100.00 -\$100.00	\$13,252.00	-\$45,246.42	
14	1404 2	2140400	POC - Internal Plant Repairs - Wages & O/Head	\$19,000.00	\$0.00	\$19,000.00	\$1,584.00	\$0.00	-100.00%
14	1404 2	Z170400	1 Oc Internal Flant Nepalls - wages & Officau	\$13,000.00	Ş0.00	213,000.00	71,304.00	ŞU.00	100.0070

14	1404 2	2140411	POC - External Parts & Repairs	\$210,000.00	\$0.00	\$210,000.00	\$17,500.00	\$30,119.59	72.11%
14	1404 2	2140412	POC - Fuels and Oils	\$215,000.00	\$0.00	\$215,000.00	\$17,917.00	\$9,340.61	-47.87%
14	1404 2	2140413	POC - Tyres and Tubes	\$20,000.00	\$0.00	\$20,000.00	\$1,667.00	\$2,360.00	41.57%
14	1404 2	2140416	POC - Licences/Registrations	\$11,000.00	\$0.00	\$11,000.00	\$917.00	\$0.00	-100.00%
14	1404 2	2140417	POC - Insurance Expenses	\$32,000.00	\$0.00	\$32,000.00	\$2,667.00	\$0.00	-100.00%
14	1404 2	2140418	POC - Expendable Tools / Consumables	\$5,000.00	\$0.00	\$5,000.00	\$417.00	\$97.01	-76.74%
14	1404 2	2140492	POC - Depreciation	\$447,200.00	\$0.00	\$447,200.00	\$37,981.00	\$0.00	-100.00%
14	1404 2	2140494	POC - LESS Plant Operation Costs Allocated to Works	-\$959,200.00	\$0.00	-\$959,200.00	-\$79,934.00	-\$49,156.50	-38.50%
Oper	ating Expend	diture Total		\$0.00	\$0.00	\$0.00	\$716.00	-\$7,239.29	
14	1404 3	3140410	POC - Fuel Tax Credits Grant Scheme	-\$30,000.00	\$0.00	-\$30,000.00	-\$2,500.00	-\$1,741.06	-30.36%
Oper	ating Income	e Total		-\$30,000.00	\$0.00	-\$30,000.00	-\$2,500.00	-\$1,741.06	
Plant	Operating C	Costs Total		-\$30,000.00	\$0.00	-\$30,000.00	-\$1,784.00	-\$8,980.35	
14	1405 2	2140500	SAL - Gross Salary and Wages	\$0.00	\$0.00	\$0.00	\$0.00	\$0.00	
14	1405 2	2140501	SAL - LESS Salaries & Wages Allocated	\$0.00	\$0.00	\$0.00	\$0.00	\$0.00	
14	1405 2	2140503	SAL - Workers Compensation Expense	\$6,000.00	\$0.00	\$6,000.00	\$500.00	\$0.00	-100.00%
14	1405 2	2140505	SAL - Salary Sacrifice	\$26,000.00	\$0.00	\$26,000.00	\$2,167.00	\$2,138.12	-1.33%
14	1405 2	2140506	SAL - Parental Leave Payment (Government)	\$10,000.00	\$0.00	\$10,000.00	\$833.00	\$0.00	-100.00%
Oper	ating Expend	diture Total		\$42,000.00	\$0.00	\$42,000.00	\$3,500.00	\$2,138.12	
14	1405 3	3140501	SAL - Reimbursement - Workers Compensation	-\$6,000.00	\$0.00	-\$6,000.00	-\$500.00	\$0.00	-100.00%
14	1405 3	3140502	SAL - Reimbursement - Parental Leave	-\$10,000.00	\$0.00	-\$10,000.00	-\$833.00	-\$5,501.41	560.43%
14	1405 3	3140503	SAL - Reimbursement - Salary Sacrifice	-\$26,000.00	\$0.00	-\$26,000.00	-\$2,167.00	-\$2,138.12	-1.33%
Oper	ating Income	e Total		-\$42,000.00	\$0.00	-\$42,000.00	-\$3,500.00	-\$7,639.53	
Salar	ies And Wag	es Total		\$0.00	\$0.00	\$0.00	\$0.00	-\$5,501.41	
14	1407 2	2140760	UNCLASS - Unclassified Expenditure						
14	1407 2	2140760 W0238	Land And Building Operating Ceaca	\$0.00	\$0.00	\$0.00	\$0.00	\$0.00	
14	1407 2	2140761	UNCLASS - Insurance Expenditure	\$0.00	\$0.00	\$0.00	\$0.00	\$0.00	
Oper	ating Expend			\$0.00	\$0.00	\$0.00	\$0.00	\$0.00	
14	1407 3	3140736	UNCLASS - Insurance Income	\$0.00	\$0.00	\$0.00	\$0.00	-\$5,990.58	
Oper	ating Income			\$0.00	\$0.00	\$0.00	\$0.00	-\$5,990.58	
14	1407 4	4140710	UNCLASS - Buildings (Capital)						
14	1407 4	4140710 W0242	Purchase Of Land	\$0.00	\$0.00	\$0.00	\$0.00	\$0.00	
•	al Expenditu			\$0.00	\$0.00	\$0.00	\$0.00	\$0.00	
	assified Total			\$0.00	\$0.00	\$0.00	\$0.00	-\$5,990.58	
		Services Total		-\$42,100.00	\$0.00	-\$42,100.00	\$10,489.00	-\$101,718.76	
Gran	d Total			\$7,072,330.00	\$0.00	\$6,516,330.00	\$1,158,101.00	\$166,948.72	

F	Prog Programme Description	SP	Sub-Programme Description	Тур	pe Type Description	COA Job	Description	Current Budget	YTD Actual	< 10%	11% to 20%	21% to 30%	31% to 40%	41% to 50%	51% to 60%	61% to 70%	71% to 80%	81% to 90%	91% to 100%	> 101%
0	3 General Purpose Funding	0303	Reserve Transfers	4	Capital Expenditure	4030381	INVEST - Transfer to Employee Entitlement Reserve	\$10,900.00	\$1,189.39	I	10.91%									
	3 General Purpose Funding	0303	Reserve Transfers	4	Capital Expenditure	4030383	INVEST - Transfer to Plant Replacement Reserve	\$15,740.00	\$1,716.21		10.90%									
	General Purpose Funding	0303	Reserve Transfers	4	Capital Expenditure	4030384	INVEST - Transfer to Building Reserve	\$30,480.00	\$3,324.71		10.91%									
	<ul><li>General Purpose Funding</li><li>General Purpose Funding</li></ul>	0303 0303	Reserve Transfers Reserve Transfers	4 4	Capital Expenditure Capital Expenditure	4030385 4030386	INVEST - Transfer to Land and Development Reserve INVEST - Transfer to ICT Reserve	\$46,280.00 \$7,600.00	\$5,049.16 \$828.52		10.91% 10.90%									
	3 General Purpose Funding	0303	Reserve Transfers	4	Capital Expenditure	4030387	INVEST - Transfer to Disaster Relief Fund Reserve	\$7,280.00	\$793.37		10.90%									
	3 General Purpose Funding	0303	Reserve Transfers	4	Capital Expenditure	4030389	INVEST - Transfer to Cummings Street Units Reserve	\$1,360.00	\$148.06		10.89%									
0	3 General Purpose Funding	0303	Reserve Transfers	4	Capital Expenditure	4030390	INVEST - Transfer to Waste Management Reserve	\$11,020.00	\$1,202.01		10.91%									
	3 General Purpose Funding	0303	Reserve Transfers	4	Capital Expenditure	4030391	INVEST - Transfer to Unspent Grants Reserve	\$10,840.00	\$1,182.51		10.91%									
	General Purpose Funding	0303	Reserve Transfers	4	Capital Expenditure	4030393	INVEST - Transfer to Recreation Facilities Reserve	\$26,800.00	\$2,923.00		10.91%									
	<ul><li>General Purpose Funding</li><li>General Purpose Funding</li></ul>	0303 0303	Reserve Transfers Reserve Transfers	4	Capital Expenditure Capital Expenditure	4030394 4030395	INVEST - Transfer to Apex Park Redevelopment Reserve INVEST - Transfer to Merredin-Narembeen Road	\$8,800.00 \$102,920.00	\$960.410 \$2,500.130	2.43%	10.91%									
	4 Governance	0401	Members of Council	4	Capital Expenditure	4040130	MEMBERS - Plant & Equipment (Capital)	\$0.00	\$0.00	2.4370										
	5 Law Order and Public Safety		ESL BFB - Plant & Equipment (Capital)	4	Capital Expenditure	4050390	OLOPS - Plant & Equipment Other (Capital)	\$100,000.00	\$0.00											
0	8 Education & Welfare	0804	Aged & Disabled - Senior Citizens Centres	4	Capital Expenditure	4080482	SENIORS - Loan Principal Repayments		\$32,055.32											
	8 Education & Welfare	0804	Aged & Disabled - Senior Citizens Centres	4	Capital Expenditure	4080482 LP215	Principal Loan 215	\$38,700.00	\$0.00											
	8 Education & Welfare	0804	Aged & Disabled - Senior Citizens Centres	4	Capital Expenditure	4080482 LP217	Principal Loan 217	\$65,300.00	\$0.00	0.00%										
	9 Housing 9 Housing	0902 0902	Other Housing Other Housing	4	Capital Expenditure Capital Expenditure	4090210 4090210 BC042	OTH HOUSE - Building (Capital)	\$25,000,00	\$0.00	0.00%										
	9 Housing 0 Community Amenities	1001	Sanitation - General	4	Capital Expenditure	4100130	House 44 Jackson Way - Building (Capital)  SAN - Plant & Equipment (Capital)	\$25,000.00	\$0.00											
	0 Community Amenities	1001	Sanitation - General	4	Capital Expenditure	4100130 LC022	Merredin Landfill - Solar System	\$40,000.00	\$0.00	0.00%										
	0 Community Amenities	1001	Sanitation - General	4	Capital Expenditure	4100110		, .,	,											
1	0 Community Amenities	1001	Sanitation - General	4	Capital Expenditure	4100110 LC041	Merredin Landfill - Tip Shop	\$9,200.00	\$0.00	0.00%										
1	0 Community Amenities	1001	Sanitation - General	4	Capital Expenditure	4100180	SAN - Infrastructure Other (Capital)	\$50,000.00		0.00%										
	0 Community Amenities	1005	Protection of the Environment	4	Capital Expenditure	4100310	SEW - Building (Capital)													
	0 Community Amenities	1001	Sanitation - General	4	Capital Expenditure	4100310 BC085	Mrclc - Building (Capital)	\$556,000.00	\$0.00	0.00%										
	0 Community Amenities 0 Community Amenities	1005 1005	Protection of the Environment Protection of the Environment	4	Capital Expenditure Capital Expenditure	4100590 4100590 EC001	ENVIRON - Infrastructure Other (Capital)  EV Charges	\$0.00	\$0.00											
	0 Community Amenities 1 Recreation & Culture	1101	Public Halls And Civic Centres	4	Capital Expenditure	4110110	HALLS - Building (Capital)	\$0.00	\$0.00											
	1 Recreation & Culture	1101	Public Halls And Civic Centres	4	Capital Expenditure	4110110 BC005	Old Administration Building - Building (Capital)	\$10,000.00	\$0.00	0.00%										
	1 Recreation & Culture	1101	Public Halls And Civic Centres	4	Capital Expenditure	4110110 BC006	Women's Rest Centre Building - Building (Capital)	\$7,000.00	\$0.00	0.00%										
1	1 Recreation & Culture	1101	Public Halls And Civic Centres	4	Capital Expenditure	4110110 BC015	Burracoppin Hall - Building (Capital)	\$8,000.00	\$0.00	0.00%										
	1 Recreation & Culture	1102	-	4	Capital Expenditure	4110290	SWIM AREAS - Infrastructure Other (Capital)													
	1 Recreation & Culture	1102	Swimming Areas And Beaches	4	Capital Expenditure	4110210	SWIM AREAS - Building (Capital)	¢45.000.00	ć0.00	0.000/										
	1 Recreation & Culture 1 Recreation & Culture	1102 1102	3	4	Capital Expenditure Capital Expenditure	4110290 BC020 4110230	Swimming Pool (Capital)  SWIM AREAS - Plant & Equipment (Capital)	\$45,000.00	\$0.00	0.00%										
	1 Recreation & Culture	1102	Other Recreation And Sport	4	Capital Expenditure	4110230	REC - Other Rec Facilities Building (Capital)													
	1 Recreation & Culture	1103	Other Recreation And Sport	4	Capital Expenditure	4110310 BC085	MRCLC - Building (Capital)	\$556,000.00	\$0.00	0.00%										
1	1 Recreation & Culture	1103	Other Recreation And Sport	4	Capital Expenditure	4110320	REC - Other Rec Facilities Plant & Equipment (Capital)	\$15,000.00	\$0.00	0.00%										
1	1 Recreation & Culture	1103	Other Recreation And Sport	4	Capital Expenditure	4110370	REC - Infrastructure Parks & Gardens (Capital)				-									
	1 Recreation & Culture	1103	Other Recreation And Sport	4	Capital Expenditure	4110370 PC001	Apex Park Revitalisation	\$0.00	\$113.04	2.242/										
	1 Recreation & Culture 1 Recreation & Culture	1103	Other Recreation And Sport	4	Capital Expenditure	4110370 PC001A	Apex Park Revitalisation - Lotterywest  Apex Park Revitalisation - Lrci P3	\$369,100.00	\$138.18	0.04%										
	1 Recreation & Culture 1 Recreation & Culture	1103 1103	Other Recreation And Sport Other Recreation And Sport	4	Capital Expenditure Capital Expenditure	4110370 PC001B 4110370 PC001C	Apex Park Revitalisation - Lrci P3  Apex Park Revitalisation - Lrci P4A	\$0.00 \$201,700.00	\$0.00 \$0.00	0.00%										
	1 Recreation & Culture	1103	Other Recreation And Sport Other Recreation And Sport	4	Capital Expenditure	4110370 PC001D	Apex Park Revitalisation - Som	\$86,600.00	\$0.00											
	1 Recreation & Culture	1103	Other Recreation And Sport	4	Capital Expenditure	4110370 PC001E	Apex Park Revitalisation - Lrci P1	\$0.00	\$0.00											
1	1 Recreation & Culture	1103	Other Recreation And Sport	4	Capital Expenditure	4110370 PC007	Cbd Redevelopment	\$0.00	\$0.00		_									
1	1 Recreation & Culture	1103	Other Recreation And Sport	4	Capital Expenditure	4110370 PC007A	Town Centre - Lrci P4B	\$248,100.00	\$0.00	0.00%										
	1 Recreation & Culture	1103	Other Recreation And Sport	4	Capital Expenditure	4110370 PC007B	Town Centre - Lrci P4B	\$580,300.00	\$0.00	0.00%										
	1 Recreation & Culture 1 Recreation & Culture	1103 1103	Other Recreation And Sport Other Recreation And Sport	4	Capital Expenditure Capital Expenditure	4110370 PC007C 4110370 PC017	Town Centre - Lrci P4B Burracoppin Townsite	\$611,000.00 \$0.00	\$3,360.00 \$0.00	<u> </u>										
	1 Recreation & Culture	1103	Other Recreation And Sport Other Recreation And Sport	4	Capital Expenditure	4110370 PC030	Independent Water Supply	\$0.00	\$0.00											
	1 Recreation & Culture	1103	Other Recreation And Sport	4	Capital Expenditure	4110370 PC036	Cbd Redevelopment - Visitor Centre Relocation	\$10,000.00	\$1,200.00		12.00%									
	1 Recreation & Culture	1103	Other Recreation And Sport	4	Capital Expenditure	4110370 PC037	Cbd - Municipal Contribution	\$0.00	\$0.00											
	1 Recreation & Culture	1103	Other Recreation And Sport	4	Capital Expenditure	4110370 PC041	Water Tower Refurbishments	\$566,500.00	\$0.00	0.00%										
	1 Recreation & Culture	1103	Other Recreation And Sport	4	Capital Expenditure	4110370 PC042	Playground Shades	\$0.00	\$0.00											
	1 Recreation & Culture 1 Recreation & Culture	1103 1103	Other Recreation And Sport Other Recreation And Sport	4 4	Capital Expenditure Capital Expenditure	4110370 PC043 4110380	Replace Softfall - MRCLC Playground REC - Loan Principal Repayments	\$0.00 \$121,000.00	\$0.00 \$59,817.02					49.44%						
	1 Recreation & Culture	1105	Libraries	4	Capital Expenditure	4110510	LIBRARY - Library Building (Capital)	Ψ121,000.00	Ç55,017.0Z				ļ	15.7470						
	1 Recreation & Culture	1105	Libraries	4	Capital Expenditure	4110510 BC004	North Merredin Library - Building (Capital)	\$41,000.00	\$0.00	0.00%										
	1 Recreation & Culture	1105	Libraries	4	Capital Expenditure	4110530	LIBRARY - Plant & Equipment (Capital)	\$0.00	\$0.00		-									
	1 Recreation & Culture	1106	Heritage	4	Capital Expenditure	4110610	HERITAGE - Building (Capital)													
	1 Recreation & Culture	1106	Heritage Other Culture	4	Capital Expenditure	4110610 HC041	Railway Museum - Precinct	\$22,500.00	\$0.00	0.00%										
	1 Recreation & Culture 1 Recreation & Culture	1107 1107	Other Culture Other Culture	4 1	Capital Expenditure Capital Expenditure	4110710 4110710 BC002	OTH CUL - Building (Capital) Cummin Theatre - Building (Capital)	\$78,500.00	\$0.00	0.00%	ı									
	Recreation & Culture  Recreation & Culture	1107	Other Culture Other Culture	4	Capital Expenditure  Capital Expenditure	4110710 BC002 4110730	OTHER CUL - Plant & Equipment (Capital)	\$78,500.00	\$0.00		ı									
	2 Transport	1201	Construction - Streets, Roads, Bridges & Depo	ot 4	Capital Expenditure	4120110	ROADC - Building (Capital)	\$7,000.00	\$0.00											
	2 Transport	1201	Construction - Streets, Roads, Bridges & Depo		Capital Expenditure	4120140	ROADC - Roads Built Up Area - Council Funded				•									
1	2 Transport	1201	Construction - Streets, Roads, Bridges & Depo	ot 4	Capital Expenditure	4120141	ROADC - Roads Outside BUA - Sealed - Council Funded													
	2 Transport	1201	Construction - Streets, Roads, Bridges & Depo		Capital Expenditure	4120141 RC239	Merredin-Narembeen Road (Capital)	\$0.00	\$0.00											
1	2 Transport	1201	Construction - Streets, Roads, Bridges & Depo	ot 4	Capital Expenditure	4120141 RC239A	Merredin-Narambeen Road (Capital) 7.94 - 8.702	\$223,200.00	\$0.00											
1	2 Transport	1201	Construction - Streets, Roads, Bridges & Depo	ot 4	Capital Expenditure	4120141 RC239B	Merredin-Narambeen Road (Capital) 7.94 - 8.702	\$294,300.00	\$0.00	0.00%										
1	2 Transport	1201	Construction - Streets, Roads, Bridges & Depo	ot 4	Capital Expenditure	4120141 RC239C	Merredin-Narambeen Road (Capital) 9.18 - 9.18	\$12,600.00	\$0.00	0.00%										
1	2 Transport	1201	Construction - Streets, Roads, Bridges & Depo	ot 4	Capital Expenditure	4120141 RC239D	Merredin-Narambeen Road (Capital) 11.90 - 15.35	\$335,500.00	\$0.00	0.00%										
1	2 Transport	1201	Construction - Streets, Roads, Bridges & Depo	ot 4	Capital Expenditure	4120141 RC239E	Merredin-Narambeen Road (Capital) 15.35 - 16.82	\$0.00	\$0.00											
1	2 Transport	1201	Construction - Streets, Roads, Bridges & Depo	ot 4	Capital Expenditure	4120141 RC239F	Merredin-Narambeen Road (Capital) 16.81 - 18.41	\$63,500.00	\$0.00	0.00%										
1	2 Transport	1201	Construction - Streets, Roads, Bridges & Depo	ot 4	Capital Expenditure	4120141 RC239G	Merredin-Narambeen Road (Capital) 18.41 - 18.70	\$0.00	\$0.00											
1	2 Transport	1201	Construction - Streets, Roads, Bridges & Depo	ot 4	Capital Expenditure	4120141 RC239H	Merredin-Narambeen Road (Capital) 18.41 - 18.70	\$334,100.00	\$0.00	0.00%										
1	2 Transport	1201	Construction - Streets, Roads, Bridges & Depo	ot 4	Capital Expenditure	4120141 RC239I	Merredin-Narambeen Road (Capital) 19.54 - 19.80	\$22,200.00	\$0.00	0.00%										

Prog Programme Description	SP	Sub-Programme Description Ty	pe Type Description	COA Job	Description	Current Budget	YTD Actual	< 10%	11% to 20%	21% to 30%	31% to 40%	41% to 50%	51% to 60%	61% to 70%	71% to 80%	81% to 90%	91% to 100%	> 101%
12 Transport	1201	Construction - Streets, Roads, Bridges & Depot 4	Capital Expenditure	4120141 RC239J	Merredin-Narambeen Road (Capital) 19.54 - 19.80	\$315,300.00	\$0.00	0.00%										
<ul><li>12 Transport</li><li>12 Transport</li></ul>	1201 1201	Construction - Streets, Roads, Bridges & Depot 4 Construction - Streets, Roads, Bridges & Depot 4	Capital Expenditure Capital Expenditure	4120142 4120142 RC090	ROADC - Roads Outside BUA - Gravel - Council Funded Goldfields Road (Capital)	\$40,000.00	\$0.00	0.00%										
12 Transport	1201	Construction - Streets, Roads, Bridges & Depot 4	Capital Expenditure	4120143	ROADC - Roads Outside BUA - Formed - Council Funded	, ,,,,,,,,,,,,,,,,,,,,,,,,,,,,,,,,,,,,,												
<ul><li>12 Transport</li><li>12 Transport</li></ul>	1201 1201	Construction - Streets, Roads, Bridges & Depot 4 Construction - Streets, Roads, Bridges & Depot 4	Capital Expenditure Capital Expenditure	4120143 RC019 4120144	Goomarin-Nukarni Road (Capital)  ROADC - Roads Built Up Area - Roads to Recovery	\$100,000.00	\$0.00	0.00%										
12 Transport	1201	Construction - Streets, Roads, Bridges & Depot 4  Construction - Streets, Roads, Bridges & Depot 4	Capital Expenditure	4120144 R2R000	To Be Allocated	\$0.00	\$0.00											
12 Transport	1201	Construction - Streets, Roads, Bridges & Depot 4	Capital Expenditure	4120144 R2R147	Pollock Avenue (R2R)	\$90,000.00	\$0.00	0.00%										
12 Transport	1201 1201	Construction - Streets, Roads, Bridges & Depot 4	Capital Expenditure	4120144 R2R153 4120144 R2R164	Throssell Road (R2R) Jubilee Street (R2R)	\$40,000.00 \$12,000.00	\$0.00 \$0.00	0.00%										
12 Transport 12 Transport	1201	Construction - Streets, Roads, Bridges & Depot 4 Construction - Streets, Roads, Bridges & Depot 4	Capital Expenditure Capital Expenditure	4120144 R2R180	Aspland Street (R2R)	\$16,000.00	\$0.00	0.00%										
12 Transport	1201	Construction - Streets, Roads, Bridges & Depot 4	Capital Expenditure	4120144 R2R212	Yorrell Way (R2R)	\$55,000.00	\$0.00	0.00%										
12 Transport	1201	Construction - Streets, Roads, Bridges & Depot 4	Capital Expenditure	4120145	ROADC - Roads Outside BUA - Sealed - Roads to Recovery	¢70,000,00	¢0.00	0.00%										
<ul><li>12 Transport</li><li>12 Transport</li></ul>	1201 1201	Construction - Streets, Roads, Bridges & Depot 4 Construction - Streets, Roads, Bridges & Depot 4	Capital Expenditure Capital Expenditure	4120145 R2R002 4120145 R2R004	R2R Hines Hill Road Brissenden Road (R2R)	\$70,000.00 \$500,000.00	\$0.00 \$0.00	0.00% 0.00%										
12 Transport	1201	Construction - Streets, Roads, Bridges & Depot 4	Capital Expenditure	4120146	ROADC - Roads Outside BUA - Gravel - Roads to Recovery	,,,,,,,,,,,,,,,,,,,,,,,,,,,,,,,,,,,,,,,	75.55											
12 Transport	1201	Construction - Streets, Roads, Bridges & Depot 4	Capital Expenditure	4120146 R2R007	Korbrelkulling Road (R2R)	\$210,000.00	\$0.00	0.00%										
<ul><li>12 Transport</li><li>12 Transport</li></ul>	1201 1201	Construction - Streets, Roads, Bridges & Depot 4 Construction - Streets, Roads, Bridges & Depot 4	Capital Expenditure Capital Expenditure	4120149 4120149 HVS072	ROADC - Roads Outside BUA - Sealed - Regional Road Group Crooks Road (HVSPP)	\$2,703,600.00	\$0.00											
12 Transport	1201	Construction - Streets, Roads, Bridges & Depot 4	Capital Expenditure	4120149 RRG001	RRG Chandler-Merredin - Resurfacing	\$216,900.00	\$0.00											
12 Transport	1201	Construction - Streets, Roads, Bridges & Depot 4	Capital Expenditure	4120149 RRG003	Bullshead Road (RRG)	\$0.00	\$0.00											
12 Transport	1201	Construction - Streets, Roads, Bridges & Depot 4	Capital Expenditure	4120149 RRG072	Crooks Road (RRG)	\$585,600.00	\$0.00	0.00%										
12 Transport 12 Transport	1201 1201	Construction - Streets, Roads, Bridges & Depot 4 Construction - Streets, Roads, Bridges & Depot 4	Capital Expenditure Capital Expenditure	4120150 RRG090 4120149 RRG239	Goldfields Road (RRG) Merredin-Narembeen Road (Capital)	\$130,000.00 \$0.00	\$0.00 \$0.00	0.00%										
12 Transport	1201	Construction - Streets, Roads, Bridges & Depot 4	Capital Expenditure	4120150	ROADC - Roads Outside BUA - Gravel - Regional Road Group	75.55	75.55											
12 Transport	1201	Construction - Streets, Roads, Bridges & Depot 4	Capital Expenditure	4120150 RRG015	Burracoppin South Road (RRG)	\$0.00	\$0.00											
<ul><li>12 Transport</li><li>12 Transport</li></ul>	1201 1201	Construction - Streets, Roads, Bridges & Depot 4 Construction - Streets, Roads, Bridges & Depot 4	Capital Expenditure Capital Expenditure	4120165 4120165 DC000	ROADC - Drainage Built Up Area (Capital) Drainage - Capital	\$0.00	\$0.00											
12 Transport	1201	Construction - Streets, Roads, Bridges & Depot 4	Capital Expenditure	4120168	ROADC - Kerbing (Capital)	Ç0.00	\$0.00											
12 Transport	1201	Construction - Streets, Roads, Bridges & Depot 4	Capital Expenditure	4120168 KC000	Kerbing Construction (Budgeting Only)	\$0.00	\$0.00											
12 Transport	1201	Construction - Streets, Roads, Bridges & Depot 4	Capital Expenditure	4120168 KC147	Pollock Avenue - Kerbing Capital Thorssell Road - Kerbing Capital	\$35,000.00	\$0.00											
<ul><li>12 Transport</li><li>12 Transport</li></ul>	1201 1201	Construction - Streets, Roads, Bridges & Depot 4 Construction - Streets, Roads, Bridges & Depot 4	Capital Expenditure Capital Expenditure	4120168 KC153 4120168 KC164	Jubilee Street - Kerbing Capital	\$35,000.00 \$35,000.00	\$0.00 \$0.00											
12 Transport	1201	Construction - Streets, Roads, Bridges & Depot 4	Capital Expenditure	4120170	ROADC - Footpaths and Cycleways (Capital)	,,	,											
12 Transport	1201	Construction - Streets, Roads, Bridges & Depot 4	Capital Expenditure	4120170 FC000	Footpath Construction General (Budgeting Only)													
<ul><li>12 Transport</li><li>12 Transport</li></ul>	1201 1201	Construction - Streets, Roads, Bridges & Depot 4 Construction - Streets, Roads, Bridges & Depot 4	Capital Expenditure Capital Expenditure	4120170 FC154 4120170 FC159	Mary Street - Footpath Capital Allbeury Street - Footpath Capital	\$35,000.00 \$22,000.00	\$0.00 \$0.00	0.00%										
12 Transport	1201	Construction - Streets, Roads, Bridges & Depot 4	Capital Expenditure	4120170 FC223	Cummings Crescent - Footpath Capital	\$35,000.00	\$0.00	0.00%										
12 Transport	1201	Construction - Streets, Roads, Bridges & Depot 4	Capital Expenditure	4120170 PC000	Pram Crossings - Footpath	\$24,000.00	\$0.00	0.00%										
<ul><li>12 Transport</li><li>12 Transport</li></ul>	1201 1201	Construction - Streets, Roads, Bridges & Depot 4 Construction - Streets, Roads, Bridges & Depot 4	Capital Expenditure Capital Expenditure	4120190 4120190 DP135	ROADC - Infrastructure Other (Capital)  Dump Point - Western Barrack Street	\$30,000.00	\$0.00	0.00%										
12 Transport	1201	Construction - Streets, Roads, Bridges & Depot 4  Construction - Streets, Roads, Bridges & Depot 4	Capital Expenditure	4120190 PP172	Footpath Construction General (Budgeting Only)	\$15,000.00	\$0.00	0.00%										
12 Transport	1203	Road Plant Purchases 4	Capital Expenditure	4120330	PLANT - Plant & Equipment (Capital)	\$596,000.00	\$0.00	0.00%										
12 Transport	1207	Water Transport Facilities 4	Capital Expenditure	4120790	WATER - Infrastructure Other (Capital)	¢20.650.00	ĆF 400 00		17.620/									
<ul><li>12 Transport</li><li>12 Transport</li></ul>	1207 1207	Water Transport Facilities 4 Water Transport Facilities 4	Capital Expenditure Capital Expenditure	4120790 WC002 4120790 WC003	Watersmart Farms - Desalination Project Merredin Recycled Water Nework Upgrade (Capital)	\$30,650.00 \$106,000.00	\$5,400.00 \$1,235.00		17.62%									
13 Economic Services	1308	Other Economic Services 4	Capital Expenditure	4130890	OTH ECON - Infrastructure Other (Capital)	\$0.00	\$0.00											
14 Other Property & Services	1407	Unclassified 4	Capital Expenditure	4140710	UNCLASS - Buildings (Capital)													
<ul><li>14 Other Property &amp; Services</li><li>14 Other Property &amp; Services</li></ul>	1407 1407	Unclassified 4 Unclassified 4	Capital Expenditure Capital Expenditure	4140210 4140231	ADMIN - Building (Capital)  ADMIN - Furniture & Equipment (Capital)	\$86,000.00 \$25,000.00	\$0.00 \$0.00	0.00% 0.00%										
14 Other Property & Services	1407	Unclassified 4	Capital Expenditure	4140710 W0242	Purchase Of Land	\$0.00	\$0.00	0.0070										
						\$12,227,970.00	\$125,136.04											
					Summary	<b>VIL,LL7,570.00</b>	<b>V123,130.0</b> 4											
				420	Loan Liability (Current)	\$225,000.00	\$91,872.34											
				509	Land	\$0.00	\$0.00											
				512 514 520	Buildings Furniture & Equipment	\$1,451,200.00 \$25,000.00	\$0.00											
				530	Plant & Equipment	\$751,000.00	\$0.00											
				540	Infrastructure Roads	\$6,474,800.00	\$0.00											
				550 560	Infrastructure Drainage Infrastructure Footpaths	\$0.00 \$116,000.00	\$0.00 \$0.00											
				570	Infrastructure Parks & Ovals	\$2,673,300.00	\$4,811.22											
				590	Infrastructure Other	\$231,650.00	\$6,635.00											
				701	Cashed Back Reserves	\$280,020.00	\$21,817.48											
						\$12,227,970.00	\$125,136.04											

## Shire of Merredin Monthly Investment Report

For the period ending:

31st July 2024

Compliance

8,566,394

Subtotal

**Total Funds Invested** 

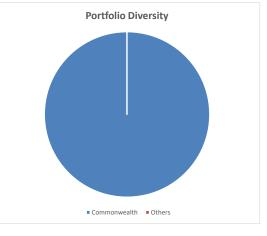
The  $\dot{\text{Investments}}$  outlined below have been undertaken in accordance with the Council adopted Policy

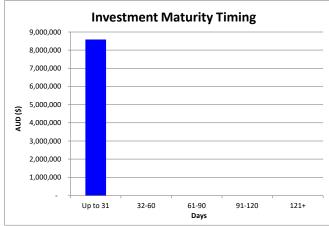
								Amou	nt Invested (D	ays)				Intere	est on Investr	ments
Deposit Ref	Deposit Date	Institution	Term (Days)	Maturity Date	Invested Interest rates	Expected Interest	Up to 31	32-60	61-90	91-120	121+	Total		Annual Budget	Year to Date Budget	Year to Date Actual
General Munic Comm On Call	i <b>pal</b> 31/07/2024	Commonwealth	0	At Call	0.25%	-	1,466,017					1,466,017	·			
					Subtotal		1,466,017	-	-	-	-	1,466,017	,	80,000	6,667	13,864
Cash Backed R Reserves	Reserves 31/07/2024	Commonwealth		At Call	3.75%	-	7,100,377					7,100,377				
					Subtotal	<u> </u>	7,100,377	-	-	-	-	7,100,377		200,020	16,668	21,817

Deposit Ref	Deposit Date	Term (Days)	Invested Interest rates	Maturity Date	Amount Invested	Percentage of Portfolio
Comm On Call	31/07/2024	0	0.25%	At Call	1,466,017	
Reserves	31/07/2024	0	3.75%	At Call	7,100,377	
			Subtotal	•	8,566,394	100.00%

Other	s
-------	---

Others	Subtotal	- 0.00%
	Subtotal	- 0.00%
	Total Funds Invested	8,566,394 100.00%





280,020

23,335

35,681

8,566,394

## 11. Motions of which Previous Notice has been given

Nil

12. Questions by Members of which Due Notice has been given

Nil

## 13. Matters Behind Closed Doors

Nil

## 14. Closure

There being no further business, the President thanked those in attendance and declared the meeting closed at 5:20pm.

This page has intentionally been left blank